

BMJ Open is committed to open peer review. As part of this commitment we make the peer review history of every article we publish publicly available.

When an article is published we post the peer reviewers' comments and the authors' responses online. We also post the versions of the paper that were used during peer review. These are the versions that the peer review comments apply to.

The versions of the paper that follow are the versions that were submitted during the peer review process. They are not the versions of record or the final published versions. They should not be cited or distributed as the published version of this manuscript.

BMJ Open is an open access journal and the full, final, typeset and author-corrected version of record of the manuscript is available on our site with no access controls, subscription charges or pay-per-view fees (http://bmjopen.bmj.com).

If you have any questions on BMJ Open's open peer review process please email info.bmjopen@bmj.com

BMJ Open

Designing Mental Health Interventions for the Perioperative Period: Protocol for a Feasibility Trial

Journal:	BMJ Open
Manuscript ID	bmjopen-2022-062398
Article Type:	Protocol
Date Submitted by the Author:	28-Feb-2022
Complete List of Authors:	Abraham, Joanna; Washington University in St Louis School of Medicine, Department of Anesthesiology Holzer, Katherine; Washington University in St Louis School of Medicine, Department of Anesthesiology Lenard, Emily; Washington University in St Louis School of Medicine, Department of Psychiatry Freedland, Kenneth E; Washington University in St Louis, Department of Psychiatry Tellor Pennington, Bethany; Washington University in St Louis School of Medicine, Department of Anesthesiology Wolfe, Rachel; Barnes-Jewish Hospital, Department of Pharmacy Cordner, Theresa; Washington University in St Louis School of Medicine, Department of Anesthesiology Baumann, Ana; Washington University in St Louis School of Medicine, Department of Surgery Politi, Mary; Washington University in St Louis School of Medicine, Department of Surgery Avidan, Michael; Washington University in St Louis School of Medicine, Anesthesiology Lenze, Eric; Washington University in St Louis School of Medicine
Keywords:	MENTAL HEALTH, GERIATRIC MEDICINE, SURGERY
	·

SCHOLARONE™ Manuscripts

Designing Mental Health Interventions for the Perioperative Period: Protocol for a Feasibility Trial

^{1,2}Joanna Abraham*, ¹Katherine J. Holzer*, ³Emily M. Lenard, ³Kenneth E. Freedland, ¹Bethany R. Tellor Pennington, ⁴Rachel C. Wolfe, ¹Theresa A. Cordner, ⁵Ana A. Baumann, ⁵Mary C. Politi, ¹Michael S. Avidan, ³Eric J. Lenze

¹Department of Anesthesiology, Washington University School of Medicine, St. Louis, Missouri, USA

²Institute for Informatics, Washington University School of Medicine, St. Louis, Missouri, USA

³Department of Psychiatry, Washington University School of Medicine, St. Louis, Missouri, USA

⁴Department of Pharmacy, Barnes-Jewish Hospital, St. Louis, Missouri, USA

⁵Department of Surgery, Washington University School of Medicine, St. Louis, Missouri, USA

*Equal authorship

Corresponding Author

Joanna Abraham, PhD
Washington University School of Medicine
660 South Euclid, Campus Box 8054
St. Louis, M0 63110
joannaa@wustl.edu
314-362-5129

Keywords: Mental Health, Older Patients, Surgeries, Behavioral Activation, Medication Optimization,

Implementation

Total Words: 3780/4000

Figures: 3

Tables: 3

Journal: BMJ Open

ABSTRACT (229/300 words)

Introduction: The perioperative period is high-risk for older adults. Depression and anxiety are common perioperative problems, frequently co-existing with cognitive impairment. Older patients with these conditions are more likely than younger patients to experience postoperative delirium, long hospital stays, poor quality of life, and rehospitalization. These experiences can, in turn, exacerbate anxiety and depressive symptoms. Despite these risks, little is known about how to treat perioperative anxiety and depression among older adults.

Methods and analysis: We designed a demonstration study of a perioperative mental health intervention bundle comprised of behavioral activation and medication optimization within three older surgical patient populations (i.e., orthopedic, oncologic, and cardiac) to improve perioperative mental health, specifically depression and anxiety. The overarching goals of this study are two-fold: first, to adapt and refine the intervention bundle to meet the needs of older surgical patients; and second, to test the feasibility of study procedures and intervention bundle implementation. Quantitative data on clinical outcomes such as depression, anxiety, quality of life, delirium, falls, length of stay, hospitalization, and pain will be collected and tabulated for descriptive purposes. A hybrid inductive-deductive thematic approach will be employed to analyze qualitative feedback from key stakeholders.

Ethics and dissemination: The study received approval from the Washington University Institutional Review Board. Results of this study will be presented in peer-reviewed journals, at professional conferences, and to our perioperative mental health advisory board.

Strengths and limitations:

- This perioperative mental health intervention bundle comprised of behavioral activation and
 medication optimization will be the first of its kind focused on improving cognitive and mental
 health of older patients who undergo surgery and manage their symptoms of depression and
 anxiety along the perioperative continuum.
- This study will iteratively adapt, and test the feasibility of implementing a patient-centered
 perioperative mental health intervention bundle with psychological and pharmacological
 optimization components.
- Our approach will provide feasibility data on whether we can (i) enroll patients, (ii) collect and refine data collection methods, (iii) implement the intervention bundle within the perioperative

context, (iv) tailor the intervention bundle for the three surgical cohorts, and (v) determine whether a future randomized effectiveness-implementation trial of the intervention bundle in the perioperative setting is feasible.

INTRODUCTION

Americans undergo an average of nine surgeries in their lifetime.¹ Over 51 million surgeries are performed in the United States each year, and approximately half of all surgical patients are older than 65.² The perioperative period - encompassing preoperative (before surgery), intraoperative (during surgery), and postoperative (after surgery) phases - is high-risk for older patients. Older patients are at increased risk for postoperative morbidity and mortality compared to younger adults.³⁻¹⁰

There have been efforts to reduce perioperative risks in older adults by optimizing physical health prior to surgery (prehabilitation), implementing protocolized pathways during the surgical hospitalization, and promoting postoperative rehabilitation (e.g., enhanced recovery). However, no corresponding perioperative interventions have been developed to address cognitive and mental health and well-being. We lack effective interventions tailored for older surgical patients, in spite of the high prevalence of depression and anxiety in this population, ¹¹ frequent co-occurring cognitive impairment, and detrimental impact on surgical recovery. ¹² Furthermore, anxiety and depression in older surgical patients increases the risk of postoperative complications, including short-term functional dependence and falls, ¹³ postoperative delirium, ¹⁴ opioid misuse, ^{15,16} decreased quality-of-life, ¹⁷ readmission, and mortality. ^{8,18}

We conducted a needs assessment study with older adults diagnosed with anxiety and depression who had undergone surgery and also interviewed clinicians who treat these patients. ¹² Older surgical adults had varying care experiences, depending on their symptoms in the perioperative setting. Fear and uncertainty leading into the surgery, and poor management of their depression and anxiety medications post-operatively were of key concern. Clinicians treating this population observed that patients have a fear of surgery, experience acute pain, can suffer from postoperative neurocognitive disorders, and would benefit from more information about what to expect regarding surgery and recovery. Clinicians worried that central nervous system (CNS)-active medications could worsen outcomes, yet many patients reported taking these medications. Clinicians reported concerns that stopping these medications could lead to withdrawal symptoms, but maintaining them could worsen cognitive and mental health

impairment. Additionally, many were taking a sub-therapeutic dose of medications for mental health, suggesting a need to optimize their dosage.

Stakeholders emphasized the need for a perioperative intervention bundle to address these issues and argued for a bundle encompassing psychological components that are behavioral, simple, interactive, and engaging, and pharmacotherapy components that can minimize the risk of psychiatric medication withdrawal symptoms and improper dosages during perioperative care. They also recommended that the mental health intervention bundle should start preoperatively to assist with preparation for surgery and continue postoperatively to enhance recovery after surgery.¹²

Researchers have examined the use of counseling, cognitive behavior therapy, and other psychological treatments (e.g., relaxation, mindfulness, supportive therapy) to promote the mental wellbeing of younger surgical patients. ¹⁹⁻²¹ For example, Li and colleagues²⁰ found that a psychological intervention provided to patients with cancer throughout the perioperative period was associated with decreased depressive symptoms and anxiety postoperatively. Similarly, research with patients undergoing orthopedic surgery suggests that perioperative psychological education and counseling improved both psychological function, ^{21,22} as well as physical function. ²¹ In addition, studies suggest that a combination of pharmacological and psychotherapy is more effective at treating anxiety and depression in older adults than monotherapy, ²³⁻²⁸ and may be considered more acceptable to older adults, ²⁵ suggesting the need for an intervention bundle that combines psychotherapeutic and pharmacological elements. Older adults often take many medications, and in the perioperative period, there is heightened risk of adverse drug reactions and drug-drug interactions. ²⁹ Perioperative medication optimization should focus on reduction or elimination of potentially inappropriate medications (such as benzodiazepines), in conjunction with appropriate antidepressant dosing and continuation throughout hospital transitions of care.

Our team has previously demonstrated the effectiveness of cognitive behavioral therapy (CBT) and behavioral activation for depression in medically ill populations, ³⁰⁻³⁵ and for anxious older adults with comorbid depression; ²⁸ and also of medication optimization for older adults ³⁶ in the perioperative setting. ³⁷ Informed by our prior work (*see* Table 1 for features, clinical evidence, and rationale), we propose to adapt a perioperative mental health intervention bundle (*hereafter referred to as the*

intervention bundle) encompassing two integrated components - behavioral activation (psychotherapy), and medication optimization (pharmacotherapy) for older surgical patients with anxiety and depression.

Table 1. Details on adapted perioperative mental health bundle components.

Intervention Bundle	Behavioral Activation	Medication Optimization	
Target	Patients	Clinicians and Patients	
Interventionist	Perioperative Wellness Partner	Perioperative Wellness Partner follow an algorithm for medication optimization	
Description	A behavioral intervention helping depressed and anxious patients by engaging them in reinforcing activities or activities that are meaningful and guided by their personal values. ³⁸	A pharmacologic intervention to adjust suboptimal doses of antidepressants, ensure continuation of antidepressants during transitions of care, and deprescribe medications that are harmful to older adults. ^{39,40}	
Features	Flexible component of CBT and standalone treatment in which the therapist helps a patient generate a list of pleasant, reinforcing activities, and co-creates action plans. Patient-centered treatment, in which the patient chooses the modality (i.e. which activities to engage in).	Medication optimization consists of a simple set of principles: identify the patient's likely need for a medication adjustment, advise their provider to make the adjustment, and assess response ^{29,41,42} Additionally, it involves a review of current medications (including OTC) for those that are eligible for deprescribing, including strong centrally-acting anticholinergic and antihistaminergic drugs and benzodiazepines.	
Rationale for including	Comparative efficacy and non- inferiority trials have shown that behavioral activation is about as effective as comprehensive CBT and it can be delivered by less highly-trained staff. Trials in medically ill patients have emphasized behavioral activation because it complements medically indicated physical activation and exercise goals, and it is feasible and acceptable 43	Medication optimization is a cardinal rule in treatment guidelines for depression. 44 Antidepressants are often prescribed at subtherapeutic doses and then not adjusted for response. 45 Suboptimal dosing is a main reason for these drugs' low effectiveness in the real world 46 Strong centrally-acting anticholinergic and antihistaminergic drugs and benzodiazepines are "low-hanging fruit" for deprescribing as their harms outweigh benefits. 47 They are harmful perioperatively, increasing falls and delirium 48-51	
Core active components	 Personalized Rationale Identification Values and Goals Assessment Activity Scheduling Activity Monitoring 	 Medication list reviewed by Wellness Partner on 1st visit prior to surgery Determine the indication, duration of use, dose, and frequency of each medication Evaluate each medication's eligibility for optimization or deprescription Discuss with medication optimization team 	

		 Get buy-in to contact initial prescriber Communicate recommendations to the patient Weekly review of any new medications Ensure that medication changes are reconciled during transitions of care and that the agreed-upon changes are implemented
Modifiable components	 Selected BA activities: depending on patient needs and preferences Timing: Pre- and post- operative phases Format: 1:1 session in- person/telephone/online Duration: 20-30 minutes Frequency: 1-4 (pre); 2-12 (post) Setting: Home (telephone/online) and hospital 	 Timing: Pre- and Post-operative phases (start as early as possible because medication changes have to be slow and deliberate). While inhospital, the Wellness Partner coordinates with the hospital team to ensure that medication changes that were introduced preoperatively are maintained in-house and that no new inappropriate medications are initiated Format: 1:1 session inperson/telephone/online; then contact with the clinicians Duration: 5 min Frequency: 1-4 (pre); 2-12 (post) Setting: Home (telephone/online) and hospital

Designing the Intervention Bundle: Adaptation Process

In preparation for this study, we organized an internal advisory board (IAB), comprised of patients, caregivers, clinicians and researchers, to propose initial adaptations to the intervention bundle, informed by a collaborative planning approach. This method integrates community-based participatory research with intervention mapping to guide intervention planning, implementation and evaluation. 52,53 Intervention mapping is a step-by-step process that uses activities (e.g., group discussions) and tools (e.g., logic models) to develop a road map to inform the adaptation and implementation of interventions, and has been used in a range of interventions and health issues. 54 Together with the feedback from our advisory board, we proposed that the intervention bundle be initiated prior to surgery and continued after surgery to cover two phases (see Figure 1): preoperative – focusing on *improving patient preparedness* for surgery, and postoperative – focusing on *enhancing recovery* (see section on proposed intervention bundle; Appendices A and B for the detailed SOPs).

Interventionists

The interventionists are referred to as Perioperative Wellness Partners. They are Masters-level clinicians trained in Behavioral Activation using the material developed by Puspitasari and colleagues⁵⁵. They will deliver the intervention bundle with oversight from study team members with knowledge in both medications and systems of care for perioperative management, including pharmacists, a psychologist, a geriatric psychiatrist, and a licensed clinical social worker. Through their delivery of the intervention, they help to support the patients' health and well-being throughout the perioperative period, focusing on mental health and preparedness in the preoperative stage and mental health and maintenance in the postoperative stage to enhance the patient's surgical recovery.

Initial Adaptations to Intervention Bundle

Behavioral Activation

Figure 2 presents a model of behavioral activation for surgery. Behavioral activation as the core intervention allows for uniformity across participants from each cohort, yet enough flexibility for the actual components of behavioral activation to be individually adapted based on patient preferences. In addition to the core intervention of behavioral activation (Table 1), study participants in collaboration with their Perioperative Wellness Partner will be able to adapt the intervention by choosing activities, per their preference, with demonstrated benefit in improving depression and anxiety symptoms in older surgical patients. ^{56,57}

Medication Optimization

Patient medications are reviewed by the Perioperative Wellness Partner, and based on the decision algorithm (see Appendix A for the MO SOP), the medications are *optimized* by our team of interventionists including a psychiatrist, psychologist, and pharmacists.

In this paper, we present a protocol for a prospective study to further adapt, and test the feasibility of implementing an intervention bundle to reduce anxiety and depressive symptoms in older surgical patients undergoing cardiac, oncologic and orthopedic surgeries at a large academic medical center. Towards this end, we will use frameworks from implementation science to capture the nuances and complexities unique to each patient population/setting that will inform our adaptation and implementation of the mental health intervention bundle. The Consolidated Framework for

Implementation Research (CFIR)⁵⁸ is a well-operationalized, multi-level determination framework derived from theory that will help us identify the determinants (i.e., barriers and facilitators) that affect the implementation process across the three settings and populations. The framework has 39 constructs across five domains: intervention characteristics, inner setting, outer setting, characteristics of individuals, and implementation process, which help elucidate the context and factors that affect implementation and intervention bundle evaluation. The Framework for Reporting Adaptations and Modifications-Expanded (FRAME)⁵⁹ will allow us to systematically track all adaptations to the flexible components of the intervention bundle to ensure the feasibility, fit and relevance in older surgical patients, without compromising its core components.

Study Objectives

The study objectives are summarized below:

- Iteratively test and adapt the intervention bundle to make it patient-centered, in response to the needs/demands of older surgical patients with clinically significant symptoms of depression and/or anxiety.
- 2. Examine the feasibility of implementing a patient-centered intervention bundle for older surgical patients with clinically significant symptoms of depression and/or anxiety.
- 3. Identify multiple stakeholder perspectives and experiences with the intervention bundle with specific emphasis on its implementation barriers, enablers, and implementation strategies to ensure its reach, uptake and sustainability in perioperative settings.
- 4. Demonstrate the fidelity, acceptability and appropriateness of the intervention bundle delivery for older surgical patients with clinically significant symptoms of depression and/or anxiety
- 5. Assess the feasibility of study procedures including patient recruitment, screening, outcome assessments and intervention materials for older patients.

In this feasibility study, the intervention bundle components and their implementation plan will be iteratively adapted to meet the needs of older surgical patients along the preoperative and postoperative phases. Following this study, we will pilot test the adapted intervention bundle in a randomized controlled trial.

METHODS

Study participants and recruitment procedure

The study will focus on older surgical patients receiving treatment within an adult teaching hospital, serving a catchment area including both urban and rural patients in a Midwest state in the US.

Participants are older adults undergoing cardiac, orthopedic or oncology surgical cohorts; additional stakeholders are their caregivers and clinicians, including physicians, nurses, advanced practice nurses, physician assistants, pharmacists, and social workers. Table 2 provides information about the expected enrollment numbers, inclusion criteria, and exclusion criteria for three types of participants.

Table 2. Enrollment, inclusion criteria, and exclusion criteria by type of participant.
*Patients must meet all eligibility criteria to participate. **Patients may meet any one or more of the

exclusion criteria to become ineligible to participate.

Participant	Expected Enrollment	Inclusion Criteria	Exclusion Criteria
Type			
Patients	12-15 cardiac surgery patients 12-15 orthopedic surgery patients 12-15 oncologic surgery patients	 ≥60 years of age on the day of surgery Scheduled major orthopedic surgery, or major surgical resection of a thoracic or abdominal malignancy, or major cardiac procedure Clinically significant depression or anxiety symptoms screened by the PHQ-ADS (Patient Health Questionnaire Anxiety and Depression Scale⁶⁰) ≥10* 	 Estimated life expectancy < 12 months Unable to read, speak, and understand English Current alcohol or other substance abuse Severe cognitive impairmen t screened by the SBT (Short Blessed Test) > 10 Acutely suicidal**
Caregivers	25 caregivers will be recruited alongside patient participants	Identified by patient as a family member or friend who cares for the patient as needed to support health and safety	
Clinicians	30 clinicians will be recruited via email (e.g., listserv) or word of mouth. Information sheets will be available for study team members to share with patient-facing staff that are involved in the care of our target patient population.	 Affiliated with the clinical departments serving the study's target population Includes clinicians responsible for surgical patient care delivery and management: physicians, nurses, advanced practice nurses, physician assistants, pharmacists, social workers 	

Patient participants will be recruited via 3 paths: Epic Electronic Health Record (EHR) report, clinician referral, and self-referral. See Figure 3 for recruitment paths and participant flow.

Study design and approach

A mixed methods (Quant+Qual) approach supported by a parallel convergent study design will be used—where we will collect quantitative data on anxiety and depression, quality of life, in-hospital delirium incidence, post-discharge falls, medications, length of stay, all-cause rehospitalization, patient experience, and shared decision making. Qualitative surveys assess participants' feedback and experiences about their perceptions of barriers or facilitators affecting implementation and practicality of the bundle.

Assessment measures, outcomes, and timeline

At enrollment, a research coordinator will administer a battery of baseline assessments to characterize patient participants and their current condition.

Assessment measures

Demographics: The following characteristics will be collected: age, sex, race/ethnicity, education level, employment status, psychiatric diagnosis, substance use, and psychotropic medications.

Medical history of comorbidities: Patient medical history and comorbidities will also be collected.

Pain: Three questions from the Brief Pain Inventory (BPI) are used to assess pain, including whether the patient is diagnosed with chronic pain, whether they experience pain daily in the past 3 months, and if they have been experiencing pain in the past week related or unrelated to their surgery. The BPI is a well-validated 11-item measure of pain severity and interference in pain,⁶¹⁻⁶⁶ including after orthopedic,⁶⁷ oncologic,⁶⁸ and cardiac surgery⁶⁹.

SBT (Short Blessed Test): The SBT, sometimes called the Orientation-Memory-Concentration Test, is a 6-item scale frequently used to assess dementia within patients across 3 dimensions: orientation, registration, and attention. The SBT has demonstrated good test-retest reliability.⁷⁰

UB-CAM (Ultra-Brief Confusion Assessment Method): This 2-item test for delirium⁷¹ is used to screen for the use of the 3D-CAM.⁷² The UB-CAM will be conducted during the postoperative hospital stay up

to twice daily for 3 days. If the Ultra-Brief CAM is positive, then the 3D-CAM will be used for further assessment. The CAM consists of a standardized, evidence-based interview that enables researchers and clinicians, following structured training, to reliably and reproducibly identify the four cardinal features of delirium. The Family Confusion Assessment (FAM-CAM) provides a method for informant-based assessment and can be used to evaluate for evidence of delirium based on observations from family members or caregivers.

Medication list: The Perioperative Wellness Partners will review the patients' medications at the initial intervention visit, capturing the medication name, dose, units, frequency, start date, stop date, and indication, where appropriate.

Intervention fidelity: Data related to intervention fidelity to examine the extent to which an intervention bundle is carried out by our Perioperative Wellness Partner as intended and consistently across different settings, and patients will be tracked as adherence to core components of the intervention bundle, quality of delivery, and participant responsiveness. All sessions will be audio recorded and reviewed by the supervising and lead perioperative wellness partner (i.e., trained in intervention bundle and is fidelity certified). Additionally, at minimum 15-20% of the intervention sessions will be reviewed and rated for fidelity by another individual (licensed SW) with training in the intervention bundle. A research team member will also observe a sub-set of the intervention sessions to capture any deviations to the core components of the intervention. Written and/or verbal feedback will be shared with Wellness Partners.

Adaptations to the intervention bundle and its implementation: Adaptations are thoughtful and deliberate alterations to the flexible components of the intervention bundle, the format or delivery of the intervention bundle by perioperative wellness partners in order to improve its fit or effectiveness in a given context.⁵⁹ Other changes may happen to the delivery of the intervention. Data on such adaptations and modifications will be collected during (1) weekly case review intervention meetings where wellness partners will report on any changes they made to the intervention content, and delivery method and their underlying rationale to implement that change; and (2) periodic reflection meetings led by implementation scientists (at three time points: beginning, mid-point, conclusion of the project) with the wellness partners where they will be asked to reflect upon any modifications made deliberately and proactively, in response to unanticipated challenges in a given session or context.

Feasibility of study procedures: Data related to participant recruitment, retention, and assessments. This will help us ascertain if any modifications to the study procedures need to be made, to ensure power in subsequent randomized controlled trial studies.

A description of the primary and secondary outcomes and their timepoints are presented in Table 3.

Table 3. Study primary and secondary outcomes.

Patient-level Outcomes		Specific measure: description	Source	Timepoint
Primary (Clinical)	Anxiety and Depression	Patient Health Questionnaire Anxiety and Depression Scale (PHQ-ADS) ⁶⁰ : 16-item scale with components of the Patient Health Questionnaire-9 and Generalized Anxiety Disorder Scale	Questionnaire	Baseline; 1 mo; 3 mo
Primary (Target Engagement measure)	Anxiety and Depression / Target Engagement	Behavioral Activation for Depression Scale (BADS) ⁷⁴ : 25-item questionnaire across 4 subscales: Activation, Avoidance/Rumination, Work/School Impairment, and Social Impairment. Frequently used to measure changes in behavioral activation levels following treatment.	Questionnaire	Baseline; 1 mo; 2 mo; 3 mo
Secondary (Clinical)	Quality of Life	The Veterans RAND 12 Item Health Survey (VR-12) ⁷⁵ : 12-item scale frequently used to assess health-related quality of life ⁷⁶⁻⁷⁹ ($\alpha = 0.7$ -0.8) ⁸⁰ .	Questionnaire	Baseline; 1 mo; 3 mo
	In-hospital delirium incidence	See description in Assessment section.	Interview	Baseline; In- Hospital / Postoperatively
	Post-discharge falls	Patient Reported Falls: 11-item questionnaire assessing whether and how frequently a patient has fallen in the past month. If the patient reports a fall-related injury limiting their activity, follow-up questions concern the circumstances of the fall, whether they sought medical help and any treatment involved.	Questionnaire	Baseline; 1 mo; 2 mo; 3 mo
	Medication optimized and adherence to medications	Data will be collected on the number of medications that are optimized, whether the patient is adhering to the medication recommendations, how many times a MO recommendation was made, and what was the	Interview	Baseline; 1 mo; 3 mo

		recommendation (increase vs. deprescribe)		
	Length of stay (both hospital and ICU)	The length of time elapsed between a patient's hospital admission and discharge	EHR	In-Hospital / Postoperatively
	All-cause rehospitalization	Any new admission to an acute care hospital within 30 days of discharge from the same or another acute care hospital	EHR	In-Hospital / Postoperatively; 1 mo; 3 mo
	Persistent postsurgical pain (PPSP)	Washington University PPSP Questionnaire ⁸¹ : Presence and intensity (at rest and on movement) of pain in the surgical area. ⁸² Pain interference with function, based on Brief Pain Inventory. ⁸³⁻⁸⁵	Questionnaire	1 mo; 3 mo
Secondary (Process)	Patient experience	Modified-Consumer Assessment of Healthcare Providers and Systems (CAHPS). 86 16 items adapted from the CAHPS Surgical Care Survey assessing patient experience prior to and following the intervention bundle.	Survey	End of Study
	Shared decision making	Shared decision-making process CollaboRATE modified ⁸⁷ : 3-item survey modified to measure shared decision making, following encounters with study interventionists and perioperative wellness partners	Survey	End of Study
System-level 1 Outcomes	Implementation	Specific measure: description	Data Source	Timepoint
	Reach	Reach of the study: patients who agreed to participate in the study out of total eligible to participate Reach of the intervention bundle: patients who completed the interventions out of patients who agreed to participate in the pilot	EHR, Research data warehouse	End of Study
	Implementation-Potential	Acceptability, appropriateness and feasibility of the interventions: The Acceptability of Intervention Measure (AIM), the Intervention Appropriateness Measure (IAM), and the Feasibility of Intervention Measure (FIM). 88 Each survey has 4 items in a Likert scale ranging from completely disagree to completely agree. We will also capture the culture of each setting to understand potential determinants of successful	Surveys	End of Study

implementation using Shortell et al. ⁸⁹ measure.		
CFIR-guided discussions with patients, caregivers, and clinicians to identify barriers and facilitators affecting the intervention bundle implementation process across all targeted settings and populations.	Interviews	End of Study

Data management and analysis plan

Data management

This study will be conducted under appropriate Washington University Institutional Review Board (IRB) guidance, and use only IRB-approved study procedures and instruments. A unique patient number (UPN) will be assigned at enrollment and used wherever possible on the case report forms (CRF) to identify data, minimizing use of patients' names or personal identifiers in data.

Data analysis

Quantitative data will be tabulated for descriptive purposes and will report pre-post change and effect size with 95% confidence interval.

Observational data will be analyzed using open coding, and the FRAME analytic framework will be used to help track any adaptations to intervention bundle and delivery.⁵⁹ Interview data will be analyzed using an inductive-deductive thematic analysis.⁹⁰ After reading transcripts multiple times for familiarity, research team members will openly code using data-driven codes and then using CFIR-driven codes. Codes will be compared across the data to identify repeated and interrelated concepts and categories, and sub-themes will be formed. Similar sub-themes will be grouped over multiple rounds of review to generate overarching themes out of significant patterns between interviews.

Patient and public involvement

In preparation for this study, we organized an internal advisory board with surgical patients, caregivers, clinicians (e.g., physicians, nurses, pharmacists, social workers), and institutional leaders focused on patient experience to adapt our intervention bundle. Through the internal advisory board meetings, we sought to ensure that the intervention bundle facilitates patient preparedness for surgery during the

preoperative period, and enhances recovery during the postoperative period, coordinating and communicating with inpatient clinicians; and to evaluate whether the intervention methods are practical and appropriate for the patient populations and clinicians, without impacting perioperative workflow.

ETHICS AND DISSEMINATION

Participant consents

Patients who meet all eligibility criteria and provide written informed consent will be enrolled into the study. Patient consent will be obtained via a paper collected by mail or in person, or by secure REDCap link to e-consent. Clinicians and caregivers (participating in semi-structured interviews via Zoom/Phone or in-person) will be consented verbally or with a written consent, depending on participant convenience

Harms

This study involves minimal risk to subjects. Unlikely but potential risks include errors in medication recommendations, however, this risk is mitigated by the utilization of a multidisciplinary group of experts agreeing upon the recommendation and ongoing check points throughout the intervention process to ensure recommendations are correct and free from error. Additional risks include medication withdrawal symptoms as a result of the intervention recommendation, and breach of confidentiality. The risk of medication withdrawal (i.e., from benzodiazepines) is mitigated by slowly tapering rather than stopping these medications. If a participant endorses suicidal ideation, intent, or plan, the coordinator and Perioperative Wellness Partners are trained to follow an operationalized protocol (see Appendices A and B) that has been developed to manage high-risk participants in other studies of depressed participants potentially at risk for suicide. This protocol has already been used successfully by members of the research team to manage acutely suicidal patients. Patients will be encouraged to check with their physician if there is any question about the safety of any physical activities that are included in the behavioral activation plan. It is possible that the participant may feel uncomfortable completing the surveys or participating in the study sessions. The study sessions and interview can be discontinued at any time, and the patient may refuse to answer any questions that s/he does not wish to answer.

We will monitor for breaches of confidentiality and other adverse events on an ongoing basis. Once we become aware of a reportable adverse event, the event will be reported to Human Research Protection Office (HRPO) and Quality Assurance and Safety Monitoring Committee (QASMC) according to

institutional guidelines. This study does not require QASMC audit or submission of DSM reports. Should any unexpected serious adverse events occur, our study protocol will be modified to prevent other similar events.

Internal auditing for data quality

The research core team meets biweekly with the research coordinators and data manager to review the study report on study enrollment, recruitment, data quality and discuss the study progress and any issues raised by the participants.

Data safety and monitoring plan

The specific monitoring plan for this investigation is commensurate with the risks and the size and complexity of the studies planned. Given the nature of the protocol, the risks are likely limited to breach of confidentiality.

Dissemination

The feasibility study results will be disseminated at scientific meetings and peer-reviewed publications. Additionally, the results will be presented to our perioperative mental health internal and external advisory board consisting of patients, clinicians, nationally recognized researchers (psychiatry, health services, pain medicine), and hospital administrator stakeholder groups to determine which components of the intervention and its delivery to preserve, which adaptations to carry forward and how to advance with the randomized controlled trials. The Washington University Center for Perioperative Mental Health website (https://perioperativewellness.wustl.edu/) will be used to introduce the intervention bundle to patients and clinicians alike. To accelerate the dissemination efforts, the Center will use online communication channels including the Center's webpage, popular news media, social media, webinars, and patient and family community networks. As per the National Institute of Mental Health sponsor guidelines, we will also be sharing the de-identified data to ClinicalTrials.gov.

Trial status

This study is registered in Clinical Trials Registry NCT05110690. Recruitment commenced during the last week of November 2021, and we currently have ten patients enrolled in this feasibility study. The study is expected to conclude in November 2022.

DISCUSSION & CONCLUSIONS

To our knowledge, the proposed perioperative mental health bundle will be the first of its kind to assist older surgical patients in managing their perioperative mental health. Current interventions need to be adapted and tested for older surgical patients – who face additional unique challenges such as frailty, multi-morbidity with co-occurring cognitive and physical impairments, and polypharmacy that can also impact their mental health and well-being. 13,91

The study protocol will adapt and test the intervention bundle comprised of behavioral activation and medication optimization and provide evidence on the feasibility of testing the bundle as a potential intervention for anxiety and depression in older surgical patients. In addition, this study will provide feasibility data on implementing the bundle successfully within perioperative settings. Despite the empirical evidence available on behavioral activation and medication optimization, there are unique challenges to using and implementing these interventions for the perioperative population of older adults, in perioperative settings notable for their complexity. To the best of our knowledge, the protocol is the first to adapt and examine the feasibility of the intervention bundle within the perioperative setting for older surgical patients. We will identify elements of our intervention bundle and its delivery mechanism that can be common across the three different surgical populations, and also elements that are unique for a particular population, and further for a particular patient, based on their surgical pathways.

Results from this mixed method study will inform the following: *First*, findings related to experiences in participating in the intervention bundle, along with intervention fidelity and adaptation tracking will allow us to finalize modifications to our initial "in-progress" intervention bundle, resulting in a more patient-centered bundle that meets the needs and preferences of our diverse patients. *Second*, findings will determine if the components of the intervention bundle are feasible to be delivered in three very different settings in terms of dose, timing and duration of intervention. *Third*, findings will lead to an adapted intervention standard of procedure (SOP) that can guide the delivery of the intervention bundle by Perioperative Wellness Partners, and one that can be tested for fidelity in our future effectiveness-implementation RCT. *Fourth*, findings will offer an initial roadmap for adapting and implementing patient-centered mental health interventions that are likely to be accepted and used by multiple stakeholders in the future. The intervention bundle adaptations performed in this study can be flexible enough and tailored based on patient needs/surgical conditions in diverse surgical settings while also

maintaining the core components of the bundle – leading to a higher potential for scalability and sustainability in the long term. Use of the implementation science frameworks offers us the lens to examine the feasibility and acceptability of the intervention bundle ahead of time, in order to accelerate the translation of the intervention bundle to usual care. *Lastly*, the study will inform the design and conduct of the planned randomized controlled trials in the three surgical cohorts. Before beginning these, the feasibility study provides us with an opportunity to identify and address unanticipated challenges with our study procedures including recruitment methods, engagement strategies, study design flaws, and outcome measurement challenges.

This study comes with several limitations, similar to other feasibility trials. *First*, the sample sizes will be small as the proposed study focuses only on the evaluation of feasibility and implementation of the intervention bundle, thereby limiting the ability to detect changes in outcomes. *Second*, the study does not include a control condition, and hence we will not be making any conclusions about the intervention bundle effectiveness. *Third*, results from this study are specific to our study setting and population at an academic medical center and may not be generalized to other non-academic settings. Nevertheless, the study is an initial step to determine the impact of the intervention bundle on our primary outcomes (anxiety and depression). Our mixed-methods approach will elucidate whether the intervention bundle can practically be tested for the management of depression and anxiety in older surgical patients. Furthermore, this study will demonstrate whether it is feasible to (i) recruit, (ii) implement the intervention bundle in the perioperative period, and (iii) track the outcomes of interest, prior to conducting an RCT with a comparison group that will determine the efficacy of patient-centered intervention bundle in the three different surgical populations.

Acknowledgements

We would like to acknowledge and thank all of our Center for Perioperative Mental Health team members, including Rebecca Aslakson, Ryan Calfee, Laura Carpenter, Jennifer Carron, Renée El-Gabalawy, Margie Grant, Chet Hammill, Simon Haroutounian, Sharon Inouye, Thomas Kannampallil, Avi Klein, Kunal Kotkar, Benjamin Kozower, Alex Kronzer, Matthew Lauer, Muhammad Faraz Masood, Sherry McKinnon, J. Phillip Miller, Jay Piccirillo, Beth Prusaczyk, Charles Reynolds III, Marissa Rhea, Mayola Rowser, Marilyn Schallom, Julie Schweiger, Elizabeth Stuart, Kyle Stumbaugh, Terri Swider, Wilberforce Tumwesige, Heidi Tymkew, Lei Yang, and Michael Yingling. We would also

like to acknowledge and thank the members of our Internal Advisory Board for their review of our intervention bundle and their constructive feedback.

Contributors: EL and MA conceived the study idea; JA and KH drafted the study protocol; EL, KF, BP, RW, JA, KH, TC, AB, MP, MA participated in the adaptation of the intervention; all authors edited the protocol and approved the final version of the protocol submission.

Funding: This research was supported in part by a grant from the National Institute of Mental Health (P50MH122351).

Competing interests: None declared.

Provenance and peer review: Not commissioned; externally peer reviewed.

REFERENCES

- 1. Lee PH, Gawande AA. The number of Surgical Procedures in an American Lifetime in 3 states. Surgical Forum Abstracts [Internet]. 2008; 207(3S). Available from: https://www.journalacs.org/article/S1072-7515(08)00774-6/abstract.
- 2. Yang R, Wolfson M, Lewis MC. Unique aspects of the elderly surgical population: an anesthesiologist's perspective. Geriatric orthopaedic surgery & rehabilitation. 2011;2(2):56-64.
- 3. Bufalari A, Ferri M, Cao P, Cirocchi R, Bisacci R, Moggi L. Surgical care in octogenarians. Journal of British Surgery. 1996;83(12):1783-7.
- 4. Etzioni DA, Liu JH, O'Connell JB, Maggard MA, Ko CY. Elderly patients in surgical workloads: a population-based analysis. The American surgeon. 2003;69(11):961.
- 5. Hamel MB, Henderson WG, Khuri SF, Daley J. Surgical outcomes for patients aged 80 and older: morbidity and mortality from major noncardiac surgery. Journal of the American Geriatrics Society. 2005;53(3):424-9.
- 6. Massarweh NN, Legner VJ, Symons RG, McCormick WC, Flum DR. Impact of advancing age on abdominal surgical outcomes. Archives of surgery. 2009;144(12):1108-14.
- 7. Turrentine FE, Wang H, Simpson VB, Jones RS. Surgical risk factors, morbidity, and mortality in elderly patients. Journal of the American College of Surgeons. 2006;203(6):865-77.
- 8. Polanczyk CA, Marcantonio E, Goldman L, Rohde LE, Orav J, Mangione CM, Lee TH. Impact of age on perioperative complications and length of stay in patients undergoing noncardiac surgery. Annals of internal medicine. 2001;134(8):637-43.
- 9. Hanover N. Operative mortality with elective surgery in older adults. Effective Clinical Practice. 2001;4(4):172-7.

- Chung J-Y, Chang W-Y, Lin T-W, Lu J-R, Yang M-W, Lin C-C, Chang C-J, Chou A-H. An analysis of surgical outcomes in patients aged 80 years and older. Acta Anaesthesiologica Taiwanica. 2014;52(4):153-8.
- 11. Mirani SH, Areja D, Gilani SS, Tahir A, Pathan M, Bhatti S. Frequency of depression and anxiety symptoms in surgical hospitalized patients. Cureus. 2019;11(2).
- 12. Abraham J, Meng A, Siraco S, Kannampallil T, Politi MC, Baumann AA, Lenze EJ, Avidan MS. A qualitative study of perioperative depression and anxiety in older adults. The American Journal of Geriatric Psychiatry. 2020;28(10):1107-18.
- 13. Radinovic KS, Markovic-Denic L, Dubljanin-Raspopovic E, Marinkovic J, Jovanovic LB, Bumbasirevic V. Effect of the overlap syndrome of depressive symptoms and delirium on outcomes in elderly adults with hip fracture: a prospective cohort study. Journal of the American Geriatrics Society. 2014;62(9):1640-8.
- 14. Leung JM, Sands LP, Mullen EA, Wang Y, Vaurio L. Are preoperative depressive symptoms associated with postoperative delirium in geriatric surgical patients? The Journals of Gerontology Series A: Biological Sciences and Medical Sciences. 2005;60(12):1563-8.
- 15. Chang Y-P, Compton P. Opioid misuse/abuse and quality persistent pain management in older adults. Journal of gerontological nursing. 2016;42(12):21-30.
- Cochran G, Rosen D, McCarthy RM, Engel RJ. Risk factors for symptoms of prescription opioid misuse: do older adults differ from younger adult patients? Journal of gerontological social work. 2017;60(6-7):443-57.
- 17. Alattas SA, Smith T, Bhatti M, Wilson-Nunn D, Donell S. Greater pre-operative anxiety, pain and poorer function predict a worse outcome of a total knee arthroplasty. Knee Surgery, Sports Traumatology, Arthroscopy. 2017;25(11):3403-10.
- 18. Pirraglia PA, Peterson JC, Williams-Russo P, Gorkin L, Charlson ME. Depressive symptomatology in coronary artery bypass graft surgery patients. International journal of geriatric psychiatry. 1999;14(8):668-80.
- 19. Zhao L, Ma L, Chen X, Liu Z. Psychological nursing intervention improve the mental health status of young patients with lung cancer surgery during the perioperative period. Medicine. 2021;100(31).
- 20. Li Z, Zhang H, Zhang H. Psychological intervention on mental health of perioperative patients with cancer. Chinese Mental Health Journal. 2002.
- 21. Richard HM, Nguyen DC, Podeszwa DA, De La Rocha A, Sucato DJ. Perioperative interdisciplinary intervention contributes to improved outcomes of adolescents treated with hip preservation surgery. Journal of Pediatric Orthopaedics. 2018;38(5):254-9.
- 22. Geng X, Wang X, Zhou G, Li F, Li Y, Zhao M, Chu H, Li J, Si T, Liu Z. A randomized controlled trial of psychological intervention to improve satisfaction for patients with depression undergoing TKA: a 2-year follow-up. JBJS. 2021;103(7):567-74.
- 23. Bottino CM, Barcelos-Ferreira R, Ribeiz SR. Treatment of depression in older adults. Current psychiatry reports. 2012;14(4):289-97.

- 24. Gonçalves DC, Byrne GJ. Interventions for generalized anxiety disorder in older adults: systematic review and meta-analysis. Journal of anxiety disorders. 2012;26(1):1-11.
- 25. Hanson AE, Scogin F. Older adults' acceptance of psychological, pharmacological, and combination treatments for geriatric depression. The Journals of Gerontology Series B: Psychological Sciences and Social Sciences. 2008;63(4):P245-P8.
- 26. Jayasekara R, Procter N, Harrison J, Skelton K, Hampel S, Draper R, Deuter K. Cognitive behavioural therapy for older adults with depression: a review. Journal of mental health. 2015;24(3):168-71.
- 27. Reynolds III CF, Lenze E, Mulsant BH. Assessment and treatment of major depression in older adults. Handbook of clinical neurology. 2019;167:429-35.
- 28. Wetherell JL, Petkus AJ, White KS, Nguyen H, Kornblith S, Andreescu C, Zisook S, Lenze EJ.

 Antidepressant medication augmented with cognitive-behavioral therapy for generalized anxiety disorder in older adults. American Journal of Psychiatry. 2013;170(7):782-9.
- 29. Kok RM, Reynolds CF, 3rd. Management of Depression in Older Adults: A Review. JAMA. 2017;317(20):2114-22.
- 30. Carney RM, Freedland KE, Steinmeyer BC, Rubin EH, Ewald G. Collaborative care for depression symptoms in an outpatient cardiology setting: a randomized clinical trial. International journal of cardiology. 2016;219:164-71.
- 31. Cowan MJ, Freedland KE, Burg MM, Saab PG, Youngblood ME, Cornell CE, Powell LH, Czajkowski SM. Predictors of treatment response for depression and inadequate social support—the ENRICHD randomized clinical trial. Psychotherapy and psychosomatics. 2008;77(1):27-37.
- 32. Davidson KW, Bigger JT, Burg MM, Carney RM, Chaplin WF, Czajkowski S, Dornelas E, Duer-Hefele J, Frasure-Smith N, Freedland KE. Centralized, stepped, patient preference—based treatment for patients with post—acute coronary syndrome depression: CODIACS vanguard randomized controlled trial. JAMA internal medicine. 2013;173(11):997-1004.
- 33. Freedland KE, Carney RM, Rich MW, Steinmeyer BC, Rubin EH. Cognitive behavior therapy for depression and self-care in heart failure patients: a randomized clinical trial. JAMA internal medicine. 2015;175(11):1773-82.
- 34. Freedland KE, Skala JA, Carney RM, Rubin EH, Lustman PJ, Davila-Roman VG, Steinmeyer BC, Hogue CW, Jr. Treatment of depression after coronary artery bypass surgery: a randomized controlled trial. Archives of General Psychiatry. 2009;66(4):387-96.
- 35. Lustman PJ, Griffith LS, Freedland KE, Kissel SS, Clouse RE. Cognitive behavior therapy for depression in type 2 diabetes mellitus: a randomized, controlled trial. Annals of internal medicine. 1998;129(8):613-21.
- 36. Cristancho P, Lenard E, Lenze EJ, Miller JP, Brown PJ, Roose SP, Montes-Garcia C, Blumberger DM, Mulsant BH, Lavretsky H, Rollman BL, Reynolds CF, Karp JF. Optimizing Outcomes of Treatment Resistant Depression in Older Adults (OPTIMUM): Study Design and Treatment Characteristics of the First 396 Participants Randomized. . American Journal of Geriatric Psychiatry. In Press.
- 37. Wildes TS, Mickle AM, Ben Abdallah A, Maybrier HR, Oberhaus J, Budelier TP, Kronzer A, McKinnon SL, Park D, Torres BA, Graetz TJ, Emmert DA, Palanca BJ, Goswami S, Jordan K, Lin N, Fritz BA, Stevens

- TW, Jacobsohn E, Schmitt EM, Inouye SK, Stark S, Lenze EJ, Avidan MS. Effect of Electroencephalography-Guided Anesthetic Administration on Postoperative Delirium Among Older Adults Undergoing Major Surgery: The ENGAGES Randomized Clinical Trial. JAMA. 2019;321(5):473-83
- 38. Puspitasari AJ, Kanter JW, Busch AM, Leonard R, Dunsiger S, Cahill S, Martell C, Koerner K. A randomized controlled trial of an online, modular, active learning training program for behavioral activation for depression. J Consult Clin Psychol. 2017;85(8):814-25.
- 39. Lenze EJ. Antidepressant Optimization Guide. 2016.
- 40. Lenze EJ. Enhanced Medical Rehabilitation. 2016.
- 41. Trivedi MH, Daly EJ. Measurement-based care for refractory depression: a clinical decision support model for clinical research and practice. Drug Alcohol Depend. 2007;88 Suppl 2:S61-71.
- 42. Rush AJ, Thase ME. Improving Depression Outcome by Patient-Centered Medical Management. Am J Psychiatry. 2018;175(12):1187-98.
- 43. Cowan MJ, Freedland KE, Burg MM, Saab PG, Youngblood ME, Cornell CE, Powell LH, Czajkowski SM. Predictors of treatment response for depression and inadequate social support--the ENRICHD randomized clinical trial. Psychotherapy and psychosomatics. 2008;77(1):27-37.
- 44. Bao Y, Post EP, Ten TR, Schackman BR, Bruce ML. Achieving effective antidepressant pharmacotherapy in primary care: the role of depression care management in treating late-life depression. Journal of the American Geriatrics Society. 2009;57(5):895-900.
- 45. Wang PS, Berglund P, Kessler RC. Recent care of common mental disorders in the United States: prevalence and conformance with evidence-based recommendations. J Gen Intern Med. 2000;15(5):284-92.
- 46. Wang PS, Schneeweiss S, Brookhart MA, Glynn RJ, Mogun H, Patrick AR, Avorn J. Suboptimal antidepressant use in the elderly. J Clin Psychopharmacol. 2005;25(2):118-26.
- 47. Williams S, Miller G, Khoury R, Grossberg GT. Rational deprescribing in the elderly. Annals of clinical psychiatry: official journal of the American Academy of Clinical Psychiatrists. 2019;31(2):144-52.
- 48. Clegg A, Young JB. Which medications to avoid in people at risk of delirium: a systematic review. Age Ageing. 2011;40(1):23-9.
- 49. Ensrud KE, Blackwell TL, Mangione CM, Bowman PJ, Whooley MA, Bauer DC, Schwartz AV, Hanlon JT, Nevitt MC. Central nervous system-active medications and risk for falls in older women. J Am Geriatr Soc. 2002;50(10):1629-37.
- 50. Foy A, O'Connell D, Henry D, Kelly J, Cocking S, Halliday J. Benzodiazepine use as a cause of cognitive impairment in elderly hospital inpatients. J Gerontol A Biol Sci Med Sci. 1995;50(2):M99-106.
- 51. Lenze EJ, Iaboni A, Wetherell JL. Benzodiazepines in older adults: definite harms, doubtful benefits. (In response to: Benzodiazepine use and risk of Alzheimer's disease: case-control study. Billioti de Gage, et al.). The BMJ Online [Internet]. 2014 07/07/16. Available from: http://www.bmj.com/content/349/bmj.g5205/rr/777842.

- 52. Cabassa LJ, Druss B, Wang Y, Lewis-Fernández R. Collaborative planning approach to inform the implementation of a healthcare manager intervention for Hispanics with serious mental illness: a study protocol. Implementation Science. 2011;6(1):1-12.
- 53. Cabassa LJ, Gomes AP, Meyreles Q, Capitelli L, Younge R, Dragatsi D, Alvarez J, Manrique Y, Lewis-Fernández R. Using the collaborative intervention planning framework to adapt a health-care manager intervention to a new population and provider group to improve the health of people with serious mental illness, Implementation Science. 2014;9(1):1-11.
- 54. Fernandez ME, Ruiter RA, Markham CM, Kok G. Theory-and evidence-based health promotion program planning; intervention mapping: Frontiers Media SA; 2021.
- 55. Puspitasari AJ, Kanter JW, Busch AM, Leonard R, Dunsiger S, Cahill S, Martell C, Koerner K. A randomized controlled trial of an online, modular, active learning training program for behavioral activation for depression. Journal of consulting and clinical psychology. 2017;85(8):814.
- 56. Farhang M, Miranda-Castillo C, Rubio M, Furtado G. Impact of mind-body interventions in older adults with mild cognitive impairment: a systematic review. Int Psychogeriatr. 2019;31(5):643-66.
- 57. Lenze EJ, Hickman S, Hershey T, Wendleton L, Ly K, Dixon D, Dore P, Wetherell JL. Mindfulness-based stress reduction for older adults with worry symptoms and co-occurring cognitive dysfunction. Int J Geriatr Psychiatry. 2014;29(10):991-1000.
- 58. Damschroder LJ, Aron DC, Keith RE, Kirsh SR, Alexander JA, Lowery JC. Fostering implementation of health services research findings into practice: a consolidated framework for advancing implementation science. Implement Sci. 2009;4:50.
- 59. Stirman SW, Baumann AA, Miller CJ. The FRAME: an expanded framework for reporting adaptations and modifications to evidence-based interventions. Implementation Science. 2019;14(1):1-10.
- 60. Kroenke K, Wu J, Yu Z, Bair MJ, Kean J, Stump T, Monahan PO. The patient health questionnaire anxiety and depression scale (PHQ-ADS): Initial validation in three clinical trials. Psychosomatic medicine. 2016;78(6):716.
- 61. Chen YW, HajGhanbari B, Road J, Coxson H, Camp P, Reid W. Reliability and validity of the Brief Pain Inventory in individuals with chronic obstructive pulmonary disease. European Journal of Pain. 2018;22(10):1718-26.
- 62. Cleeland C, Ryan K. Pain assessment: global use of the Brief Pain Inventory. Annals, academy of medicine, Singapore. 1994.
- 63. Lapane KL, Quilliam BJ, Benson C, Chow W, Kim M. One, two, or three? Constructs of the brief pain inventory among patients with non-cancer pain in the outpatient setting. Journal of pain and symptom management. 2014;47(2):325-33.
- 64. Song C-Y, Lin S-F, Huang C-Y, Wu H-C, Chen C-H, Hsieh C-L. Validation of the brief pain inventory in patients with low back pain. Spine. 2016;41(15):E937-E42.
- 65. Lindberg MF, Miaskowski C, Rustøen T, Rosseland LA, Paul SM, Cooper BA, Lerdal A. The impact of demographic, clinical, symptom and psychological characteristics on the trajectories of acute postoperative pain after total knee arthroplasty. Pain Medicine. 2017;18(1):124-39.

- 66. Shvartzman P, Friger M, Shani A, Barak F, Yoram C, Singer Y. Pain control in ambulatory cancer patients—can we do better? Journal of pain and symptom management. 2003;26(2):716-22.
- 67. Kapstad H, Rokne B, Stavem K. Psychometric properties of the Brief Pain Inventory among patients with osteoarthritis undergoing total hip replacement surgery. Health and quality of life outcomes. 2010;8(1):1-8.
- 68. Tittle MB, McMillan SC, Hagan S, editors. Validating the brief pain inventory for use with surgical patients with cancer. Oncology Nursing Forum; 2003.
- 69. Gjeilo KH, Stenseth R, Wahba A, Lydersen S, Klepstad P. Validation of the brief pain inventory in patients six months after cardiac surgery. Journal of pain and symptom management. 2007;34(6):648-56.
- 70. Ball LJ, Bisher GB, Birge SJ. A simple test of central processing speed: an extension of the Short Blessed Test. Journal of the American Geriatrics Society. 1999;47(11):1359-63.
- 71. Fick DM, Inouye SK, Guess J, Ngo LH, Jones RN, Saczynski JS, Marcantonio ER. Preliminary development of an ultrabrief two-item bedside test for delirium. Journal of hospital medicine. 2015;10(10):645-50.
- 72. Marcantonio ER, Ngo LH, O'Connor M, Jones RN, Crane PK, Metzger ED, Inouye SK. 3D-CAM: derivation and validation of a 3-minute diagnostic interview for CAM-defined delirium: a cross-sectional diagnostic test study. Annals of internal medicine. 2014;161(8):554-61.
- 73. Carroll C, Patterson M, Wood S, Booth A, Rick J, Balain S. A conceptual framework for implementation fidelity. Implementation Science. 2007;2(1):40.
- 74. Kanter JW, Mulick PS, Busch AM, Berlin KS, Martell CR. The Behavioral Activation for Depression Scale (BADS): psychometric properties and factor structure. Journal of Psychopathology and Behavioral Assessment. 2007;29(3):191.
- 75. Iqbal S, Rogers W, Selim A, Qian S, Lee A, Ren X, Rothendler J, Miller D, Kazis L. The Veterans Rand 12 Item Health Survey (VR-12): What it is and how it is used [Available from: https://www.bu.edu/sph/files/2015/01/veterans rand 12 item health survey vr-12 2007.pdf.
- 76. Kronzer VL, Jerry MR, Abdallah AB, Wildes TS, McKinnon SL, Sharma A, Avidan MS. Changes in quality of life after elective surgery: an observational study comparing two measures. Quality of Life Research. 2017;26(8):2093-102.
- 77. Levy CE, Geiss M, David Omura DPT M. Effects of physical therapy delivery via home video telerehabilitation on functional and health-related quality of life outcomes. Journal of Rehabilitation Research and Development. 2015;52(3):361.
- 78. Selim AJ, Rogers W, Fleishman JA, Qian SX, Fincke BG, Rothendler JA, Kazis LE. Updated US population standard for the Veterans RAND 12-item Health Survey (VR-12). Quality of Life Research. 2009;18(1):43-52.
- 79. Snedden TR, Scerpella J, Kliethermes SA, Norman RS, Blyholder L, Sanfilippo J, McGuine TA, Heiderscheit B. Sport and physical activity level impacts health-related quality of life among collegiate students. American Journal of Health Promotion. 2019;33(5):675-82.

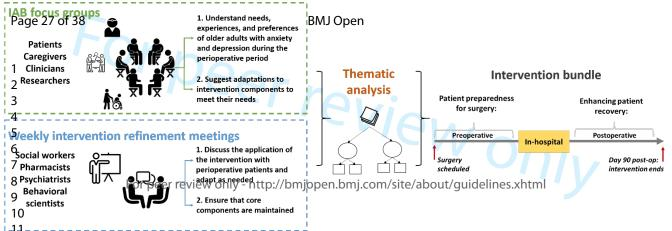
- 80. Lapin BR, Kinzy TG, Thompson NR, Krishnaney A, Katzan IL. Accuracy of linking VR-12 and PROMIS global health scores in clinical practice. Value in health. 2018;21(10):1226-33.
- 81. Vila MR, Todorovic MS, Tang C, Fisher M, Steinberg A, Field B, Bottros MM, Avidan MS, Haroutounian S. Cognitive flexibility and persistent post-surgical pain: the FLEXCAPP prospective observational study. British journal of anaesthesia. 2020;124(5):614-22.
- 82. Vila MR, Todorovic MS, Tang C, Fisher M, Steinberg A, Field B, Bottros MM, Avidan MS, Haroutounian S. Cognitive flexibility and persistent post-surgical pain: the FLEXCAPP prospective observational study. Br J Anaesth. 2020;124(5):614-22.
- 83. Pinto PR, McIntyre T, Ferrero R, Almeida A, Araujo-Soares V. Risk factors for moderate and severe persistent pain in patients undergoing total knee and hip arthroplasty: a prospective predictive study. PloS one. 2013;8(9):e73917.
- 84. Chumbley GM, Thompson L, Swatman JE, Urch C. Ketamine infusion for 96 hr after thoracotomy: Effects on acute and persistent pain. Eur J Pain. 2019;23(5):985-93.
- 85. Ilfeld BM, Madison SJ, Suresh PJ, Sandhu NS, Kormylo NJ, Malhotra N, Loland VJ, Wallace MS, Mascha EJ, Xu Z, Wen CH, Morgan AC, Wallace AM. Persistent postmastectomy pain and pain-related physical and emotional functioning with and without a continuous paravertebral nerve block: a prospective 1-year follow-up assessment of a randomized, triple-masked, placebo-controlled study. Ann Surg Oncol. 2015;22(6):2017-25.
- 86. Quality AfHRa. About CAHPS. Rockville, MD; 2020.
- 87. Elwyn G, Barr PJ, Grande SW, Thompson R, Walsh T, Ozanne EM. Developing CollaboRATE: a fast and frugal patient-reported measure of shared decision making in clinical encounters. Patient education and counseling. 2013;93(1):102-7.
- 88. Weiner BJ, Lewis CC, Stanick C, Powell BJ, Dorsey CN, Clary AS, Boynton MH, Halko HJIS. Psychometric assessment of three newly developed implementation outcome measures. 2017;12(1):108.
- 89. Shortell SM, Zazzali JL, Burns LR, Alexander JA, Gillies RR, Budetti PP, Waters TM, Zuckerman HS. Implementing evidence-based medicine: the role of market pressures, compensation incentives, and culture in physician organizations. Medical care. 2001:I62-I78.
- 90. Ritchie J, Lewis J. Qualitative research practice: a guide for social science students and researchers. London: Sage Publications; 2003.
- 91. King A, Bartley J, Johanson DL, Broadbent E. Components of preoperative anxiety: a qualitative study. Journal of health psychology. 2019;24(13):1897-908.

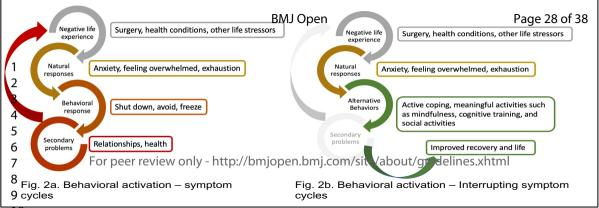
Figure Legend

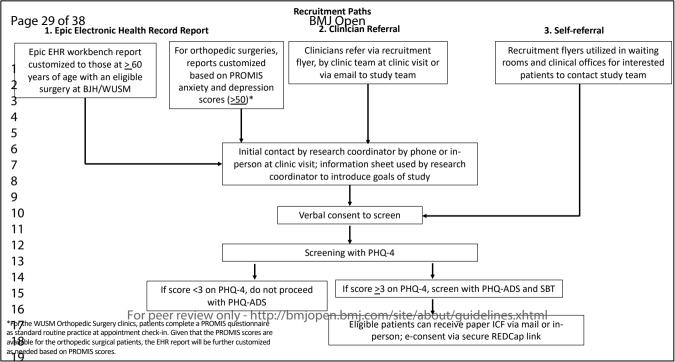
- Figure 1 Adaptation process of the perioperative mental health (PMH) intervention bundle.
- Figure 2 Behavioral activation model for the perioperative setting.

Figure 3 - Patient recruitment paths.









APPENDIX A Medication Optimization Standard Operating Procedure (SOP)

Center for Perioperative Mental Health Intervention: Medication Optimization

Part A: Initial Medication Review/Letter to Primary Provider

<u>Step 1</u>: Complete detailed review of patient's home medications: For each medication, determine the indication, the duration of use, the dose, and frequency. Ask follow-up questions as needed to: Confirm compliance of each medication. Assess history of any dose modifications and patient's perceived impact. Make sure to specifically ask for any over-the-counter medications or supplements, as well any as-needed medications.

Step 2: Evaluate the patient's home medications for any of the medications on the list below. Included on the list are medications that may be harmful for older adults and are therefore eligible for deprescribing. These medications can cause decreased energy, cognitive impairment, and increased fall risk.

MEDICATIONS WIT	TH ANTICHOLINERGIC PROPERTIES: typically, these can be stopped
abruptly	
Generic	<u>Brand</u>
Amitriptyline	Elavil
Atropine	
Benztropine	Cogentin
Chlorpheniramine*	Actifed, Allergy & Congestion Relief, Chlor-Trimeton, Codeprex, Efidac-24
_	Chlorpheniramine
Cimetidine	Tagamet
Cyclobenzaprine	Amrix, Fexmid, Flexeril
Cyproheptadine	Periactin
Dexchlorpheniramine	
Dicyclomine	Bentyl
Diphenhydramine*	Advil PM, Aleve PM, Bayer PM, Benadryl, Excedrin PM, Nytol, Simply
	Sleep, Sominex, Tylenol PM, Unisom
Diphenoxylate	Lomotil
Doxepin	Adapin, Silenor, Sinequan
Fesoterodine	Toviaz
Hydroxyzine	Atarax, Vistaril
Hyoscyamine	Anaspaz, Levbid, Levsin, Levsinex, NuLev
Imipramine	Tofranil
Meclizine	Antivert, Bonine
Orphenadrine	Norflex
Oxybutynin	Ditropan, Oxytrol
Prochlorperazine	Compazine
Promethazine	Phenergan
Pseudoephedrine	Aprodine
HCl/Triprolidine HCl	
Scopolamine	Transderm Scop
Tolterodine	Detrol
SEDATIVES - BENZ	ODIAZEPINES: may need tapering unless low-dose/intermittent

Generic	Brand
Alprazolam	Xanax
Chlordiazepoxide	Librium
Clonazepam	Klonopin
Diazepam	Valium
Estazolam	Prosom
Lorazepam	Ativan
Oxazepam	Serax
Triazolam	Halcion
Temazepam	Restoril, Normison, Planum, Tenox, Temaze
NONBENZODIAZEPI	NE "Z-DRUGS" SEDATIVES: may need tapering unless low-
dose/intermittent	
<u>Generic</u>	Brand
Eszopiclone	Lunesta
Zolpidem	Ambien

^{*} Almost all OTC sleep and cold/flu medications contain one of these. Patients will not likely know these ingredients. Find out if they take OTC sleep/cold medicine and recommend stopping it.

<u>Step 3</u>: Evaluate the patient's home medications for antidepressants eligible for dose escalation. Compare each antidepressant medication dosage to therapeutic dose ranges listed in the Lexicomp database. If a patient's medication dosage is <u>below</u> the therapeutic dose range, make a note on the patient's medication list. Common examples include:

- Citalopram: increase to 20mg if dose less than 20mg.
- Escitalopram: increase to 10mg if dose less than 10mg.
- Sertraline: increase to 50mg if dose less than 50mg.
- Fluoxetine: increase to 20mg if dose less than 20mg.
- Paroxetine: increase to 20mg if dose less than 20mg.
- Duloxetine: increase to 60mg if dose less than 60mg.
- Venlafaxine: increase to 150mg if dose less than 150mg.
- Vilazodone: titrate (by 10mg/week) to 40mg if dose less than 40mg.
- Bupropion: increase total daily dose to 300mg if total daily dose is less than 300mg.

Step 4: If the patient is taking a medication eligible for deprescribing: (a) explain why it may be harmful and get more clarification, if necessary, about reason for taking. (b) Find out (ask the patient) if they've noticed any problems with gait, cognition, or sedation or confusion. (c) Ask if the patient has any concerns about stopping the medication (e.g., benzodiazepines). (d) Get feedback from the patient (eg, willingness to stop). (e) Tell the patient you will discuss with the medication optimization team and return with official recommendations.(f) Find out who prescribes the medication and get buy-in to contact the patient's PCP (and/or the prescriber of the medication).

"Oxybutynin causes fatigue and cognitive problems in older people. Have you noticed any problems with your concentration, energy, or balance?" "You told me you take it for your bladder—do you think it's helping?" "You will think more clearly, have more energy, and have better balance if you stop it or switch to a different medication that isn't bad for your brain." "What do you think? [if in doubt, ask directly: "would you be willing to stop or switch this

medication?]" "I will discuss with the medication optimization team and let you know what they recommend. Is it ok with you if we contact your doctor to discuss these changes?"

<u>Step 5</u>: If the patient is taking an antidepressants eligible for dose escalation: (a) Explain that the dose of their medication may be more helpful for improving their mood and anxiety if taken at a higher dose. (b) Ask if they have ever tried taking it at a higher dose and whether they had any side effects or improvements. (c) Ask if they would have any concerns with increasing the dose. (e) Tell the patient you will discuss with the medication optimization team and return with official recommendations.(f) Get buy-in to contact the patient's PCP (and/or the prescriber of the medication).

"I see that you are taking 75mg of venlafaxine each day, and continue to have anxiety and a low mood. Venlafaxine works better to manage those symptoms when it is taken at a higher dose, 150mg. Have you ever taken venlafaxine at a dose higher than 75mg? Would you have any concerns with trying a higher dose to provide better management of your mood and anxiety? I will discuss with the medication optimization team and let you know what they recommend. Is it ok with you if we contact your doctor to discuss these changes?"

<u>Step 6</u>: Email medication list to the medication optimization contact (regardless of whether the patient appears to have any medications that are eligible for optimizing). Give any necessary details about patient experience, issues with medication compliance, resistance to stopping certain meds, perceived effectiveness, etc. Note any differences from their medication list in Epic.

<u>Step 7</u>: Upon receiving instructions from the medication optimization contact, contact the patient's relevant physician (PCP in most cases) via Epic. For providers outside the WU/BJC Epic instance, a letter will be sent via fax with a call to the office to confirm receipt.

Step 8: Communicate recommendations for medication optimization to the patient:

- 1) "As we discussed, your medications can have a huge impact on your energy, fall risk, and brain function. Our expert in medications in older adults has reviewed your list of medications and recommends stopping the Oxybutynin because it causes problems in older people. If you stop it, you will think more clearly, have more energy, and have better balance. We contacted your doctor and they are on board with this plan"
- 2) "You told me that you don't think the Oxybutynin is helping very much anyway, so you can just stop it immediately. If you notice bladder problems after stopping it, you can try taking a non-toxic alternative."
- 3) "Does this plan make sense to you? Do you have any questions?"
- 4) "Great, stopping the Oxybutynin will definitely help your energy and thinking. That'll help you towards your goal of going on evening walks with your wife."

Part B: Following Up with the Patient Throughout the CPMH Intervention

Phone calls:

- Use each phone call to keep an updated list of meds: "Have you had any changes to your medications since we spoke last?"
- If new meds have been added, check new meds against the list of medications eligible for medication optimization. If the patient is on a medication from the medication optimization list, then go through Step 3 above with the patient, then send update to Medication Optimization team.

Home visits:


- Home visits are not required, but if they occur, they provide a good opportunity to compare the
 medication list to the actual medication bottles the patient has at home. Confirm that our original
 list is correct.
- If there are changes, check new meds against the list of medications eligible for medication optimization. Send update to medication optimization team if necessary.
- Ask if they've noticed any changes since the medication was stopped.

"When you were in the hospital, you stopped taking oxybutynin because it causes fatigue and worsens memory. Since then, have you noticed any improvement in your energy or thinking?"

(If person responds yes, then make sure to respond positively and link this to their goals, eg "Great – your energy is improved! You're closer to your goal of taking walks with your wife in the evening!"

If the person responds no, then still say: "That's ok – people don't always notice these improvements. But I can guarantee you, since you stopped this medication, your brain is working better.")

Also use a Progress Tracker graph to show the progress made by this medication optimization.
 See the example below.



Part C: Post-operative Check for Resuming Antidepressant Treatment

- Check the patient's MAR in Epic appx 24 hours post-operatively to assess whether the patient's antidepressant treatment was held for surgery. If it was held, check to see if it has been re-started.
- Current guidelines and practice indicate the discontinuation risks are worse and more likely than potential impact of SSRIs/SNRIs on bleeding. Patients whose antidepressants are not resumed risk relapse in depression within 2-6 weeks.
- In the event that a held antidepressant is not re-started post-operatively, CPMH pharmacists will contact the patient's unit pharmacist.



APPENDIX B Behavioral Activation Standard Operating Procedure (SOP)

Center for Perioperative Mental Health Intervention: Behavioral Activation

Behavioral Activation (BA) is a flexible, patient-centered treatment. The Perioperative Wellness Partner (study interventionist) supports the patient in engaging in activities of the patient's choice to promote their mental and physical wellness.

Behavioral Activation will be practiced according to *Behavioral Activation for Depression* by Jonathan W. Kanter et al, in Treatment of Depression in Adolescents and Adults, copyright 2011.

Sessions will occur via zoom, telephone, or in person, per patient preference. Location of sessions will be documented.

Sessions will begin no more than 30 days prior to scheduled surgery aiming for approximately 2 preoperative sessions. When the time between consent and surgery is less than 2 weeks, attempt 1 BA session or brief introductory contact prior to surgery. Sessions will conclude approximately 90 days post-operative, aiming for participants to receive approximately 8-10 BA sessions. Sessions will typically occur every two weeks but frequency can be increased to weekly to achieve 8-10 total sessions and per patient needs, preference, and treatment goals. The duration is anticipated to be approximately 40 minutes per session, but can be adjusted between 20 and 60 minutes depending on patient needs and treatment goals. Session duration will be documented.

Core components are summarized below:

Personalized Rationale: The Perioperative Wellness Partner will develop a personalized rationale to ensure each patient understands how Behavioral Activation could be helpful for them:

- 1. Assess and discuss **negative life experiences** (including the upcoming surgery, and any other difficult circumstances). For context and to build upon strengths, assess and discuss **positive life experiences** (what's been going well lately).
- 2. Assess and discuss **emotional and behavioral responses** (what are they doing, not doing, doing more of, doing less of in response to the negative life experiences? Are those responses causing any problems?)
- 3. **Validate** emotional and behavioral responses as natural, normal, common.
- 4. Discuss **symptom cycles** and how behavioral responses can perpetuate problems. This is the idea that our natural behavioral responses to a problem or symptom can sometimes make the problem worse, or cause other problems.
- 5. Explain the goal of BA: **activation as an alternative** to the patient's behavioral responses. Changing what we do can change how we feel and think, even in difficult circumstances.
- 6. Seek feedback and verify understanding of the intervention rationale
- 7. Discuss interventionist role to coach, guide, and help think of strategies, acknowledging that there will be challenges.
- 8. Throughout use the patient's language instead of jargon to discuss problems, responses, and symptoms.

Assessment: conduct a concentrated, detailed assessment early in the treatment process.

1. Values and long term goals: find out what matters to the patient, what their aspirations are.

2. Targets for meaningful activities:

Typically in BA, reinforcing activities — ones that are rewarding, pleasurable, meaningful and/or that provide a sense of productivity or accomplishment. Another way to identify target activities is to ask about personally important activities that the patient has discontinued or is doing less frequently than in the past. These targets may be applicable in the perioperative setting. Targets for activities that may be particularly helpful in the perioperative setting include:

- Activities that bring a sense of normalcy and help restore sense of identity
- Activities that distract from unproductive worry or rumination
- Activities that help with physically preparing or recovering from surgery
- Activities that promote social connection
- Activities that are cognitively engaging
- 3. **How activities affect mood**: gathering details on how the patient's real-life day-to-day activities impact their mood.
- 4. **Avoidance:** assessing whether there are things the patient has been avoiding; and whether there are activities that serve as an escape or distraction from difficult feelings or activities.
- 5. **Routine and routine disruptions:** learning about the patient's current and ideal daily routine (sleep-wake, hygiene, eating habits, physical activity, work and/or chores) and any disruptions affecting their normal routines and the reasons for disruptions. Even in the absence of routine disruption pre-operatively, it is helpful to revisit post-operatively to assist in returning to healthy daily routines.
- 6. **Current psychosocial stressors**: assess whether there are major current psychosocial stressors impacting patient's recovery, function, and ability to carry out activity scheduling goals (e.g., acute grief, financial difficulties, problematic living situation, fraught relationship with primary caregiver). Always maintain focus on actions the patient can take even in difficult circumstances.

Activity Scheduling: collaborative process between the patient and Perioperative Wellness Partner to plan for helpful activities. Activity scheduling is concrete and considers the difficulty of the task in the context of the patient's life, including any acute or chronic physical limitations.

- 1. Collaboratively **identify activities** to work on
- 2. **Consider difficulty** of activity in the current context and break tasks into smaller parts if needed
- 3. Schedule at least one activity concretely (what, where, when, with whom)
- 4. **Problem solve** any obstacles to activity completion

Pre-Operative Period: Ideally, both Behavioral Activation and Medication Optimization will begin before surgery. This time can be used for assessment and learning the process of activity scheduling.

- 1. Assess emotional and behavioral responses
- 2. **Validate** emotional and behavioral responses as natural, normal, common
- 3. Assess patient's **primary concern** and goals
- 4. **Activity scheduling:** They should be actions that are the most important for the patient right now, not something extra or additional. Activity scheduling can include a blend of activities that focus on:
 - Feeling prepared for surgery

- Improving physical or emotional well-being
- Coping with anxiety and uncertainty
- Establishing habits to continue after surgery.

5. Assist with **problem-solving** and helping patients communicate with medical team as needed Operative Period: Hospitalization for surgery is very disruptive for patients and their families. BA during this period should continue to be concrete, realistic, and take into account the patient's current circumstances.

- 1. Assess emotional and behavioral responses
- 2. Validate emotional and behavioral responses as natural, normal, common
- 3. Assess patient's **primary concern** and goals
- 4. Assist with problem-solving with the patient and family and assist in communicating with their inpatient and transitional provider team if needed
- 5. **Activity scheduling:** should be compatible with treatment goals from other disciplines and should be able to be safely performed by the patient. They should be actions that are the most important for the patient right now, not something extra or additional.

Post-Operative Period: Behavioral Activation at this time should assist the patient in their individual recovery, returning to meaningful activities, and in restoring their sense of self. The interventionist should be aware of the patient's discharge instructions, restrictions, and need for follow-up care.

- 1. Assess emotional and behavioral responses
- 2. Validate emotional and behavioral responses as natural, normal, common.
- 3. Assess patient's **primary concern** and goals
- 4. If there are **treatment goals from other disciplines** that are important for the patient's recovery but aren't being implemented by the patient (e.g., attending physical therapy), the interventionist should discuss this with the patient:
 - Assess and problem-solve barriers
 - Clarify misunderstandings
 - Frame the importance of the treatment in the context of the patient's long-term goals and values.
- 5. **Activity scheduling**: should continue to be collaborative and focused on the patient's long-term goals and values. Activity scheduling can include a blend of activities that focus on:
 - physical recovery
 - returning to previous functioning
 - promotion of psychological well-being.

Addressing Barriers: Through the duration of the intervention, the Perioperative Wellness Partner should assist the patient in anticipating and responding to barriers. Below is a listing of types of barriers and potential solutions.

Barrier Type	Potential Solutions	
Antecedent failure	- Reminders	
Not remembering at all, or not remembering	- Arranging the environment	
at the right place and time.		
Skills deficit	- Facilitate learning experiences for needed skills.	
Lacking the skills or knowledge that are	Schedule and monitor the learning activities.	
needed to enact the behavior	- If problem-solving presents as a skills deficit,	
	structured problem-solving can be done in session.	
Social skills deficit	BA sessions can incorporate social skills training,	
Lacking social or communication skills that	including instruction, modeling, role-playing, and	
are needed to enact the behavior	assigning real-world practice.	

Extrinsic contingency issue	- Premack's Principle: Reinforce a less rewarding
Occurs when the desired behavior is not	behavior by engaging in a more enjoyable behavior
reinforcing, perhaps because of the behavior	afterwards.
itself or the patient's environment.	- In the short term, an arbitrary reward can be used.
Intrinsic contingency issue	- Assist to identify avoidance triggers and patterns.
Occurs when the patient avoids the desired	- Validate the emotional response and avoidance as
behavior because of the emotions that it	normal.
causes.	- Discuss that while negative emotions may make it
	harder to engage in the desired behavior, they
	probably don't make it impossible. Discuss acting,
	even while experiencing negative emotions.
	- Connect the activity to the patient's goals and
	values.
	- Schedule concretely and break task down into
	manageable chunks.
Pain and/or fatigue	- Discuss pain and fatigue symptom cycles as they
Physical pain and fatigue are common in	relate to the patient's experience.
medically ill surgical patients. Pain and	- Discuss activity - rest cycle (pacing) as an
fatigue may be caused the surgery,	alternative: alternating planned activity with
anesthesia, and co-morbid medical	regular rest periods. Keep track of activity and rest
conditions. Anxiety, depression, and stress	periods and the impact on pain and fatigue levels.
also contribute to pain and fatigue.	
Overexertion and inactivity can both	A
exacerbate pain and fatigue, so achieving a	

Intervention Conclusion: The study intervention is time-limited, and ends after approximately 90 days post-operatively.

- 1. Assist the patient in identifying other supports and resources that will continue past the study period.
- 2. Review progress and discuss what practices the patient would like to 'keep,' and address any barriers to doing so.
- 3. Assess need for ongoing mental health treatment and assist with referrals.

balance of rest and activity is crucial.

BMJ Open

A Perioperative Mental Health Intervention Bundle for Older Surgical Patients: Protocol for an Intervention Development and Feasibility Study

Journal:	BMJ Open
Manuscript ID	bmjopen-2022-062398.R1
Article Type:	Protocol
Date Submitted by the Author:	15-Jun-2022
Complete List of Authors:	Abraham, Joanna; Washington University in St Louis School of Medicine, Department of Anesthesiology Holzer, Katherine; Washington University in St Louis School of Medicine, Department of Anesthesiology Lenard, Emily; Washington University in St Louis School of Medicine, Department of Psychiatry Freedland, Kenneth E; Washington University in St Louis, Department of Psychiatry Tellor Pennington, Bethany; Washington University in St Louis School of Medicine, Department of Anesthesiology Wolfe, Rachel; Barnes-Jewish Hospital, Department of Pharmacy Cordner, Theresa; Washington University in St Louis School of Medicine, Department of Anesthesiology Baumann, Ana; Washington University in St Louis School of Medicine, Department of Surgery Politi, Mary; Washington University in St Louis School of Medicine, Department of Surgery Avidan, Michael; Washington University in St Louis School of Medicine, Anesthesiology Lenze, Eric; Washington University in St Louis School of Medicine
Primary Subject Heading :	Mental health
Secondary Subject Heading:	Geriatric medicine, Surgery
Keywords:	MENTAL HEALTH, GERIATRIC MEDICINE, SURGERY



A Perioperative Mental Health Intervention Bundle for Older Surgical Patients: Protocol for an Intervention Development and Feasibility Study

^{1,2}Joanna Abraham*, ¹Katherine J. Holzer*, ³Emily M. Lenard, ³Kenneth E. Freedland, ¹Bethany R. Tellor Pennington, ⁴Rachel C. Wolfe, ¹Theresa A. Cordner, ⁵Ana A. Baumann, ⁵Mary C. Politi, ¹Michael S. Avidan, ³Eric J. Lenze

¹Department of Anesthesiology, Washington University School of Medicine, St. Louis, Missouri, USA

²Institute for Informatics, Washington University School of Medicine, St. Louis, Missouri, USA

³Department of Psychiatry, Washington University School of Medicine, St. Louis, Missouri, USA

⁴Department of Pharmacy, Barnes-Jewish Hospital, St. Louis, Missouri, USA

⁵Department of Surgery, Washington University School of Medicine, St. Louis, Missouri, USA

*Equal authorship

Corresponding Author

Joanna Abraham, PhD
Washington University School of Medicine
660 South Euclid, Campus Box 8054
St. Louis, M0 63110
joannaa@wustl.edu
314-362-5129

Keywords: Mental Health, Older Patients, Surgeries, Behavioral Activation, Medication Optimization,

Implementation

Total Words: 4197/4000

Figures: 3
Tables: 3

Journal: BMJ Open

ABSTRACT

Introduction: The perioperative period is high-risk for older adults. Depression and anxiety are common perioperative problems, frequently co-existing with cognitive impairment. Older patients with these conditions are more likely than younger patients to experience postoperative delirium, long hospital stays, poor quality of life, and rehospitalization. These experiences can, in turn, exacerbate anxiety and depressive symptoms. Despite these risks, little is known about how to treat perioperative anxiety and depression among older adults.

Methods and analysis: We designed a feasibility study of a perioperative mental health intervention bundle to improve perioperative mental health, specifically depression and anxiety. The overarching goals of this study are two-fold: first, to adapt and refine an intervention bundle comprised of behavioral activation and medication optimization to meet the needs of older adults within three surgical patient populations (i.e., orthopedic, oncologic, and cardiac); and second, to test the feasibility of study procedures and intervention bundle implementation. Quantitative data on clinical outcomes such as depression, anxiety, quality of life, delirium, falls, length of stay, hospitalization, and pain will be collected and tabulated for descriptive purposes. A hybrid inductive-deductive thematic approach will be employed to analyze qualitative feedback from key stakeholders.

Ethics and dissemination: The study received approval from the Washington University Institutional Review Board. Results of this study will be presented in peer-reviewed journals, at professional conferences, and to our perioperative mental health advisory board.

Strengths and limitations:

- This perioperative mental health intervention bundle comprised of behavioral activation and
 medication optimization will be the first of its kind focused on improving cognitive and mental
 health of older patients who undergo surgery and manage their symptoms of depression and
 anxiety along the perioperative continuum.
- This study will iteratively adapt, and test the feasibility of implementing a patient-centered
 perioperative mental health intervention bundle with psychological and pharmacological
 optimization components.
- Our approach will provide feasibility data on whether we can (i) enroll patients, (ii) collect and refine data collection methods, (iii) implement the intervention bundle within the perioperative

context, (iv) tailor the intervention bundle for the three surgical cohorts, and (v) determine whether a future randomized effectiveness-implementation trial of the intervention bundle in the perioperative setting is feasible.

INTRODUCTION

Americans undergo an average of nine surgeries in their lifetime.¹ Over 51 million surgeries are performed in the United States each year, with older adults representing approximately half of all surgical patients.² The perioperative period - encompassing preoperative (before surgery), intraoperative (during surgery), and postoperative (after surgery) phases - is a high-risk and vulnerable time for older patients. Older patients are at increased risk for postoperative morbidity and mortality compared to younger adults.³⁻¹⁰ Anxiety and depression in older surgical patients increase the risk of postoperative complications, including short-term functional dependence and falls,¹¹ postoperative delirium,¹² opioid misuse,^{13,14} decreased quality-of-life,¹⁵ and readmission. A meta-analysis of over 200,000 patients undergoing cardiac surgery revealed significantly increased mortality risk among individuals with perioperative depression and anxiety.¹⁶

There have been efforts to reduce perioperative risks in older adults by optimizing physical health prior to surgery (prehabilitation), implementing protocolized pathways during the surgical hospitalization, and also promoting postoperative rehabilitation (e.g., enhanced recovery). However, no corresponding perioperative interventions have been developed to address cognitive and mental health and well-being. In other words, we lack effective interventions tailored for older surgical patients, in spite of the high prevalence of depression and anxiety in this population,¹⁷ frequent co-occurring cognitive impairment, and detrimental impact on surgical recovery.¹⁸

In our prior needs assessment interview study with older surgical adults diagnosed with anxiety and depression and their treating clinicians, ¹⁸ we found that older surgical patients had varying care experiences, depending on their symptoms in the perioperative setting. Fear and uncertainty leading into the surgery, and poor management of their depression and anxiety medications postoperatively were of key concern. Clinicians treating this population similarly noted that patients have a fear of surgery, experience acute pain, can suffer from postoperative neurocognitive disorders. They were also worried that central nervous system (CNS)-active medications could worsen outcomes, yet many patients reported taking these medications at a sub-therapeutic dose of medications for mental health, suggesting

a need to optimize their dosage. However, clinicians reported concerns that stopping these medications could lead to withdrawal symptoms, but maintaining them could worsen their cognitive and mental health impairment.

Patients and clinician stakeholders emphasized the need for a perioperative intervention bundle to address these issues and argued for a bundle encompassing psychological components that are behavioral, simple, interactive, and engaging, and pharmacotherapy components that can minimize the risk of psychiatric medication withdrawal symptoms and improper dosages during perioperative care. They also recommended that such a mental health intervention bundle would be effective if it started preoperatively to assist with preparation for surgery and continued postoperatively to enhance recovery after surgery.¹⁸

Researchers have examined the use of counseling, cognitive behavior therapy, and other psychological treatments (e.g., relaxation, mindfulness, supportive therapy) to promote the mental wellbeing of younger surgical patients. ¹⁹⁻²¹ For example, Li and colleagues²⁰ found that a psychological intervention provided to patients with cancer throughout the perioperative period was associated with decreased depressive symptoms and anxiety postoperatively. Similarly, research with patients undergoing orthopedic surgery suggests that perioperative psychological education and counseling improved both psychological function, ^{21,22} as well as physical function. ²¹ In addition, studies suggest that a combination of pharmacological and psychotherapy is more effective at treating anxiety and depression in older adults than monotherapy, ²³⁻²⁸ and may be considered more acceptable to older adults, ²⁵ suggesting the need for an intervention bundle that combines psychotherapeutic and pharmacological treatment. Older adults often take many medications, and in the perioperative period, there is heightened risk of adverse drug reactions and drug-drug interactions. ²⁹ Medication optimization and deprescription can help with reduction or elimination of potentially inappropriate medications (such as benzodiazepines), in conjunction with appropriate antidepressant dosing and continuation across outpatient and inpatient care transitions.

Our team has previously demonstrated the effectiveness of cognitive behavioral therapy (CBT) and behavioral activation for depression in medically ill populations,³⁰⁻³⁵ and for anxious older adults with comorbid depression;²⁸ and also of medication optimization and deprescription for older adults³⁶ in the perioperative setting.³⁷ Informed by our prior work (*see* Table 1 for features, clinical evidence, and

rationale), we propose to develop a perioperative mental health intervention bundle (*hereafter referred to as the intervention bundle*) encompassing two integrated components - behavioral activation (psychotherapy), and medication optimization and deprescription (pharmacotherapy) for older surgical patients with anxiety and depression.

Developing the Intervention Bundle: Adaptation Process Prior to Feasibility Evaluation

In preparation for this study, we organized an internal advisory board (IAB), comprised of older surgical patients, their caregivers, clinicians and researchers, to propose initial adaptations to the intervention bundle, informed by a collaborative planning approach. This approach integrates community-based participatory research with intervention mapping to guide intervention planning, implementation and evaluation.^{38,39} Intervention mapping is a step-by-step process that uses activities (e.g., group discussions) and tools (e.g., logic models) to develop a roadmap to inform the adaptation and implementation of interventions, and has been used in a range of interventions and health issues. 40 The IAB members participated in three workshop sessions, which provided us with an interactive forum to garner their perspectives and experiences with mental healthcare management and its impact on preparation before surgery and recovery after surgery. The sessions were moderated by an experienced qualitative researcher and focused on two key goals: (1) ascertain needs and design requirements for an intervention bundle to address the barriers associated with effective perioperative mental healthcare management; and (2) suggest modifications to an intervention bundle to align with older surgical patient care pathways. We also held weekly meetings with interventionists including social workers, pharmacists, psychiatrists, and behavioral scientists to refine and adapt the intervention bundle, based on the IAB input such that our bundle components integrates within the perioperative context and address needs of older adults. Transcripts of these sessions and the weekly meetings were thematically analyzed to inform our pre-implementation adaptations to ensure effectiveness, feasibility, acceptability and overall satisfaction of the intervention bundle.

Findings from this work pointed to three major design requirements and adaptations: *First*, the intervention bundle be initiated prior to surgery and continued after surgery to cover two phases (see Figure 1): preoperative – focusing on *improving patient preparedness* for surgery, and postoperative – focusing on *enhancing recovery* (*see* section on components of the intervention bundle; Appendices A and B for the detailed SOPs). *Second*, the term, medication optimization was suggested for the

pharmacological component. *Third*, the term, perioperative wellness partner was formulated to refer to interventionists.

[Insert Figure 1: Adaptation process of the perioperative mental health (PMH) intervention bundle]

Interventionists

The interventionists, referred to as perioperative wellness partners are Masters-level clinicians trained in Behavioral Activation using the material developed by Puspitasari and colleagues.⁴¹ They will deliver the intervention bundle with oversight from study team members with knowledge in both medications and systems of care for perioperative management, including pharmacists, a psychologist, a geriatric psychiatrist, and a licensed clinical social worker.

Table 1. Details on adapted perioperative mental health bundle components.

Intervention Bundle	Behavioral Activation	Medication Optimization
Target	Patients	Clinicians and Patients
Interventionist	Perioperative wellness partner	Perioperative wellness partner follows an algorithm for medication optimization and works alongside with pharmacists and a geriatric psychiatrist
Description	A behavioral intervention helping depressed and anxious patients by engaging them in reinforcing activities or activities that are meaningful and guided by their personal values. ⁴²	A pharmacologic intervention to adjust suboptimal doses of antidepressants, ensure continuation of antidepressants during transitions of care, and deprescribe medications that are harmful to older adults. ^{43,44}
Features	Flexible component of cognitive behavior therapy (CBT) and standalone treatment in which the therapist helps a patient generate a list of pleasant, reinforcing activities, and co-creates action plans. Patient-centered treatment, in which the patient chooses the modality (i.e. which activities to engage in).	Medication optimization consists of a simple set of principles: identify the patient's likely need for a medication adjustment, advise their provider to make the adjustment, and assess response ^{29,45,46} Additionally, it involves a review of current medications (including over the counter) for those that are eligible for deprescribing, including strong centrally-acting anticholinergic and antihistaminergic drugs and benzodiazepines.
Rationale for including	Comparative efficacy and non- inferiority trials have shown that behavioral activation is about as effective as comprehensive CBT and it	Medication optimization is a cardinal rule in treatment guidelines for depression. 48 Antidepressants are often prescribed at subtherapeutic doses and then not adjusted for response. 49 Suboptimal dosing is a main

	can be delivered by less highly-trained staff. Trials in medically ill patients have emphasized behavioral activation because it complements medically indicated physical activation and exercise goals, and it is feasible and acceptable 47	reason for these drugs' low effectiveness in the real world ⁵⁰ Strong centrally-acting anticholinergic and antihistaminergic drugs and benzodiazepines are "low-hanging fruit" for deprescribing as their harms outweigh benefits. ⁵¹ They are harmful perioperatively, increasing falls and delirium ⁵²⁻⁵⁵
Core active components	 Personalized Rationale Identification Values and Goals Assessment Activity Scheduling Activity Monitoring 	 Review of medication list by wellness partner on 1st visit prior to surgery Determine the indication, duration of use, dose, and frequency of the medications of interest Evaluate each medication's eligibility for optimization or deprescription Discuss with medication optimization team Get buy-in from patient to contact initial prescriber Communicate recommendations to the patient Weekly review of any new medications Ensure that any medication optimization changes are reconciled during transitions of care and that the agreed-upon changes are implemented both pre-operatively and post-operatively
Modifiable components	 Selected behavioral activation activities: depending on patient needs and preferences Timing: Preoperative and postoperative phases Format: 1:1 session inperson/telephone/online Duration: 20-30 minutes Frequency: 1-4 (presurgery); 2-12 (postsurgery) Setting: Home (telephone/online) and hospital 	 Timing: Preoperative and postoperative phases (start as early as possible). While in-hospital, the pharmacy team coordinates with the hospital team to ensure that medication changes that were introduced preoperatively are maintained in-house and that no new inappropriate medications are initiated Format: 1:1 session in-person/telephone/online; then contact with the clinicians Duration: 5 min Frequency: 1-4 (pre); 2-12 (post) Setting: Home (telephone/online) and hospital

Components of the Intervention Bundle

Behavioral Activation

Figure 2 presents a model of behavioral activation for surgery. Behavioral activation will be practiced according to Kanter's *Behavioral Activation for Depression*.⁵⁶ Behavioral activation as the core intervention allows for uniformity across participants, yet enough flexibility for the actual components of behavioral activation to be individually adapted based on patient preferences. In addition to the core components of behavioral activation (Table 1), study participants in collaboration with their perioperative wellness partner will be able to adapt the intervention by choosing activities, per their preference, with demonstrated benefit in improving depression and anxiety symptoms in older surgical patients.^{57,58} The behavioral activation process will be guided by the BA SOP (Appendix A) which will be adapted and calibrated as needed during the feasibility study.

[Insert Figure 2: Behavioral activation model for the perioperative setting.]

Medication Optimization

Patient antidepressant medications will be reviewed with the patient by the perioperative wellness partner, and based on the decision algorithm, are *optimized* by our study team of interventionists including a psychiatrist, psychologist, and pharmacists. The medication optimization process will be guided by the MO SOP (Appendix B) which will be adapted as needed during the feasibility study.

In this paper, we present a protocol for a prospective study to further adapt, and test the feasibility of implementing our intervention bundle to reduce anxiety and depressive symptoms in older surgical patients undergoing cardiac, oncologic and orthopedic surgeries at a large academic medical center. Towards this end, we will use frameworks from implementation science to capture the nuances and complexities unique to each patient population/setting that will inform our adaptation and implementation of the mental health intervention bundle. The Consolidated Framework for Implementation Research (CFIR)⁵⁹ is a well-operationalized, multi-level determination framework derived from theory that will help us identify the determinants (i.e., barriers and facilitators) that affect the implementation process across the three settings and populations. The framework has 39 constructs across five domains: intervention characteristics, inner setting, outer setting, characteristics of individuals, and implementation process, which help elucidate the context and factors that affect implementation and intervention bundle evaluation. The Framework for Reporting Adaptations and

Modifications-Expanded (FRAME)⁶⁰ will allow us to systematically track all adaptations to the flexible components of the intervention bundle to ensure the feasibility, fit and relevance in older surgical patients, without compromising its core components.

Study Objectives

The study objectives are summarized below:

- 1. Examine the feasibility of implementing a patient-centered intervention bundle for older surgical patients with clinically significant symptoms of depression and/or anxiety.
- 2. Iteratively test and adapt the intervention bundle and the implementation plan to make it patient-centered, in response to the needs/demands of older surgical patients with clinically significant symptoms of depression and/or anxiety along the preoperative and postoperative phases.
- 3. Identify multiple stakeholder perspectives and experiences with the intervention bundle with specific emphasis on its implementation barriers, enablers, and implementation strategies to ensure its reach, uptake and sustainability in perioperative settings.
- 4. Demonstrate the fidelity, acceptability and appropriateness of the intervention bundle delivery for older surgical patients with clinically significant symptoms of depression and/or anxiety.
- 5. Assess the feasibility of study procedures including patient recruitment, screening, outcome assessments and intervention materials for older patients.

Following this study, we will evaluate the effectiveness and implementation potential of our adapted intervention bundle using a randomized controlled trial.

METHODS

Study design and approach

A mixed methods (Quant+Qual) approach supported by a parallel convergent study design will be followed- this will allow us to collect quantitative and qualitative data simultaneously and merge the data in order to compare and interpret together. Quantitative data on anxiety and depression, quality of life, in-hospital delirium incidence, post-discharge falls, medications, length of stay, all-cause rehospitalization, pain, patient experience, and shared decision-making will be collected. Qualitative surveys and interviews will help us to assess participants' feedback and experiences about factors affecting implementation and use of the bundle.

Study participants and recruitment procedure

Patient participants include older adults undergoing cardiac, orthopedic or oncology surgery receiving treatment at a large teaching hospital serving a catchment area including both urban and rural patients in a Midwest state in the US. We will also invite their caregivers to participate in this study. Table 2 provides information about the expected enrollment numbers, inclusion criteria, and exclusion criteria of participants.

Table 2. Enrollment, inclusion criteria, and exclusion criteria by type of participant.

*Patients must meet all eligibility criteria to participate. **Patients may meet any one or more of the exclusion criteria to become ineligible to participate.

Participant	Expected	Inclusion Criteria	Exclusion Criteria**
Type	Enrollment		
Patients	8-10 cardiac surgery patients 8-10 orthopedic surgery patients 8-10 oncologic surgery patients	 ≥60 years of age on the day of surgery Scheduled major orthopedic surgery, or major surgical resection of a thoracic or abdominal malignancy, or major cardiac procedure Clinically significant depression or anxiety symptoms screened by the Patient Health Questionnaire Anxiety and Depression Scale⁶² ≥10* 	 Estimated life expectancy < 12 months Unable to read, speak, and understand English Current alcohol or other substance abuse Severe cognitive impairment screened by the Short Blessed Test >10 Acutely suicidal
Caregivers	24-30 caregivers will be recruited alongside patient participants	Identified by patient as a family member or friend who cares for the patient as needed to support health and safety	• Age ≤ 18 years

Patient participants will be recruited via 3 paths: Epic Electronic Health Record (EHR) report, clinician referral, and self-referral (Figure 3).

[Insert Figure 3: Patient recruitment paths.]

With the patients' consent, caregiver participants will be recruited via 2 paths: patient referral to either contact the study team or if share the caregiver's phone number such that the study team will contact caregivers by phone, or mail and invite them.

Assessment measures

At enrollment, a research coordinator will administer a battery of assessments to characterize patient participants and their current condition.

Patient baseline measures

Demographics: The following characteristics will be collected: age, sex, race/ethnicity, education level, employment status, psychiatric diagnosis, substance use, and psychotropic medications.

Medical history of comorbidities: Patient medical history and comorbidities will also be collected.

Pain: The Brief Pain Inventory (BPI) is a well-validated 11-item measure of pain severity and interference in pain, ⁶³⁻⁶⁸ including after orthopedic, ⁶⁹ oncologic, ⁷⁰ and cardiac surgery. ⁷¹ Three questions from the BPI will be used to assess pain, including whether the patient is diagnosed with chronic pain, whether they experience pain daily in the past 3 months, and if they have been experiencing pain in the past week related or unrelated to their surgery.

SBT (Short Blessed Test): The SBT, sometimes called the Orientation-Memory-Concentration Test, is a 6-item scale frequently used to assess dementia within patients across 3 dimensions: orientation, registration, and attention. The SBT has demonstrated good test-retest reliability.⁷²

UB-CAM (Ultra-Brief Confusion Assessment Method): This 2-item test⁷³ is used for a quick assessment of delirium using items from the 3D-CAM (3-minute diagnostic interview for confusion assessment method).⁷⁴ Patients are asked to state the day of the week and months of the year backwards.

Medication list: The perioperative wellness partner will review the patients' medications from the EHR and confirmed with the patient at the initial intervention visit, capturing the medication name, dose, units, frequency, start date, stop date, and indication, where appropriate.

Intervention adaptation measures

Intervention fidelity: Data related to intervention fidelity to examine the extent to which an intervention bundle is carried out by our perioperative wellness partner as intended and consistently across different settings, and patients will be tracked as adherence to core components of the intervention bundle, quality of delivery, and participant responsiveness.⁷⁵ All sessions will be audio recorded and reviewed by the supervising perioperative wellness partner (i.e., trained in intervention bundle and is fidelity certified). Additionally, all intervention sessions will be reviewed and rated for fidelity by a team of researchers

with training in the intervention bundle (licensed SW and research assistant). Written and/or verbal feedback will be shared with our wellness partners.

Adaptations to the intervention bundle and its implementation: Adaptations are thoughtful and deliberate alterations to the flexible components of the intervention bundle, the format or delivery of the intervention bundle by perioperative wellness partners in order to improve its fit or effectiveness in a given context. Other changes may happen to the delivery of the intervention. Data on such adaptations and modifications will be collected during (a) weekly case review intervention meetings where wellness partners will report on any changes they made to the intervention content, and delivery method and their underlying rationale to implement that change; and (b) a periodic reflection meeting led by implementation scientists with the wellness partners where they will be asked to reflect upon any modifications made deliberately and proactively, in response to unanticipated challenges in a given session or context.

The Behavioral Activation for Depression Scale, ⁷⁶ or BADS, is our measure of target engagement. The BADS is a 25-item questionnaire across 4 subscales: Activation, Avoidance/Rumination, Work/School Impairment, and Social Impairment. It is frequently used to measure changes in behavioral activation levels following treatment.

Outcome measures for feasibility study

Outcomes for the feasibility study and their timepoints are provided in Table 3. We will be assessing the reach of our study and our intervention bundle (i.e., primary outcome), the feasibility of collecting depression and anxiety outcome planned for our randomized control trial (i.e., secondary outcome) and implementation-potential of intervention bundle and other outcomes such as quality of life, readmissions (i.e., exploratory outcomes).

Data related to participant recruitment, retention, and assessments will be collected to help us ascertain if any modifications to the study procedures need to be made, to inform sample size estimates and power calculations in subsequent randomized controlled trial studies.

Table 3. Feasibility study outcomes and potential study primary and secondary outcomes for planned RCT. Note: The surveys and questionnaires will be administered via email or research coordinators over the telephone.

Outcomes Specific measure	description	Source	Timepoint
---------------------------	-------------	--------	-----------

Reach (Primary)	Reach of the study: patients who agreed to participate in the study out of total eligible to participate Reach of the intervention bundle: patients who completed the interventions out of patients who agreed to participate in the pilot	Electronic Health Record, Research data warehouse	End of Study
Completeness of planned RCT primary outcome data collection at specified timepoints (Secondary)	Defined as a percentage of instrument or data fields completed for- Patient Health Questionnaire Anxiety and Depression Scale (PHQ-ADS) ⁶² : 16-item scale with components of the Patient Health Questionnaire-9 and Generalized Anxiety Disorder Scale (collected at baseline; 1 mo; 3 mo)	Research data warehouse	End of Study
Implementation-Potential (Exploratory)	Acceptability, appropriateness and feasibility of the interventions: The Acceptability of Intervention Measure (AIM), the Intervention Appropriateness Measure (IAM), and the Feasibility of Intervention Measure (FIM). The Each survey has 4 items in a Likert scale ranging from completely disagree to completely agree. We will also capture the culture of each setting to understand potential determinants of successful implementation using Shortell et al. Reasons and reasons are successful implementation using Shortell et al. Reasons are successful implementation.	Surveys	End of Study
Completeness of planned RCT secondary outcomes data collection at specified timepoints (Exploratory)	We will be measuring the completeness of data collection for the following potential secondary outcomes for the planned RCT secondary outcomes: • Quality of Life (collected at baseline; 1 mo; 3 mo) • In-hospital delirium incidence (collected at baseline; in-hospital/postoperatively) • Post-discharge falls (collected at baseline; 1 mo; 2 mo; 3 mo) • Medication optimized and adherence to medications(collected at baseline; 1 mo; 3 mo) • Length of stay (both hospital and ICU) • All-cause rehospitalization (collected in the hospital/postoperatively; 1 mo; 3 mo) • Persistent postsurgical pain (collected at 1 mo; 3 mo) • Patient experience (collected at end of study) • Shared decision making (collected at end of study)	Research data warehouse	End of Study

To obtain participant perspectives on the intervention bundle, we will conduct semi-structured interviews with patients and caregivers and the topics of discussions will be guided by the CFIR constructs. The interviews will explore the participants' perceptions, attitudes, and experiences with the intervention bundle, intervention bundle acceptability and detailed accounts of participants' experiences after the intervention has been stopped with regards to intervention sustainability and maintenance. These insights will inform whether the intervention bundle needs to be changed or adapted before our future trials. Interviews will be conducted via Zoom or telephone and will be digitally recorded and transcribed verbatim.

Data management and analysis plan

Data management

This study will be conducted under appropriate Washington University Institutional Review Board (IRB) guidance, and use only IRB-approved study procedures and instruments. A unique patient number (UPN) will be assigned at enrollment and used wherever possible on the case report forms (CRF) to identify data, minimizing use of patients' names or personal identifiers in data.

Data analysis

Quantitative data collected for the outcome measures for the feasibility study will be tallied and summarized using descriptive statistics. Completion of data collection will be described as a percentage of the instruments completed. The primary outcome of anxiety and depression for the planned RCT will be tabulated for descriptive purposes.

Fidelity and adaptation data will be analyzed using open coding, and the FRAME analytic framework to help track any adaptations to intervention bundle and delivery. Interview data will be analyzed using an inductive-deductive thematic analysis. After reading transcripts multiple times for familiarity, research team members will openly code using data-driven codes and then using CFIR-driven codes. Codes will be compared across the data to identify repeated and interrelated concepts and categories, and sub-themes will be formed. Similar sub-themes will be grouped over multiple rounds of review to generate overarching themes out of significant patterns between interviews.

Patient and public involvement

In preparation for this study, we organized an internal advisory board with surgical patients, caregivers, clinicians (e.g., physicians, nurses, pharmacists, social workers), and institutional leaders focused on patient experience to adapt our intervention bundle. Through the internal advisory board meetings, we sought to ensure that the intervention bundle facilitates patient preparedness for surgery during the preoperative period, and enhances recovery during the postoperative period, coordinating and communicating with inpatient clinicians; and to evaluate whether the intervention methods are practical and appropriate for the patient populations and clinicians, without affecting perioperative workflow.

ETHICS AND DISSEMINATION

Participant consents

Patients who meet all eligibility criteria and provide written informed consent will be enrolled into the study. Patient consent will be obtained via a paper collected by mail or in person, or by secure REDCap link to e-consent. Caregivers (participating in semi-structured interviews via Zoom/Phone or in-person) will be consented verbally or with a written consent, depending on participant convenience.

Harms

This study involves minimal risk to subjects. Unlikely but potential risks include errors in medication recommendations, however, this risk is mitigated by the utilization of a multidisciplinary group of experts agreeing upon the recommendation and ongoing check points throughout the intervention process to ensure recommendations are correct and free from error. Additional risks include medication withdrawal symptoms as a result of the intervention recommendation, and breach of confidentiality. The risk of medication withdrawal (i.e., from benzodiazepines) is mitigated by slowly tapering rather than stopping these medications. If a participant endorses suicidal ideation, intent, or plan, the coordinator and perioperative wellness partners are trained to follow an operationalized protocol (*see* Appendices A and B) that has been developed to manage high-risk participants in other studies of depressed participants potentially at risk for suicide. This protocol has already been used successfully by members of the research team to manage acutely suicidal patients. Patients will be encouraged to check with their physician if there is any question about the safety of any physical activities that are included in the behavioral activation plan. It is possible that the participant may feel uncomfortable completing the surveys or participating in the study sessions. The study sessions and interview can be discontinued at any time, and the patient may refuse to answer any questions that s/he does not wish to answer.

We will monitor for breaches of confidentiality and other adverse events on an ongoing basis. Once we become aware of a reportable adverse event, the event will be reported to Human Research Protection Office (HRPO) and Quality Assurance and Safety Monitoring Committee (QASMC) according to institutional guidelines. This study does not require QASMC audit or submission of DSM reports. Should any unexpected serious adverse events occur, our study protocol will be modified to prevent other similar events.

Internal auditing for data quality

The methodology core team meets biweekly with the research coordinators and data manager to review the study report on study enrollment, recruitment, monitor data quality and discuss the study progress and any issues raised by the participants.

Data safety and monitoring plan

The specific monitoring plan for this investigation is commensurate with the risks and the size and complexity of the studies planned. Given the nature of the protocol, the risks are likely limited to breach of confidentiality.

Dissemination

The feasibility study results will be disseminated at scientific meetings and peer-reviewed publications. Additionally, the results will be presented to our perioperative mental health internal and external advisory board consisting of patients, clinicians, nationally recognized researchers (psychiatry, health services, pain medicine), and hospital administrator stakeholder groups to determine which components of the intervention and its delivery to preserve, which adaptations to carry forward and how to advance with the randomized controlled trials. The Washington University Center for Perioperative Mental Health website (https://perioperativewellness.wustl.edu/) will be used to introduce the intervention bundle to patients and clinicians alike. To accelerate the dissemination efforts, the Center will use online communication channels including the Center's webpage, popular news media, social media, webinars, and patient and family community networks. As per the National Institute of Mental Health sponsor guidelines, we will also be sharing the de-identified data to ClinicalTrials.gov.

Trial status

This study is registered in Clinical Trials Registry NCT05110690. Recruitment commenced during the last week of November 2021 and the enrollment is expected to conclude in November 2022.

DISCUSSION

To our knowledge, the proposed perioperative mental health bundle will be the first of its kind to assist older surgical patients in managing their perioperative mental health. Current interventions need to be adapted and tested for older surgical patients – who face additional unique challenges such as frailty, multi-morbidity with co-occurring cognitive and physical impairments, and polypharmacy that can also impact their mental health and well-being. 11,80

The study protocol will adapt the intervention bundle comprised of behavioral activation and medication optimization and provide evidence on the feasibility of testing the bundle as a potential intervention for anxiety and depression in older surgical patients. In addition, this study will provide feasibility data on implementing the bundle successfully within perioperative settings. Despite the empirical evidence available on behavioral activation and medication optimization, there are unique challenges to using and implementing these interventions for the perioperative population of older adults, in perioperative settings notable for their complexity. To the best of our knowledge, the protocol is the first to adapt and examine the feasibility of the intervention bundle within the perioperative setting for older surgical patients. We will identify components of our intervention bundle and its delivery mechanism that can be common across the three different surgical populations, and also components that are unique for a particular population, and further for a particular patient, based on their surgical pathways.

Results from this mixed method study will inform the following: *First*, findings related to experiences in participating in the intervention bundle, along with intervention fidelity and adaptation tracking will allow us to finalize modifications to our initial "in-progress" intervention bundle, resulting in a more patient-centered bundle that meets the needs and preferences of our diverse patients. *Second*, findings will determine if the components of the intervention bundle are feasible to be delivered in three very different settings in terms of dose, timing and duration of intervention. *Third*, findings will lead to an adapted intervention standard of procedure (SOP) that can guide the delivery of the intervention bundle by perioperative wellness partners, and one that can be tested for fidelity in our future effectiveness-implementation RCT. *Fourth*, findings will offer an initial roadmap for adapting and implementing patient-centered mental health interventions that are likely to be accepted and used by multiple

stakeholders in the future. The intervention bundle adaptations performed in this study can be flexible enough and tailored based on patient needs/surgical conditions in diverse surgical settings while also maintaining the core components of the bundle – leading to a higher potential for scalability and sustainability in the long term. Use of the implementation science frameworks offers us the lens to examine the feasibility and acceptability of the intervention bundle ahead of time, in order to accelerate the translation of the intervention bundle to usual care. *Lastly*, the study will inform the design and conduct of the planned randomized controlled trials in the three surgical cohorts. This study provides us with an opportunity to identify and address unanticipated challenges with our study procedures including recruitment methods, engagement strategies, study design flaws, and outcome measurement challenges.

This study comes with several limitations, similar to other feasibility trials. *First*, the sample sizes will be small as the proposed study focuses only on the evaluation of feasibility and implementation-potential of the intervention bundle, thereby limiting the ability to detect changes in outcomes. *Second*, the study does not include a control condition, and hence we will not be making any conclusions about the intervention bundle effectiveness. *Third*, results from this study are specific to our study setting and population at an academic medical center and may not be generalized to other non-academic settings. Nevertheless, this study will demonstrate whether it is feasible to (i) recruit, (ii) implement the intervention bundle in the perioperative period, and (iii) track the outcomes of interest, prior to conducting an RCT with a comparison group that will determine the efficacy of patient-centered intervention bundle in the three different surgical populations.

Acknowledgements

We would like to acknowledge and thank all of our Center for Perioperative Mental Health team members, including Rebecca Aslakson, Ryan Calfee, Laura Carpenter, Jennifer Carron, Renée El-Gabalawy, Margie Grant, Chet Hammill, Simon Haroutounian, Sharon Inouye, Thomas Kannampallil, Avi Klein, Kunal Kotkar, Benjamin Kozower, Alex Kronzer, Matthew Lauer, Muhammad Faraz Masood, Sherry McKinnon, J. Phillip Miller, Jay Piccirillo, Beth Prusaczyk, Charles Reynolds III, Marissa Rhea, Mayola Rowser, Marilyn Schallom, Julie Schweiger, Elizabeth Stuart, Kyle Stumbaugh, Terri Swider, Wilberforce Tumwesige, Heidi Tymkew, Lei Yang, and Michael Yingling. We would also

like to acknowledge and thank the members of our Internal Advisory Board for their review of our intervention bundle and their constructive feedback.

Contributors: EL and MA conceived the study idea; JA and KH drafted the study protocol; JA, KH, EL, KF, BP, RW, TC, AB, MP, MA participated in the adaptation of the intervention; all authors edited the protocol and approved the final version of the protocol submission.

Funding: This research was supported in part by a grant from the National Institute of Mental Health (P50MH122351) and a grant from the Washington University in St. Louis Institute of Clinical and Translational Sciences (STAR109).

Competing interests: None declared.

Provenance and peer review: Not commissioned; externally peer reviewed.

REFERENCES

- 1. Lee PH, Gawande AA. The number of Surgical Procedures in an American Lifetime in 3 states. Surgical Forum Abstracts [Internet]. 2008; 207(3S). Available from: https://www.journalacs.org/article/S1072-7515(08)00774-6/abstract.
- 2. Yang R, Wolfson M, Lewis MC. Unique aspects of the elderly surgical population: an anesthesiologist's perspective. Geriatric orthopaedic surgery & rehabilitation. 2011;2(2):56-64.
- 3. Bufalari A, Ferri M, Cao P, Cirocchi R, Bisacci R, Moggi L. Surgical care in octogenarians. Journal of British Surgery. 1996;83(12):1783-7.
- 4. Etzioni DA, Liu JH, O'Connell JB, Maggard MA, Ko CY. Elderly patients in surgical workloads: a population-based analysis. The American surgeon. 2003;69(11):961.
- 5. Hamel MB, Henderson WG, Khuri SF, Daley J. Surgical outcomes for patients aged 80 and older: morbidity and mortality from major noncardiac surgery. Journal of the American Geriatrics Society. 2005;53(3):424-9.
- 6. Massarweh NN, Legner VJ, Symons RG, McCormick WC, Flum DR. Impact of advancing age on abdominal surgical outcomes. Archives of surgery. 2009;144(12):1108-14.
- 7. Turrentine FE, Wang H, Simpson VB, Jones RS. Surgical risk factors, morbidity, and mortality in elderly patients. Journal of the American College of Surgeons. 2006;203(6):865-77.
- 8. Polanczyk CA, Marcantonio E, Goldman L, Rohde LE, Orav J, Mangione CM, Lee TH. Impact of age on perioperative complications and length of stay in patients undergoing noncardiac surgery. Annals of internal medicine. 2001;134(8):637-43.

- 9. Hanover N. Operative mortality with elective surgery in older adults. Effective Clinical Practice. 2001;4(4):172-7.
- 10. Chung J-Y, Chang W-Y, Lin T-W, Lu J-R, Yang M-W, Lin C-C, Chang C-J, Chou A-H. An analysis of surgical outcomes in patients aged 80 years and older. Acta Anaesthesiologica Taiwanica. 2014;52(4):153-8.
- 11. Radinovic KS, Markovic-Denic L, Dubljanin-Raspopovic E, Marinkovic J, Jovanovic LB, Bumbasirevic V. Effect of the overlap syndrome of depressive symptoms and delirium on outcomes in elderly adults with hip fracture: a prospective cohort study. Journal of the American Geriatrics Society. 2014;62(9):1640-8.
- 12. Leung JM, Sands LP, Mullen EA, Wang Y, Vaurio L. Are preoperative depressive symptoms associated with postoperative delirium in geriatric surgical patients? The Journals of Gerontology Series A: Biological Sciences and Medical Sciences. 2005;60(12):1563-8.
- 13. Chang Y-P, Compton P. Opioid misuse/abuse and quality persistent pain management in older adults. Journal of gerontological nursing. 2016;42(12):21-30.
- 14. Cochran G, Rosen D, McCarthy RM, Engel RJ. Risk factors for symptoms of prescription opioid misuse: do older adults differ from younger adult patients? Journal of gerontological social work. 2017;60(6-7):443-57.
- 15. Alattas SA, Smith T, Bhatti M, Wilson-Nunn D, Donell S. Greater pre-operative anxiety, pain and poorer function predict a worse outcome of a total knee arthroplasty. Knee Surgery, Sports Traumatology, Arthroscopy. 2017;25(11):3403-10.
- 16. Takagi H, Ando T, Umemoto T. Perioperative depression or anxiety and postoperative mortality in cardiac surgery: a systematic review and meta-analysis. Heart and vessels. 2017;32(12):1458-68.
- 17. Mirani SH, Areja D, Gilani SS, Tahir A, Pathan M, Bhatti S. Frequency of depression and anxiety symptoms in surgical hospitalized patients. Cureus. 2019;11(2).
- 18. Abraham J, Meng A, Siraco S, Kannampallil T, Politi MC, Baumann AA, Lenze EJ, Avidan MS. A qualitative study of perioperative depression and anxiety in older adults. The American Journal of Geriatric Psychiatry. 2020;28(10):1107-18.
- 19. Zhao L, Ma L, Chen X, Liu Z. Psychological nursing intervention improve the mental health status of young patients with lung cancer surgery during the perioperative period. Medicine. 2021;100(31).
- 20. Li Z, Zhang H, Zhang H. Psychological intervention on mental health of perioperative patients with cancer. Chinese Mental Health Journal. 2002.
- 21. Richard HM, Nguyen DC, Podeszwa DA, De La Rocha A, Sucato DJ. Perioperative interdisciplinary intervention contributes to improved outcomes of adolescents treated with hip preservation surgery. Journal of Pediatric Orthopaedics. 2018;38(5):254-9.
- 22. Geng X, Wang X, Zhou G, Li F, Li Y, Zhao M, Chu H, Li J, Si T, Liu Z. A randomized controlled trial of psychological intervention to improve satisfaction for patients with depression undergoing TKA: a 2-year follow-up. JBJS. 2021;103(7):567-74.

- 23. Bottino CM, Barcelos-Ferreira R, Ribeiz SR. Treatment of depression in older adults. Current psychiatry reports. 2012;14(4):289-97.
- 24. Gonçalves DC, Byrne GJ. Interventions for generalized anxiety disorder in older adults: systematic review and meta-analysis. Journal of anxiety disorders. 2012;26(1):1-11.
- 25. Hanson AE, Scogin F. Older adults' acceptance of psychological, pharmacological, and combination treatments for geriatric depression. The Journals of Gerontology Series B: Psychological Sciences and Social Sciences. 2008;63(4):P245-P8.
- 26. Jayasekara R, Procter N, Harrison J, Skelton K, Hampel S, Draper R, Deuter K. Cognitive behavioural therapy for older adults with depression: a review. Journal of mental health. 2015;24(3):168-71.
- 27. Reynolds III CF, Lenze E, Mulsant BH. Assessment and treatment of major depression in older adults. Handbook of clinical neurology. 2019;167:429-35.
- 28. Wetherell JL, Petkus AJ, White KS, Nguyen H, Kornblith S, Andreescu C, Zisook S, Lenze EJ. Antidepressant medication augmented with cognitive-behavioral therapy for generalized anxiety disorder in older adults. American Journal of Psychiatry. 2013;170(7):782-9.
- 29. Kok RM, Reynolds CF. Management of depression in older adults: a review. Jama. 2017;317(20):2114-22.
- 30. Carney RM, Freedland KE, Steinmeyer BC, Rubin EH, Ewald G. Collaborative care for depression symptoms in an outpatient cardiology setting: a randomized clinical trial. International journal of cardiology. 2016;219:164-71.
- 31. Cowan MJ, Freedland KE, Burg MM, Saab PG, Youngblood ME, Cornell CE, Powell LH, Czajkowski SM. Predictors of treatment response for depression and inadequate social support—the ENRICHD randomized clinical trial. Psychotherapy and psychosomatics. 2008;77(1):27-37.
- 32. Davidson KW, Bigger JT, Burg MM, Carney RM, Chaplin WF, Czajkowski S, Dornelas E, Duer-Hefele J, Frasure-Smith N, Freedland KE. Centralized, stepped, patient preference—based treatment for patients with post—acute coronary syndrome depression: CODIACS vanguard randomized controlled trial. JAMA internal medicine. 2013;173(11):997-1004.
- 33. Freedland KE, Carney RM, Rich MW, Steinmeyer BC, Rubin EH. Cognitive behavior therapy for depression and self-care in heart failure patients: a randomized clinical trial. JAMA internal medicine. 2015;175(11):1773-82.
- 34. Freedland KE, Skala JA, Carney RM, Rubin EH, Lustman PJ, Davila-Roman VG, Steinmeyer BC, Hogue CW, Jr.

 Treatment of depression after coronary artery bypass surgery: a randomized controlled trial. Archives of General Psychiatry. 2009;66(4):387-96.
- 35. Lustman PJ, Griffith LS, Freedland KE, Kissel SS, Clouse RE. Cognitive behavior therapy for depression in type 2 diabetes mellitus: a randomized, controlled trial. Annals of internal medicine. 1998;129(8):613-21.
- 36. Cristancho P, Lenard E, Lenze EJ, Miller JP, Brown PJ, Roose SP, Montes-Garcia C, Blumberger DM, Mulsant BH, Lavretsky H, Rollman BL, Reynolds CF, Karp JF. Optimizing Outcomes of Treatment Resistant

- Depression in Older Adults (OPTIMUM): Study Design and Treatment Characteristics of the First 396 Participants Randomized. . American Journal of Geriatric Psychiatry. In Press.
- 37. Wildes TS, Mickle AM, Ben Abdallah A, Maybrier HR, Oberhaus J, Budelier TP, Kronzer A, McKinnon SL, Park D, Torres BA, Graetz TJ, Emmert DA, Palanca BJ, Goswami S, Jordan K, Lin N, Fritz BA, Stevens TW, Jacobsohn E, Schmitt EM, Inouye SK, Stark S, Lenze EJ, Avidan MS. Effect of Electroencephalography-Guided Anesthetic Administration on Postoperative Delirium Among Older Adults Undergoing Major Surgery: The ENGAGES Randomized Clinical Trial. JAMA. 2019;321(5):473-83.
- 38. Cabassa LJ, Druss B, Wang Y, Lewis-Fernández R. Collaborative planning approach to inform the implementation of a healthcare manager intervention for Hispanics with serious mental illness: a study protocol. Implementation Science. 2011;6(1):1-12.
- 39. Cabassa LJ, Gomes AP, Meyreles Q, Capitelli L, Younge R, Dragatsi D, Alvarez J, Manrique Y, Lewis-Fernández R. Using the collaborative intervention planning framework to adapt a health-care manager intervention to a new population and provider group to improve the health of people with serious mental illness. Implementation Science. 2014;9(1):1-11.
- 40. Fernandez ME, Ruiter RA, Markham CM, Kok G. Theory-and evidence-based health promotion program planning; intervention mapping: Frontiers Media SA; 2021.
- 41. Puspitasari AJ, Kanter JW, Busch AM, Leonard R, Dunsiger S, Cahill S, Martell C, Koerner K. A randomized controlled trial of an online, modular, active learning training program for behavioral activation for depression. Journal of consulting and clinical psychology. 2017;85(8):814.
- 42. Puspitasari AJ, Kanter JW, Busch AM, Leonard R, Dunsiger S, Cahill S, Martell C, Koerner K. A randomized controlled trial of an online, modular, active learning training program for behavioral activation for depression. J Consult Clin Psychol. 2017;85(8):814-25.
- 43. Lenze EJ, Lenard E, Bland M, Barco P, Miller JP, Yingling M, Lang CE, Morrow-Howell N, Baum CM, Binder EF. Effect of enhanced medical rehabilitation on functional recovery in older adults receiving skilled nursing care after acute rehabilitation: a randomized clinical trial. JAMA network open. 2019;2(7):e198199-e.
- 44. Oughli HA, Lavretsky H, Karp J, Kazan J, Mulsant B, Roose S, Lenze E. Optimizing Outcomes of Treatment-Resistant Depression in Older Adults (OPTIMUM): Study Design and Sample. The American Journal of Geriatric Psychiatry. 2021;29(4):S33-S4.
- 45. Trivedi MH, Daly EJ. Measurement-based care for refractory depression: a clinical decision support model for clinical research and practice. Drug Alcohol Depend. 2007;88 Suppl 2:S61-71.
- 46. Rush AJ, Thase ME. Improving Depression Outcome by Patient-Centered Medical Management. Am J Psychiatry. 2018;175(12):1187-98.
- 47. Cowan MJ, Freedland KE, Burg MM, Saab PG, Youngblood ME, Cornell CE, Powell LH, Czajkowski SM. Predictors of treatment response for depression and inadequate social support--the ENRICHD randomized clinical trial. Psychotherapy and psychosomatics. 2008;77(1):27-37.


- 48. Bao Y, Post EP, Ten TR, Schackman BR, Bruce ML. Achieving effective antidepressant pharmacotherapy in primary care: the role of depression care management in treating late-life depression. Journal of the American Geriatrics Society. 2009;57(5):895-900.
- 49. Wang PS, Berglund P, Kessler RC. Recent care of common mental disorders in the United States: prevalence and conformance with evidence-based recommendations. J Gen Intern Med. 2000;15(5):284-92.
- 50. Wang PS, Schneeweiss S, Brookhart MA, Glynn RJ, Mogun H, Patrick AR, Avorn J. Suboptimal antidepressant use in the elderly. J Clin Psychopharmacol. 2005;25(2):118-26.
- 51. Williams S, Miller G, Khoury R, Grossberg GT. Rational deprescribing in the elderly. Annals of clinical psychiatry: official journal of the American Academy of Clinical Psychiatrists. 2019;31(2):144-52.
- 52. Clegg A, Young JB. Which medications to avoid in people at risk of delirium: a systematic review. Age Ageing. 2011;40(1):23-9.
- 53. Ensrud KE, Blackwell TL, Mangione CM, Bowman PJ, Whooley MA, Bauer DC, Schwartz AV, Hanlon JT, Nevitt MC. Central nervous system-active medications and risk for falls in older women. J Am Geriatr Soc. 2002;50(10):1629-37.
- 54. Foy A, O'Connell D, Henry D, Kelly J, Cocking S, Halliday J. Benzodiazepine use as a cause of cognitive impairment in elderly hospital inpatients. J Gerontol A Biol Sci Med Sci. 1995;50(2):M99-106.
- 55. Lenze EJ, Iaboni A, Wetherell JL. Benzodiazepines in older adults: definite harms, doubtful benefits. (In response to: Benzodiazepine use and risk of Alzheimer's disease: case-control study. Billioti de Gage, et al.). The BMJ Online [Internet]. 2014 07/07/16. Available from: http://www.bmj.com/content/349/bmj.g5205/rr/777842.
- 56. Kanter JW, Bowe WM, Baruch DE, Busch AM. Behavioral activation for depression. Treatment of Depression in Adolescents and Adults: Clinician's Guide to Evidence-Based Practice. 2011;4:113.
- 57. Farhang M, Miranda-Castillo C, Rubio M, Furtado G. Impact of mind-body interventions in older adults with mild cognitive impairment: a systematic review. Int Psychogeriatr. 2019;31(5):643-66.
- 58. Lenze EJ, Hickman S, Hershey T, Wendleton L, Ly K, Dixon D, Dore P, Wetherell JL. Mindfulness-based stress reduction for older adults with worry symptoms and co-occurring cognitive dysfunction. Int J Geriatr Psychiatry. 2014;29(10):991-1000.
- 59. Damschroder LJ, Aron DC, Keith RE, Kirsh SR, Alexander JA, Lowery JC. Fostering implementation of health services research findings into practice: a consolidated framework for advancing implementation science. Implement Sci. 2009;4:50.
- 60. Stirman SW, Baumann AA, Miller CJ. The FRAME: an expanded framework for reporting adaptations and modifications to evidence-based interventions. Implementation Science. 2019;14(1):1-10.
- 61. Creswell JW, Clark VLP. Designing and conducting mixed methods research: Sage publications; 2017.

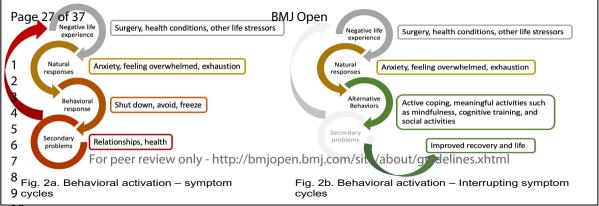
- 62. Kroenke K, Wu J, Yu Z, Bair MJ, Kean J, Stump T, Monahan PO. The patient health questionnaire anxiety and depression scale (PHQ-ADS): Initial validation in three clinical trials. Psychosomatic medicine. 2016;78(6):716.
- 63. Chen YW, HajGhanbari B, Road J, Coxson H, Camp P, Reid W. Reliability and validity of the Brief Pain Inventory in individuals with chronic obstructive pulmonary disease. European Journal of Pain. 2018;22(10):1718-26.
- 64. Cleeland C, Ryan K. Pain assessment: global use of the Brief Pain Inventory. Annals, academy of medicine, Singapore. 1994.
- 65. Lapane KL, Quilliam BJ, Benson C, Chow W, Kim M. One, two, or three? Constructs of the brief pain inventory among patients with non-cancer pain in the outpatient setting. Journal of pain and symptom management. 2014;47(2):325-33.
- 66. Song C-Y, Lin S-F, Huang C-Y, Wu H-C, Chen C-H, Hsieh C-L. Validation of the brief pain inventory in patients with low back pain. Spine. 2016;41(15):E937-E42.
- 67. Lindberg MF, Miaskowski C, Rustøen T, Rosseland LA, Paul SM, Cooper BA, Lerdal A. The impact of demographic, clinical, symptom and psychological characteristics on the trajectories of acute postoperative pain after total knee arthroplasty. Pain Medicine. 2017;18(1):124-39.
- 68. Shvartzman P, Friger M, Shani A, Barak F, Yoram C, Singer Y. Pain control in ambulatory cancer patients—can we do better? Journal of pain and symptom management. 2003;26(2):716-22.
- 69. Kapstad H, Rokne B, Stavem K. Psychometric properties of the Brief Pain Inventory among patients with osteoarthritis undergoing total hip replacement surgery. Health and quality of life outcomes. 2010;8(1):1-8.
- 70. Tittle MB, McMillan SC, Hagan S, editors. Validating the brief pain inventory for use with surgical patients with cancer. Oncology Nursing Forum; 2003.
- 71. Gjeilo KH, Stenseth R, Wahba A, Lydersen S, Klepstad P. Validation of the brief pain inventory in patients six months after cardiac surgery. Journal of pain and symptom management. 2007;34(6):648-56.
- 72. Ball LJ, Bisher GB, Birge SJ. A simple test of central processing speed: an extension of the Short Blessed Test. Journal of the American Geriatrics Society. 1999;47(11):1359-63.
- 73. Fick DM, Inouye SK, Guess J, Ngo LH, Jones RN, Saczynski JS, Marcantonio ER. Preliminary development of an ultrabrief two-item bedside test for delirium. Journal of hospital medicine. 2015;10(10):645-50.
- 74. Marcantonio ER, Ngo LH, O'Connor M, Jones RN, Crane PK, Metzger ED, Inouye SK. 3D-CAM: derivation and validation of a 3-minute diagnostic interview for CAM-defined delirium: a cross-sectional diagnostic test study. Annals of internal medicine. 2014;161(8):554-61.
- 75. Carroll C, Patterson M, Wood S, Booth A, Rick J, Balain S. A conceptual framework for implementation fidelity. Implementation Science. 2007;2(1):40.

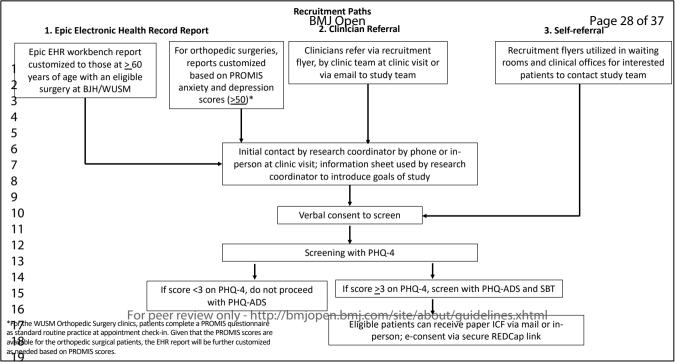
- 76. Kanter JW, Mulick PS, Busch AM, Berlin KS, Martell CR. The Behavioral Activation for Depression Scale (BADS): psychometric properties and factor structure. Journal of Psychopathology and Behavioral Assessment. 2007;29(3):191.
- 77. Weiner BJ, Lewis CC, Stanick C, Powell BJ, Dorsey CN, Clary AS, Boynton MH, Halko HJIS. Psychometric assessment of three newly developed implementation outcome measures. 2017;12(1):108.
- 78. Shortell SM, Zazzali JL, Burns LR, Alexander JA, Gillies RR, Budetti PP, Waters TM, Zuckerman HS. Implementing evidence-based medicine: the role of market pressures, compensation incentives, and culture in physician organizations. Medical care. 2001:162-178.
- 79. Ritchie J, Lewis J. Qualitative research practice: a guide for social science students and researchers. London: Sage Publications; 2003.
- 80. King A, Bartley J, Johanson DL, Broadbent E. Components of preoperative anxiety: a qualitative study. Journal of health psychology. 2019;24(13):1897-908.

Figure Legend

- Figure 1 Adaptation process of the perioperative mental health (PMH) intervention bundle.
- Figure 2 Behavioral activation model for the perioperative setting.
- Figure 3 Patient recruitment paths.







APPENDIX A Behavioral Activation Standard Operating Procedure (SOP)

Center for Perioperative Mental Health Intervention: Behavioral Activation

Behavioral Activation (BA) is a flexible, patient-centered treatment. The Perioperative Wellness Partner (study interventionist) supports the patient in engaging in activities of the patient's choice to promote their mental and physical wellness.

Behavioral Activation will be practiced according to *Behavioral Activation for Depression* by Jonathan W. Kanter et al, in Treatment of Depression in Adolescents and Adults, copyright 2011.

Sessions will occur via zoom, telephone, or in person, per patient preference. Location of sessions will be documented.

Sessions will begin no more than 30 days prior to scheduled surgery aiming for approximately 2 preoperative sessions. When the time between consent and surgery is less than 2 weeks, attempt 1 BA session or brief introductory contact prior to surgery. Sessions will conclude approximately 90 days post-operative, aiming for participants to receive approximately 8-10 BA sessions. Sessions will typically occur every two weeks but frequency can be increased to weekly to achieve 8-10 total sessions and per patient needs, preference, and treatment goals. The duration is anticipated to be approximately 40 minutes per session, but can be adjusted between 20 and 60 minutes depending on patient needs and treatment goals. Session duration will be documented.

Core components are summarized below:

Personalized Rationale: The Perioperative Wellness Partner will develop a personalized rationale to ensure each patient understands how Behavioral Activation could be helpful for them:

- 1. Assess and discuss **negative life experiences** (including the upcoming surgery, and any other difficult circumstances). For context and to build upon strengths, assess and discuss **positive life experiences** (what's been going well lately).
- 2. Assess and discuss **emotional and behavioral responses** (what are they doing, not doing, doing more of, doing less of in response to the negative life experiences? Are those responses causing any problems?)
- 3. **Validate** emotional and behavioral responses as natural, normal, common.
- 4. Discuss **symptom cycles** and how behavioral responses can perpetuate problems. This is the idea that our natural behavioral responses to a problem or symptom can sometimes make the problem worse, or cause other problems.
- 5. Explain the goal of BA: **activation as an alternative** to the patient's behavioral responses. Changing what we do can change how we feel and think, even in difficult circumstances.
- 6. Seek feedback and verify understanding of the intervention rationale
- 7. Discuss interventionist role to coach, guide, and help think of strategies, acknowledging that there will be challenges.
- 8. Throughout use the patient's language instead of jargon to discuss problems, responses, and symptoms.

Assessment: conduct a concentrated, detailed assessment early in the treatment process.

1. Values and long term goals: find out what matters to the patient, what their aspirations are.

2. Targets for meaningful activities:

Typically in BA, reinforcing activities – ones that are rewarding, pleasurable, meaningful and/or that provide a sense of productivity or accomplishment. Another way to identify target activities is to ask about personally important activities that the patient has discontinued or is doing less frequently than in the past. These targets may be applicable in the perioperative setting. Targets for activities that may be particularly helpful in the perioperative setting include:

- Activities that bring a sense of normalcy and help restore sense of identity
- Activities that distract from unproductive worry or rumination
- Activities that help with physically preparing or recovering from surgery
- Activities that promote social connection
- Activities that are cognitively engaging
- 3. **How activities affect mood**: gathering details on how the patient's real-life day-to-day activities impact their mood.
- 4. **Avoidance:** assessing whether there are things the patient has been avoiding; and whether there are activities that serve as an escape or distraction from difficult feelings or activities.
- 5. **Routine and routine disruptions:** learning about the patient's current and ideal daily routine (sleep-wake, hygiene, eating habits, physical activity, work and/or chores) and any disruptions affecting their normal routines and the reasons for disruptions. Even in the absence of routine disruption pre-operatively, it is helpful to revisit post-operatively to assist in returning to healthy daily routines.
- 6. **Current psychosocial stressors**: assess whether there are major current psychosocial stressors impacting patient's recovery, function, and ability to carry out activity scheduling goals (e.g., acute grief, financial difficulties, problematic living situation, fraught relationship with primary caregiver). Always maintain focus on actions the patient can take even in difficult circumstances.

Activity Scheduling: collaborative process between the patient and Perioperative Wellness Partner to plan for helpful activities. Activity scheduling is concrete and considers the difficulty of the task in the context of the patient's life, including any acute or chronic physical limitations.

- 1. Collaboratively **identify activities** to work on
- 2. **Consider difficulty** of activity in the current context and break tasks into smaller parts if needed
- 3. Schedule at least one activity concretely (what, where, when, with whom)
- 4. **Problem solve** any obstacles to activity completion

Pre-Operative Period: Ideally, both Behavioral Activation and Medication Optimization will begin before surgery. This time can be used for assessment and learning the process of activity scheduling.

- 1. Assess emotional and behavioral responses
- 2. Validate emotional and behavioral responses as natural, normal, common
- 3. Assess patient's **primary concern** and goals
- 4. **Activity scheduling:** They should be actions that are the most important for the patient right now, not something extra or additional. Activity scheduling can include a blend of activities that focus on:
 - Feeling prepared for surgery

- Improving physical or emotional well-being
- Coping with anxiety and uncertainty
- Establishing habits to continue after surgery.
- 5. Assist with **problem-solving** and helping patients communicate with medical team as needed Operative Period: Hospitalization for surgery is very disruptive for patients and their families. BA during this period should continue to be concrete, realistic, and take into account the patient's current circumstances.
 - 1. Assess emotional and behavioral responses
 - 2. **Validate** emotional and behavioral responses as natural, normal, common
 - 3. Assess patient's **primary concern** and goals
 - 4. Assist with problem-solving with the patient and family and assist in communicating with their inpatient and transitional provider team if needed
 - 5. **Activity scheduling:** should be compatible with treatment goals from other disciplines and should be able to be safely performed by the patient. They should be actions that are the most important for the patient right now, not something extra or additional.

Post-Operative Period: Behavioral Activation at this time should assist the patient in their individual recovery, returning to meaningful activities, and in restoring their sense of self. The interventionist should be aware of the patient's discharge instructions, restrictions, and need for follow-up care.

- 1. Assess emotional and behavioral responses
- 2. Validate emotional and behavioral responses as natural, normal, common.
- 3. Assess patient's **primary concern** and goals
- 4. If there are **treatment goals from other disciplines** that are important for the patient's recovery but aren't being implemented by the patient (e.g., attending physical therapy), the interventionist should discuss this with the patient:
 - Assess and problem-solve barriers
 - Clarify misunderstandings
 - Frame the importance of the treatment in the context of the patient's long-term goals and values.
- 5. **Activity scheduling**: should continue to be collaborative and focused on the patient's long-term goals and values. Activity scheduling can include a blend of activities that focus on:
 - physical recovery
 - returning to previous functioning
 - promotion of psychological well-being.

Addressing Barriers: Through the duration of the intervention, the Perioperative Wellness Partner should assist the patient in anticipating and responding to barriers. Below is a listing of types of barriers and potential solutions.

Barrier Type	Potential Solutions	
Antecedent failure	- Reminders	
Not remembering at all, or not remembering	- Arranging the environment	
at the right place and time.		
Skills deficit	- Facilitate learning experiences for needed skills.	
Lacking the skills or knowledge that are	Schedule and monitor the learning activities.	
needed to enact the behavior	- If problem-solving presents as a skills deficit,	
	structured problem-solving can be done in session.	
Social skills deficit	BA sessions can incorporate social skills training,	
Lacking social or communication skills that	including instruction, modeling, role-playing, and	
are needed to enact the behavior	assigning real-world practice.	

Extrinsic contingency issue	- Premack's Principle: Reinforce a less rewarding
Occurs when the desired behavior is not	behavior by engaging in a more enjoyable behavior
reinforcing, perhaps because of the behavior	afterwards.
itself or the patient's environment.	- In the short term, an arbitrary reward can be used.
Intrinsic contingency issue	- Assist to identify avoidance triggers and patterns.
Occurs when the patient avoids the desired	- Validate the emotional response and avoidance as
behavior because of the emotions that it	normal.
causes.	- Discuss that while negative emotions may make it
	harder to engage in the desired behavior, they
	probably don't make it impossible. Discuss acting,
	even while experiencing negative emotions.
	- Connect the activity to the patient's goals and
	values.
	- Schedule concretely and break task down into
	manageable chunks.
Pain and/or fatigue	- Discuss pain and fatigue symptom cycles as they
Physical pain and fatigue are common in	relate to the patient's experience.
medically ill surgical patients. Pain and	- Discuss activity - rest cycle (pacing) as an
fatigue may be caused the surgery,	alternative: alternating planned activity with
anesthesia, and co-morbid medical	regular rest periods. Keep track of activity and rest
conditions. Anxiety, depression, and stress	periods and the impact on pain and fatigue levels.
also contribute to pain and fatigue.	
Overexertion and inactivity can both	
exacerbate pain and fatigue, so achieving a	

Intervention Conclusion: The study intervention is time-limited, and ends after approximately 90 days post-operatively.

- 1. Assist the patient in identifying other supports and resources that will continue past the study period.
- 2. Review progress and discuss what practices the patient would like to 'keep,' and address any barriers to doing so.
- 3. Assess need for ongoing mental health treatment and assist with referrals.

balance of rest and activity is crucial.

APPENDIX B Medication Optimization Standard Operating Procedure (SOP)

Center for Perioperative Mental Health Intervention: Medication Optimization

Part A: Initial Medication Review/Letter to Primary Provider

<u>Step 1</u>: Complete detailed review of patient's home medications: For each medication, determine the indication, the duration of use, the dose, and frequency. Ask follow-up questions as needed to: Confirm compliance of each medication. Assess history of any dose modifications and patient's perceived impact. Make sure to specifically ask for any over-the-counter medications or supplements, as well any as-needed medications.

Step 2: Evaluate the patient's home medications for any of the medications on the list below. Included on the list are medications that may be harmful for older adults and are therefore eligible for deprescribing. These medications can cause decreased energy, cognitive impairment, and increased fall risk.

MEDICATIONS WIT	TH ANTICHOLINERGIC PROPERTIES: typically, these can be stopped
abruptly	
Generic	<u>Brand</u>
Amitriptyline	Elavil
Atropine	
Benztropine	Cogentin
Chlorpheniramine*	Actifed, Allergy & Congestion Relief, Chlor-Trimeton, Codeprex, Efidac-24
	Chlorpheniramine
Cimetidine	Tagamet
Cyclobenzaprine	Amrix, Fexmid, Flexeril
Cyproheptadine	Periactin
Dexchlorpheniramine	
Dicyclomine	Bentyl
Diphenhydramine*	Advil PM, Aleve PM, Bayer PM, Benadryl, Excedrin PM, Nytol, Simply
	Sleep, Sominex, Tylenol PM, Unisom
Diphenoxylate	Lomotil
Doxepin	Adapin, Silenor, Sinequan
Fesoterodine	Toviaz
Hydroxyzine	Atarax, Vistaril
Hyoscyamine	Anaspaz, Levbid, Levsin, Levsinex, NuLev
Imipramine	Tofranil
Meclizine	Antivert, Bonine
Orphenadrine	Norflex
Oxybutynin	Ditropan, Oxytrol
Prochlorperazine	Compazine
Promethazine	Phenergan
Pseudoephedrine	Aprodine
HCl/Triprolidine HCl	
Scopolamine	Transderm Scop
Tolterodine	Detrol
SEDATIVES - BENZ	ODIAZEPINES: may need tapering unless low-dose/intermittent

Generic	Brand
Alprazolam	Xanax
Chlordiazepoxide	Librium
Clonazepam	Klonopin
Diazepam	Valium
Estazolam	Prosom
Lorazepam	Ativan
Oxazepam	Serax
Triazolam	Halcion
Temazepam	Restoril, Normison, Planum, Tenox, Temaze
NONBENZODIAZEPI	NE "Z-DRUGS" SEDATIVES: may need tapering unless low-
dose/intermittent	
<u>Generic</u>	Brand
Eszopiclone	Lunesta
Zolpidem	Ambien

^{*} Almost all OTC sleep and cold/flu medications contain one of these. Patients will not likely know these ingredients. Find out if they take OTC sleep/cold medicine and recommend stopping it.

<u>Step 3</u>: Evaluate the patient's home medications for antidepressants eligible for dose escalation. Compare each antidepressant medication dosage to therapeutic dose ranges listed in the Lexicomp database. If a patient's medication dosage is <u>below</u> the therapeutic dose range, make a note on the patient's medication list. Common examples include:

- Citalopram: increase to 20mg if dose less than 20mg.
- Escitalopram: increase to 10mg if dose less than 10mg.
- Sertraline: increase to 50mg if dose less than 50mg.
- Fluoxetine: increase to 20mg if dose less than 20mg.
- Paroxetine: increase to 20mg if dose less than 20mg.
- Duloxetine: increase to 60mg if dose less than 60mg.
- Venlafaxine: increase to 150mg if dose less than 150mg.
- Vilazodone: titrate (by 10mg/week) to 40mg if dose less than 40mg.
- Bupropion: increase total daily dose to 300mg if total daily dose is less than 300mg.

<u>Step 4</u>: If the patient is taking a medication eligible for deprescribing: (a) explain why it may be harmful and get more clarification, if necessary, about reason for taking. (b) Find out (ask the patient) if they've noticed any problems with gait, cognition, or sedation or confusion. (c) Ask if the patient has any concerns about stopping the medication (e.g., benzodiazepines). (d) Get feedback from the patient (eg, willingness to stop). (e) Tell the patient you will discuss with the medication optimization team and return with official recommendations.(f) Find out who prescribes the medication and get buy-in to contact the patient's PCP (and/or the prescriber of the medication).

"Oxybutynin causes fatigue and cognitive problems in older people. Have you noticed any problems with your concentration, energy, or balance?" "You told me you take it for your bladder—do you think it's helping?" "You will think more clearly, have more energy, and have better balance if you stop it or switch to a different medication that isn't bad for your brain." "What do you think? [if in doubt, ask directly: "would you be willing to stop or switch this

medication?]" "I will discuss with the medication optimization team and let you know what they recommend. Is it ok with you if we contact your doctor to discuss these changes?"

<u>Step 5</u>: If the patient is taking an antidepressants eligible for dose escalation: (a) Explain that the dose of their medication may be more helpful for improving their mood and anxiety if taken at a higher dose. (b) Ask if they have ever tried taking it at a higher dose and whether they had any side effects or improvements. (c) Ask if they would have any concerns with increasing the dose. (e) Tell the patient you will discuss with the medication optimization team and return with official recommendations.(f) Get buy-in to contact the patient's PCP (and/or the prescriber of the medication).

"I see that you are taking 75mg of venlafaxine each day, and continue to have anxiety and a low mood. Venlafaxine works better to manage those symptoms when it is taken at a higher dose, 150mg. Have you ever taken venlafaxine at a dose higher than 75mg? Would you have any concerns with trying a higher dose to provide better management of your mood and anxiety? I will discuss with the medication optimization team and let you know what they recommend. Is it ok with you if we contact your doctor to discuss these changes?"

Step 6: Email medication list to the medication optimization contact (regardless of whether the patient appears to have any medications that are eligible for optimizing). Give any necessary details about patient experience, issues with medication compliance, resistance to stopping certain meds, perceived effectiveness, etc. Note any differences from their medication list in Epic.

<u>Step 7</u>: Upon receiving instructions from the medication optimization contact, contact the patient's relevant physician (PCP in most cases) via Epic. For providers outside the WU/BJC Epic instance, a letter will be sent via fax with a call to the office to confirm receipt.

Step 8: Communicate recommendations for medication optimization to the patient:

- 1) "As we discussed, your medications can have a huge impact on your energy, fall risk, and brain function. Our expert in medications in older adults has reviewed your list of medications and recommends stopping the Oxybutynin because it causes problems in older people. If you stop it, you will think more clearly, have more energy, and have better balance. We contacted your doctor and they are on board with this plan"
- 2) "You told me that you don't think the Oxybutynin is helping very much anyway, so you can just stop it immediately. If you notice bladder problems after stopping it, you can try taking a non-toxic alternative."
- 3) "Does this plan make sense to you? Do you have any questions?"
- 4) "Great, stopping the Oxybutynin will definitely help your energy and thinking. That'll help you towards your goal of going on evening walks with your wife."

Part B: Following Up with the Patient Throughout the CPMH Intervention

Phone calls:

- Use each phone call to keep an updated list of meds: "Have you had any changes to your medications since we spoke last?"
- If new meds have been added, check new meds against the list of medications eligible for medication optimization. If the patient is on a medication from the medication optimization list, then go through Step 3 above with the patient, then send update to Medication Optimization team.

Home visits:


- Home visits are not required, but if they occur, they provide a good opportunity to compare the
 medication list to the actual medication bottles the patient has at home. Confirm that our original
 list is correct.
- If there are changes, check new meds against the list of medications eligible for medication optimization. Send update to medication optimization team if necessary.
- Ask if they've noticed any changes since the medication was stopped.

"When you were in the hospital, you stopped taking oxybutynin because it causes fatigue and worsens memory. Since then, have you noticed any improvement in your energy or thinking?"

(If person responds yes, then make sure to respond positively and link this to their goals, eg "Great – your energy is improved! You're closer to your goal of taking walks with your wife in the evening!"

If the person responds no, then still say: "That's ok – people don't always notice these improvements. But I can guarantee you, since you stopped this medication, your brain is working better.")

Also use a Progress Tracker graph to show the progress made by this medication optimization.
 See the example below.



Part C: Post-operative Check for Resuming Antidepressant Treatment

- Check the patient's MAR in Epic appx 24 hours post-operatively to assess whether the patient's antidepressant treatment was held for surgery. If it was held, check to see if it has been re-started.
- Current guidelines and practice indicate the discontinuation risks are worse and more likely than potential impact of SSRIs/SNRIs on bleeding. Patients whose antidepressants are not resumed risk relapse in depression within 2-6 weeks.
- In the event that a held antidepressant is not re-started post-operatively, CPMH pharmacists will contact the patient's unit pharmacist.



BMJ Open

A Perioperative Mental Health Intervention Bundle for Older Surgical Patients: Protocol for an Intervention Development and Feasibility Study

Journal:	BMJ Open
Manuscript ID	bmjopen-2022-062398.R2
Article Type:	Protocol
Date Submitted by the Author:	03-Aug-2022
Complete List of Authors:	Abraham, Joanna; Washington University in St Louis School of Medicine, Department of Anesthesiology Holzer, Katherine; Washington University in St Louis School of Medicine, Department of Anesthesiology Lenard, Emily; Washington University in St Louis School of Medicine, Department of Psychiatry Freedland, Kenneth E; Washington University in St Louis, Department of Psychiatry Tellor Pennington, Bethany; Washington University in St Louis School of Medicine, Department of Anesthesiology Wolfe, Rachel; Barnes-Jewish Hospital, Department of Pharmacy Cordner, Theresa; Washington University in St Louis School of Medicine, Department of Anesthesiology Baumann, Ana; Washington University in St Louis School of Medicine, Department of Surgery Politi, Mary; Washington University in St Louis School of Medicine, Department of Surgery Avidan, Michael; Washington University in St Louis School of Medicine, Anesthesiology Lenze, Eric; Washington University in St Louis School of Medicine
Primary Subject Heading :	Mental health
Secondary Subject Heading:	Geriatric medicine, Surgery
Keywords:	MENTAL HEALTH, GERIATRIC MEDICINE, SURGERY



A Perioperative Mental Health Intervention Bundle for Older Surgical Patients: Protocol for an Intervention Development and Feasibility Study

^{1,2}Joanna Abraham*, ¹Katherine J. Holzer*, ³Emily M. Lenard, ³Kenneth E. Freedland, ¹Bethany R. Tellor Pennington, ⁴Rachel C. Wolfe, ¹Theresa A. Cordner, ⁵Ana A. Baumann, ⁵Mary C. Politi, ¹Michael S. Avidan, ³Eric J. Lenze

¹Department of Anesthesiology, Washington University School of Medicine, St. Louis, Missouri, USA

²Institute for Informatics, Washington University School of Medicine, St. Louis, Missouri, USA

³Department of Psychiatry, Washington University School of Medicine, St. Louis, Missouri, USA

⁴Department of Pharmacy, Barnes-Jewish Hospital, St. Louis, Missouri, USA

⁵Department of Surgery, Washington University School of Medicine, St. Louis, Missouri, USA

*Equal authorship

Corresponding Author

Joanna Abraham, PhD
Washington University School of Medicine
660 South Euclid, Campus Box 8054
St. Louis, M0 63110
joannaa@wustl.edu
314-362-5129

Keywords: Mental Health, Older Patients, Surgeries, Behavioral Activation, Medication Optimization,

Implementation

Total Words: 4133

Figures: 3

Tables: 3

Journal: BMJ Open

ABSTRACT

Introduction: The perioperative period is high-risk for older adults. Depression and anxiety are common perioperative problems, frequently co-existing with cognitive impairment. Older patients with these conditions are more likely than younger patients to experience postoperative delirium, long hospital stays, poor quality of life, and rehospitalization. These experiences can, in turn, exacerbate anxiety and depressive symptoms. Despite these risks, little is known about how to treat perioperative anxiety and depression among older adults.

Methods and analysis: We designed a feasibility study of a perioperative mental health intervention bundle to improve perioperative mental health, specifically depression and anxiety. The overarching goals of this study are two-fold: first, to adapt and refine an intervention bundle comprised of behavioral activation and medication optimization to meet the needs of older adults within three surgical patient populations (i.e., orthopedic, oncologic, and cardiac); and second, to test the feasibility of study procedures and intervention bundle implementation. Quantitative data on clinical outcomes such as depression, anxiety, quality of life, delirium, falls, length of stay, hospitalization, and pain will be collected and tabulated for descriptive purposes. A hybrid inductive-deductive thematic approach will be employed to analyze qualitative feedback from key stakeholders.

Ethics and dissemination: The study received approval from the Washington University Institutional Review Board. Results of this study will be presented in peer-reviewed journals, at professional conferences, and to our perioperative mental health advisory board.

Strengths and limitations:

- This perioperative mental health intervention bundle comprised of behavioral activation and
 medication optimization will be the first of its kind focused on improving cognitive and mental
 health of older patients who undergo surgery and manage their symptoms of depression and
 anxiety along the perioperative continuum.
- This study will iteratively adapt, and test the feasibility of implementing a patient-centered
 perioperative mental health intervention bundle with psychological and pharmacological
 optimization components.
- Our approach will provide feasibility data on whether we can (i) enroll patients, (ii) collect and refine data collection methods, (iii) implement the intervention bundle within the perioperative

context, (iv) tailor the intervention bundle for the three surgical cohorts, and (v) determine whether a future randomized effectiveness-implementation trial of the intervention bundle in the perioperative setting is feasible.

Trial Registration number: NCT05110690



INTRODUCTION

Americans undergo an average of nine surgeries in their lifetime.¹ Over 51 million surgeries are performed in the United States each year, with older adults representing approximately half of all surgical patients.² The perioperative period - encompassing preoperative (before surgery), intraoperative (during surgery), and postoperative (after surgery) phases - is a high-risk and vulnerable time for older patients. Older patients are at increased risk for postoperative morbidity and mortality compared to younger adults.³⁻¹⁰ Anxiety and depression in older surgical patients increase the risk of postoperative complications, including short-term functional dependence and falls,¹¹ postoperative delirium,¹² opioid misuse,^{13,14} decreased quality-of-life,¹⁵ and readmission. A meta-analysis of over 200,000 patients undergoing cardiac surgery revealed significantly increased mortality risk among individuals with perioperative depression and anxiety.¹⁶

There have been efforts to reduce perioperative risks in older adults by optimizing physical health prior to surgery (prehabilitation), implementing protocolized pathways during the surgical hospitalization, and also promoting postoperative rehabilitation (e.g., enhanced recovery). However, no corresponding perioperative interventions have been developed to address cognitive and mental health and well-being. In other words, we lack effective interventions tailored for older surgical patients, in spite of the high prevalence of depression and anxiety in this population,¹⁷ frequent co-occurring cognitive impairment, and detrimental impact on surgical recovery.¹⁸

In our prior needs assessment interview study with older surgical adults diagnosed with anxiety and depression and their treating clinicians, ¹⁸ we found that older surgical patients had varying care experiences, depending on their symptoms in the perioperative setting. Fear and uncertainty leading into the surgery, and poor management of their depression and anxiety medications postoperatively were of key concern. Clinicians treating this population similarly noted that patients have a fear of surgery, experience acute pain, can suffer from postoperative neurocognitive disorders. They were also worried that central nervous system (CNS)-active medications could worsen outcomes, yet many patients reported taking these medications at a sub-therapeutic dose of medications for mental health, suggesting a need to optimize their dosage. However, clinicians reported concerns that stopping these medications could lead to withdrawal symptoms, but maintaining them could worsen their cognitive and mental health impairment.

Patients and clinician stakeholders emphasized the need for a perioperative intervention bundle to address these issues and argued for a bundle encompassing psychological components that are behavioral, simple, interactive, and engaging, and pharmacotherapy components that can minimize the risk of psychiatric medication withdrawal symptoms and improper dosages during perioperative care. They also recommended that such a mental health intervention bundle would be effective if it started preoperatively to assist with preparation for surgery and continued postoperatively to enhance recovery after surgery.¹⁸

Researchers have examined the use of counseling, cognitive behavior therapy, and other psychological treatments (e.g., relaxation, mindfulness, supportive therapy) to promote the mental wellbeing of younger surgical patients. ¹⁹⁻²¹ For example, Li and colleagues²⁰ found that a psychological intervention provided to patients with cancer throughout the perioperative period was associated with decreased depressive symptoms and anxiety postoperatively. Similarly, research with patients undergoing orthopedic surgery suggests that perioperative psychological education and counseling improved both psychological function, ^{21,22} as well as physical function. ²¹ In addition, studies suggest that a combination of pharmacological and psychotherapy is more effective at treating anxiety and depression in older adults than monotherapy, ²³⁻²⁸ and may be considered more acceptable to older adults, ²⁵ suggesting the need for an intervention bundle that combines psychotherapeutic and pharmacological treatment. Older adults often take many medications, and in the perioperative period, there is heightened risk of adverse drug reactions and drug-drug interactions. ²⁹ Medication optimization and deprescription can help with reduction or elimination of potentially inappropriate medications (such as benzodiazepines), in conjunction with appropriate antidepressant dosing and continuation across outpatient and inpatient care transitions.

Our team has previously demonstrated the effectiveness of cognitive behavioral therapy (CBT) and behavioral activation for depression in medically ill populations,³⁰⁻³⁵ and for anxious older adults with comorbid depression;²⁸ and also of medication optimization and deprescription for older adults³⁶ in the perioperative setting.³⁷ Informed by our prior work (*see* Table 1 for features, clinical evidence, and rationale), we propose to develop a perioperative mental health intervention bundle (*hereafter referred to as the intervention bundle*) encompassing two integrated components - behavioral activation (psychotherapy), and medication optimization and deprescription (pharmacotherapy) for older surgical patients with anxiety and depression.

Developing the Intervention Bundle: Adaptation Process Prior to Feasibility Evaluation

In preparation for this study, we organized an internal advisory board (IAB), comprised of older surgical patients, their caregivers, clinicians and researchers, to propose initial adaptations to the intervention bundle, informed by a collaborative planning approach. This approach integrates community-based participatory research with intervention mapping to guide intervention planning, implementation and evaluation. ^{38,39} Intervention mapping is a step-by-step process that uses activities (e.g., group discussions) and tools (e.g., logic models) to develop a roadmap to inform the adaptation and implementation of interventions, and has been used in a range of interventions and health issues.⁴⁰ The IAB members participated in three workshop sessions, which provided us with an interactive forum to garner their perspectives and experiences with mental healthcare management and its impact on preparation before surgery and recovery after surgery. The sessions were moderated by an experienced qualitative researcher and focused on two key goals: (1) ascertain needs and design requirements for an intervention bundle to address the barriers associated with effective perioperative mental healthcare management; and (2) suggest modifications to an intervention bundle to align with older surgical patient care pathways. We also held weekly meetings with interventionists including social workers, pharmacists, psychiatrists, and behavioral scientists to refine and adapt the intervention bundle, based on the IAB input such that our bundle components integrates within the perioperative context and address needs of older adults. Transcripts of these sessions and the weekly meetings were thematically analyzed to inform our pre-implementation adaptations to ensure effectiveness, feasibility, acceptability and overall satisfaction of the intervention bundle.

Findings from this work pointed to three major design requirements and adaptations: *First*, the intervention bundle be initiated prior to surgery and continued after surgery to cover two phases (see Figure 1): preoperative – focusing on *improving patient preparedness* for surgery, and postoperative – focusing on *enhancing recovery* (*see* section on components of the intervention bundle; Appendices A and B for the detailed SOPs). *Second*, the term, medication optimization was suggested for the pharmacological component. *Third*, the term, perioperative wellness partner was formulated to refer to interventionists.

[Insert Figure 1: Adaptation process of the perioperative mental health (PMH) intervention bundle]

Interventionists

The interventionists, referred to as perioperative wellness partners are Masters-level clinicians trained in Behavioral Activation using the material developed by Puspitasari and colleagues.⁴¹ They will deliver the intervention bundle with oversight from study team members with knowledge in both medications and systems of care for perioperative management, including pharmacists, a psychologist, a geriatric psychiatrist, and a licensed clinical social worker.

Table 1. Details on adapted perioperative mental health bundle components.

Intervention Bundle	Behavioral Activation	Medication Optimization	
Target	Patients	Clinicians and Patients	
Interventionist	Perioperative wellness partner	Perioperative wellness partner follows an algorithm for medication optimization and works alongside with pharmacists and a geriatric psychiatrist	
Description	A behavioral intervention helping depressed and anxious patients by engaging them in reinforcing activities or activities that are meaningful and guided by their personal values. ⁴²	A pharmacologic intervention to adjust suboptimal doses of antidepressants, ensure continuation of antidepressants during transitions of care, and deprescribe medications that are harmful to older adults. 43,44	
Features	Flexible component of cognitive behavior therapy (CBT) and standalone treatment in which the therapist helps a patient generate a list of pleasant, reinforcing activities, and co-creates action plans. Patient-centered treatment, in which the patient chooses the modality (i.e. which activities to engage in).	Medication optimization consists of a simple set of principles: identify the patient's likely need for a medication adjustment, advise their provider to make the adjustment, and assess response ^{29,45,46} Additionally, it involves a review of current medications (including over the counter) for those that are eligible for deprescribing, including strong centrally-acting anticholinergic and antihistaminergic drugs and benzodiazepines.	
Rationale for including	Comparative efficacy and non- inferiority trials have shown that behavioral activation is about as effective as comprehensive CBT and it can be delivered by less highly-trained staff. Trials in medically ill patients have emphasized behavioral activation because it complements medically indicated physical activation and exercise goals, and it is feasible and acceptable 47	Medication optimization is a cardinal rule in treatment guidelines for depression. 48 Antidepressants are often prescribed at subtherapeutic doses and then not adjusted for response. 49 Suboptimal dosing is a main reason for these drugs' low effectiveness in the real world 50 Strong centrally-acting anticholinergic and antihistaminergic drugs and benzodiazepines are "low-hanging fruit" for deprescribing as their harms outweigh benefits. 51 They are harmful perioperatively, increasing falls and delirium 52-55	

Core active components	 Personalized Rationale Identification Values and Goals Assessment Activity Scheduling Activity Monitoring 	 Review of medication list by wellness partner on 1st visit prior to surgery Determine the indication, duration of use, dose, and frequency of the medications of interest Evaluate each medication's eligibility for optimization or deprescription Discuss with medication optimization team Get buy-in from patient to contact initial prescriber Communicate recommendations to the patient Weekly review of any new medications Ensure that any medication optimization changes are reconciled during transitions of care and that the agreed-upon changes are implemented both pre-operatively and post-operatively
Modifiable components	 Selected behavioral activation activities: depending on patient needs and preferences Timing: Preoperative and postoperative phases Format: 1:1 session inperson/telephone/online Duration: 20-30 minutes Frequency: 1-4 (presurgery); 2-12 (postsurgery) Setting: Home (telephone/online) and hospital 	 Timing: Preoperative and postoperative phases (start as early as possible). While in-hospital, the pharmacy team coordinates with the hospital team to ensure that medication changes that were introduced preoperatively are maintained in-house and that no new inappropriate medications are initiated Format: 1:1 session in-person/telephone/online; then contact with the clinicians Duration: 5 min Frequency: 1-4 (pre); 2-12 (post) Setting: Home (telephone/online) and hospital

Components of the Intervention Bundle

Behavioral Activation

Figure 2 presents a model of behavioral activation for surgery. Behavioral activation will be practiced according to Kanter's *Behavioral Activation for Depression*. ⁵⁶ Behavioral activation as the core

intervention allows for uniformity across participants, yet enough flexibility for the actual components of behavioral activation to be individually adapted based on patient preferences. In addition to the core components of behavioral activation (Table 1), study participants in collaboration with their perioperative wellness partner will be able to adapt the intervention by choosing activities, per their preference, with demonstrated benefit in improving depression and anxiety symptoms in older surgical patients.^{57,58} The behavioral activation process will be guided by the BA SOP (Appendix A) which will be adapted and calibrated as needed during the feasibility study.

[Insert Figure 2: Behavioral activation model for the perioperative setting.]

Medication Optimization

Patient antidepressant medications will be reviewed with the patient by the perioperative wellness partner, and based on the decision algorithm, are *optimized* by our study team of interventionists including a psychiatrist, psychologist, and pharmacists. The medication optimization process will be guided by the MO SOP (Appendix B) which will be adapted as needed during the feasibility study.

In this paper, we present a protocol for a prospective study to further adapt, and test the feasibility of implementing our intervention bundle to reduce anxiety and depressive symptoms in older surgical patients undergoing cardiac, oncologic and orthopedic surgeries at a large academic medical center. Towards this end, we will use frameworks from implementation science to capture the nuances and complexities unique to each patient population/setting that will inform our adaptation and implementation of the mental health intervention bundle. The Consolidated Framework for Implementation Research (CFIR)⁵⁹ is a well-operationalized, multi-level determination framework derived from theory that will help us identify the determinants (i.e., barriers and facilitators) that affect the implementation process across the three settings and populations. The framework has 39 constructs across five domains: intervention characteristics, inner setting, outer setting, characteristics of individuals, and implementation process, which help elucidate the context and factors that affect implementation and intervention bundle evaluation. The Framework for Reporting Adaptations and Modifications-Expanded (FRAME)⁶⁰ will allow us to systematically track all adaptations to the flexible components of the intervention bundle to ensure the feasibility, fit and relevance in older surgical patients, without compromising its core components.

Study Objectives

The study objectives are summarized below:

- 1. Examine the feasibility of implementing a patient-centered intervention bundle for older surgical patients with clinically significant symptoms of depression and/or anxiety.
- 2. Iteratively test and adapt the intervention bundle and the implementation plan to make it patient-centered, in response to the needs/demands of older surgical patients with clinically significant symptoms of depression and/or anxiety along the preoperative and postoperative phases.
- 3. Identify multiple stakeholder perspectives and experiences with the intervention bundle with specific emphasis on its implementation barriers, enablers, and implementation strategies to ensure its reach, uptake and sustainability in perioperative settings.
- 4. Demonstrate the fidelity, acceptability and appropriateness of the intervention bundle delivery for older surgical patients with clinically significant symptoms of depression and/or anxiety.
- 5. Assess the feasibility of study procedures including patient recruitment, screening, outcome assessments and intervention materials for older patients.

Following this study, we will evaluate the effectiveness and implementation potential of our adapted intervention bundle using a randomized controlled trial.

METHODS

Study design and approach

A mixed methods (Quant+Qual) approach supported by a parallel convergent study design will be followed- this will allow us to collect quantitative and qualitative data simultaneously and merge the data in order to compare and interpret together. Quantitative data on anxiety and depression, quality of life, in-hospital delirium incidence, post-discharge falls, medications, length of stay, all-cause rehospitalization, pain, patient experience, and shared decision-making will be collected. Qualitative surveys and interviews will help us to assess participants' feedback and experiences about factors affecting implementation and use of the bundle.

Study participants and recruitment procedure

Patient participants include older adults undergoing cardiac, orthopedic or oncology surgery receiving treatment at a large teaching hospital serving a catchment area including both urban and rural patients in a Midwest state in the US. We will also invite their caregivers to participate in this study. Table 2

provides information about the expected enrollment numbers, inclusion criteria, and exclusion criteria of participants.

Table 2. Enrollment, inclusion criteria, and exclusion criteria by type of participant.

*Patients must meet all eligibility criteria to participate. **Patients may meet any one or more of the exclusion criteria to become ineligible to participate.

Participant	Expected	Inclusion Criteria	Exclusion Criteria**
Type	Enrollment		
Patients	8-10 cardiac surgery patients 8-10 orthopedic surgery patients 8-10 oncologic surgery patients	 ≥60 years of age on the day of surgery Scheduled major orthopedic surgery, or major surgical resection of a thoracic or abdominal malignancy, or major cardiac procedure Clinically significant depression or anxiety symptoms screened by the Patient Health Questionnaire Anxiety and Depression Scale⁶² ≥10* 	 Estimated life expectancy < 12 months Unable to read, speak, and understand English Current alcohol or other substance abuse Severe cognitive impairment screened by the Short Blessed Test > 10 Acutely suicidal
Caregivers	24-30 caregivers will be recruited alongside patient participants	Identified by patient as a family member or friend who cares for the patient as needed to support health and safety	• Age ≤ 18 years

Patient participants will be recruited via 3 paths: Epic Electronic Health Record (EHR) report, clinician referral, and self-referral (Figure 3).

[Insert Figure 3: Patient recruitment paths.]

With the patients' consent, caregiver participants will be recruited via 2 paths: patient referral to either contact the study team or share the caregiver's phone number such that the study team will contact caregivers by phone, or mail and invite them.

Assessment measures

At enrollment, a research coordinator will administer a battery of assessments to characterize patient participants and their current condition.

Patient baseline measures

Demographics: The following characteristics will be collected: age, sex, race/ethnicity, education level, employment status, psychiatric diagnosis, substance use, and psychotropic medications.

Medical history of comorbidities: Patient medical history and comorbidities will also be collected.

Pain: The Brief Pain Inventory (BPI) is a well-validated 11-item measure of pain severity and interference in pain,⁶³⁻⁶⁸ including after orthopedic,⁶⁹ oncologic,⁷⁰ and cardiac surgery.⁷¹ Three questions from the BPI will be used to assess pain, including whether the patient is diagnosed with chronic pain, whether they experience pain daily in the past 3 months, and if they have been experiencing pain in the past week related or unrelated to their surgery.

SBT (Short Blessed Test): The SBT, sometimes called the Orientation-Memory-Concentration Test, is a 6-item scale frequently used to assess dementia within patients across 3 dimensions: orientation, registration, and attention. The SBT has demonstrated good test-retest reliability.⁷²

UB-CAM (Ultra-Brief Confusion Assessment Method): This 2-item test⁷³ is used for a quick assessment of delirium using items from the 3D-CAM (3-minute diagnostic interview for confusion assessment method).⁷⁴ Patients are asked to state the day of the week and months of the year backwards. If the UB-CAM is positive, the assessment continues with the full 3D-CAM.

Medication list: The research coordinator and perioperative wellness partner will review the patients' medications from the EHR and confirmed with the patient at the initial intervention visit, capturing the medication name, dose, units, frequency, start date, stop date, and indication, where appropriate.

Intervention adaptation measures

Intervention fidelity: Data related to intervention fidelity to examine the extent to which an intervention bundle is carried out by our perioperative wellness partner as intended and consistently across different settings, and patients will be tracked as adherence to core components of the intervention bundle, quality of delivery, and participant responsiveness. All sessions will be audio recorded and reviewed by the supervising perioperative wellness partner (i.e., trained in intervention bundle and is fidelity certified). Additionally, all intervention sessions will be reviewed and rated for fidelity by a team of researchers with training in the intervention bundle (licensed SW and research assistant). Written and/or verbal feedback will be shared with our wellness partners.

Adaptations to the intervention bundle and its implementation: Adaptations are thoughtful and deliberate alterations to the flexible components of the intervention bundle, the format or delivery of the

intervention bundle by perioperative wellness partners in order to improve its fit or effectiveness in a given context.⁶⁰ Other changes may happen to the delivery of the intervention. Data on such adaptations and modifications will be collected during (a) weekly case review intervention meetings where wellness partners will report on any changes they made to the intervention content, and delivery method and their underlying rationale to implement that change; and (b) periodic reflection meetings⁷⁶ led by implementation scientists with the wellness partners where they will be asked to reflect upon any modifications made deliberately and proactively, in response to unanticipated challenges in a given session or context.

The Behavioral Activation for Depression Scale – Short Form⁷⁷, or BADS-SF, is our measure of target engagement. The BADS-SF is a 9-item questionnaire derived from the original BADS⁷⁸ questionnaire which consists of 25 items across 4 subscales: Activation, Avoidance/Rumination, Work/School Impairment, and Social Impairment. It is frequently used to measure changes in behavioral activation levels following treatment.

Outcome measures for feasibility study

Outcomes for the feasibility study and their timepoints are provided in Table 3. We will be assessing the reach of our study and our intervention bundle (i.e., primary outcome), the feasibility of collecting depression and anxiety outcome planned for our randomized control trial (i.e., secondary outcome) and implementation-potential of intervention bundle and other outcomes such as quality of life, readmissions (i.e., exploratory outcomes).

Data related to participant recruitment, retention, and assessments will be collected to help us ascertain if any modifications to the study procedures need to be made, to inform sample size estimates and power calculations in subsequent randomized controlled trial studies.

Table 3. Feasibility study outcomes and potential study primary and secondary outcomes for planned RCT. Note: The surveys and questionnaires will be administered via email or research coordinators over the telephone.

Outcomes Specific measure: description Source Timepoint	Outcomes	Specific measure: description	Source	Timepoint
---	----------	-------------------------------	--------	-----------

Reach (Primary)	Reach of the study: patients who agreed to participate in the study out of total eligible to participate Reach of the intervention bundle: patients who completed the interventions out of patients who agreed to participate in the pilot	Electronic Health Record, Research data warehouse	End of Study
Completeness of planned RCT primary outcome data collection at specified timepoints (Secondary)	Defined as a percentage of instrument or data fields completed for- Patient Health Questionnaire Anxiety and Depression Scale (PHQ-ADS) ⁶² : 16-item scale with components of the Patient Health Questionnaire-9 and Generalized Anxiety Disorder Scale (collected at baseline; 1 mo; 3 mo)	Research data warehouse	End of Study
Implementation-Potential (Exploratory)	Acceptability, appropriateness and feasibility of the interventions: The Acceptability of Intervention Measure (AIM), the Intervention Appropriateness Measure (IAM), and the Feasibility of Intervention Measure (FIM). Feach survey has 4 items in a Likert scale ranging from completely disagree to completely agree.	Surveys	End of Study
Completeness of planned RCT secondary outcomes data collection at specified timepoints (Exploratory)	 We will be measuring the completeness of data collection for the following potential secondary outcomes for the planned RCT secondary outcomes: Quality of Life (collected at baseline; 1 mo; 3 mo) In-hospital delirium incidence (collected at baseline; in-hospital/postoperatively) Post-discharge falls (collected at baseline; 1 mo; 2 mo; 3 mo) Medication optimized and adherence to medications(collected at baseline; 1 mo; 3 mo) Length of stay (both hospital and ICU) All-cause rehospitalization (collected in the hospital/postoperatively; 1 mo; 3 mo) Persistent postsurgical pain (collected at 1 mo; 3 mo) Patient experience (collected at end of study) Shared decision making (collected at end of study) 	Research data warehouse	End of Study

To obtain participant perspectives on the intervention bundle, we will conduct semi-structured interviews with patients and caregivers and the topics of discussions will be guided by the CFIR constructs. The interviews will explore the participants' perceptions, attitudes, and experiences with the

intervention bundle, intervention bundle acceptability and detailed accounts of participants' experiences after the intervention has been stopped with regards to intervention sustainability and maintenance. These insights will inform whether the intervention bundle needs to be changed or adapted before our future trials. Interviews will be conducted via Zoom or telephone and will be digitally recorded and transcribed verbatim.

Data management and analysis plan

Data management

This study will be conducted under appropriate Washington University Institutional Review Board (IRB) guidance, and use only IRB-approved study procedures and instruments. A unique patient number (UPN) will be assigned at enrollment and used wherever possible on the case report forms (CRF) to identify data, minimizing use of patients' names or personal identifiers in data.

Data analysis

Quantitative data collected for the outcome measures for the feasibility study will be tallied and summarized using descriptive statistics. Completion of data collection will be described as a percentage of the instruments completed. The primary outcome of anxiety and depression for the planned RCT will be tabulated for descriptive purposes.

Fidelity and adaptation data will be analyzed using open coding, and the FRAME analytic framework to help track any adaptations to intervention bundle and delivery.⁶⁰ Interview data will be analyzed using an inductive-deductive thematic analysis.⁸⁰ After reading the transcripts multiple times for familiarity, research team members will openly code using data-driven codes and then using CFIR-driven codes. Codes will be compared across the data to identify repeated and interrelated concepts and categories, and sub-themes will be formed. Similar sub-themes will be grouped over multiple rounds of review to generate overarching themes out of significant patterns between interviews.

Patient and public involvement

In preparation for this study, we organized an internal advisory board with surgical patients, caregivers, clinicians (e.g., physicians, nurses, pharmacists, social workers), and institutional leaders focused on patient experience to adapt our intervention bundle. Through the internal advisory board meetings, we sought to ensure that the intervention bundle facilitates patient preparedness for surgery during the

preoperative period, and enhances recovery during the postoperative period, coordinating and communicating with inpatient clinicians; and to evaluate whether the intervention methods are practical and appropriate for the patient populations and clinicians, without affecting perioperative workflow.

ETHICS AND DISSEMINATION

Participant consents

Patients who meet all eligibility criteria and provide written informed consent will be enrolled into the study. Patient consent will be obtained via a paper collected by mail or in person, or by secure REDCap link to e-consent. Caregivers (participating in semi-structured interviews via Zoom/Phone or in-person) will be consented verbally or with a written consent, depending on participant convenience.

Harms

This study involves minimal risk to subjects. Unlikely but potential risks include errors in medication recommendations, however, this risk is mitigated by the utilization of a multidisciplinary group of experts agreeing upon the recommendation and ongoing check points throughout the intervention process to ensure recommendations are correct and free from error. Additional risks include medication withdrawal symptoms as a result of the intervention recommendation, and breach of confidentiality. The risk of medication withdrawal (i.e., from benzodiazepines) is mitigated by slowly tapering rather than stopping these medications. If a participant endorses suicidal ideation, intent, or plan, the coordinator and perioperative wellness partners are trained to follow an operationalized protocol (*see* Appendices A and B) that has been developed to manage high-risk participants in other studies of depressed participants potentially at risk for suicide. This protocol has already been used successfully by members of the research team to manage acutely suicidal patients. Patients will be encouraged to check with their physician if there is any question about the safety of any physical activities that are included in the behavioral activation plan. It is possible that the participant may feel uncomfortable completing the surveys or participating in the study sessions. The study sessions and interview can be discontinued at any time, and the patient may refuse to answer any questions that s/he does not wish to answer.

We will monitor for breaches of confidentiality and other adverse events on an ongoing basis. Once we become aware of a reportable adverse event, the event will be reported to Human Research Protection Office (HRPO) and Quality Assurance and Safety Monitoring Committee (QASMC) according to institutional guidelines. This study does not require QASMC audit or submission of DSM reports.

Should any unexpected serious adverse events occur, our study protocol will be modified to prevent other similar events.

Internal auditing for data quality

The methodology core team meets biweekly with the research coordinators and data manager to review the study report on study enrollment, recruitment, monitor data quality and discuss the study progress and any issues raised by the participants.

Data safety and monitoring plan

The specific monitoring plan for this investigation is commensurate with the risks and the size and complexity of the studies planned. Given the nature of the protocol, the risks are likely limited to breach of confidentiality.

Dissemination

The feasibility study results will be disseminated at scientific meetings and peer-reviewed publications. Additionally, the results will be presented to our perioperative mental health internal and external advisory board consisting of patients, clinicians, nationally recognized researchers (psychiatry, health services, pain medicine), and hospital administrator stakeholder groups to determine which components of the intervention and its delivery to preserve, which adaptations to carry forward and how to advance with the randomized controlled trials. The Washington University Center for Perioperative Mental Health website (https://perioperativewellness.wustl.edu/) will be used to introduce the intervention bundle to patients and clinicians alike. To accelerate the dissemination efforts, the Center will use online communication channels including the Center's webpage, popular news media, social media, webinars, and patient and family community networks. As per the National Institute of Mental Health sponsor guidelines, we will also be sharing the de-identified data to ClinicalTrials.gov.

Trial status

This study is registered in Clinical Trials Registry NCT05110690. Recruitment commenced during the last week of November 2021 and the enrollment is expected to conclude in March 2023.

DISCUSSION

To our knowledge, the proposed perioperative mental health bundle will be the first of its kind to assist older surgical patients in managing their perioperative mental health. Current interventions need to be adapted and tested for older surgical patients – who face additional unique challenges such as frailty, multi-morbidity with co-occurring cognitive and physical impairments, and polypharmacy that can also impact their mental health and well-being. 11,81

The study protocol will adapt the intervention bundle comprised of behavioral activation and medication optimization and provide evidence on the feasibility of testing the bundle as a potential intervention for anxiety and depression in older surgical patients. In addition, this study will provide feasibility data on implementing the bundle successfully within perioperative settings. Despite the empirical evidence available on behavioral activation and medication optimization, there are unique challenges to using and implementing these interventions for the perioperative population of older adults, in perioperative settings notable for their complexity. To the best of our knowledge, the protocol is the first to adapt and examine the feasibility of the intervention bundle within the perioperative setting for older surgical patients. We will identify components of our intervention bundle and its delivery mechanism that can be common across the three different surgical populations, and also components that are unique for a particular population, and further for a particular patient, based on their surgical pathways.

Results from this mixed method study will inform the following: *First*, findings related to experiences in participating in the intervention bundle, along with intervention fidelity and adaptation tracking will allow us to finalize modifications to our initial "in-progress" intervention bundle, resulting in a more patient-centered bundle that meets the needs and preferences of our diverse patients. *Second*, findings will determine if the components of the intervention bundle are feasible to be delivered in three very different settings in terms of dose, timing and duration of intervention. *Third*, findings will lead to an adapted intervention standard of procedure (SOP) that can guide the delivery of the intervention bundle by perioperative wellness partners, and one that can be tested for fidelity in our future effectiveness-implementation RCT. *Fourth*, findings will offer an initial roadmap for adapting and implementing patient-centered mental health interventions that are likely to be accepted and used by multiple stakeholders in the future. The intervention bundle adaptations performed in this study can be flexible enough and tailored based on patient needs/surgical conditions in diverse surgical settings while also maintaining the core components of the bundle – leading to a higher potential for scalability and sustainability in the long term. Use of the implementation science frameworks offers us the lens

to examine the feasibility and acceptability of the intervention bundle ahead of time, in order to accelerate the translation of the intervention bundle to usual care. *Lastly*, the study will inform the design and conduct of the planned randomized controlled trials in the three surgical cohorts. This study provides us with an opportunity to identify and address unanticipated challenges with our study procedures including recruitment methods, engagement strategies, study design flaws, and outcome measurement challenges.

This study comes with several limitations, similar to other feasibility trials. *First*, the sample sizes will be small as the proposed study focuses only on the evaluation of feasibility and implementation-potential of the intervention bundle, thereby limiting the ability to detect changes in outcomes. *Second*, the study does not include a control condition, and hence we will not be making any conclusions about the intervention bundle effectiveness. *Third*, results from this study are specific to our study setting and population at an academic medical center and may not be generalized to other non-academic settings. Nevertheless, this study will demonstrate whether it is feasible to (i) recruit, (ii) implement the intervention bundle in the perioperative period, and (iii) track the outcomes of interest, prior to conducting an RCT with a comparison group that will determine the efficacy of patient-centered intervention bundle in the three different surgical populations.

Acknowledgements

We would like to acknowledge and thank all of our Center for Perioperative Mental Health team members, including Rebecca Aslakson, Ryan Calfee, Laura Carpenter, Jennifer Carron, Renée El-Gabalawy, Margie Grant, Chet Hammill, Simon Haroutounian, Sharon Inouye, Thomas Kannampallil, Avi Klein, Kunal Kotkar, Benjamin Kozower, Alex Kronzer, Matthew Lauer, Muhammad Faraz Masood, Sherry McKinnon, J. Phillip Miller, Jay Piccirillo, Beth Prusaczyk, Charles Reynolds III, Marissa Rhea, Mayola Rowser, Marilyn Schallom, Julie Schweiger, Elizabeth Stuart, Kyle Stumbaugh, Terri Swider, Wilberforce Tumwesige, Heidi Tymkew, Lei Yang, and Michael Yingling. We would also like to acknowledge and thank the members of our Internal Advisory Board for their review of our intervention bundle and their constructive feedback.

Contributors: EL and MA conceived the study idea; JA and KH drafted the study protocol; JA, KH, EL, KF, BP, RW, TC, AB, MP, MA participated in the adaptation of the intervention; all authors edited the protocol and approved the final version of the protocol submission.

Funding: This research was supported in part by a grant from the National Institute of Mental Health (P50MH122351).

Competing interests: None declared.

Provenance and peer review: Not commissioned; externally peer reviewed.

REFERENCES

- 1. Lee PH, Gawande AA. The number of Surgical Procedures in an American Lifetime in 3 states. Surgical Forum Abstracts [Internet]. 2008; 207(3S). Available from: https://www.journalacs.org/article/S1072-7515(08)00774-6/abstract.
- 2. Yang R, Wolfson M, Lewis MC. Unique aspects of the elderly surgical population: an anesthesiologist's perspective. Geriatric orthopaedic surgery & rehabilitation. 2011;2(2):56-64.
- 3. Bufalari A, Ferri M, Cao P, Cirocchi R, Bisacci R, Moggi L. Surgical care in octogenarians. Journal of British Surgery. 1996;83(12):1783-7.
- 4. Etzioni DA, Liu JH, O'Connell JB, Maggard MA, Ko CY. Elderly patients in surgical workloads: a population-based analysis. The American surgeon. 2003;69(11):961.
- 5. Hamel MB, Henderson WG, Khuri SF, Daley J. Surgical outcomes for patients aged 80 and older: morbidity and mortality from major noncardiac surgery. Journal of the American Geriatrics Society. 2005;53(3):424-9.
- 6. Massarweh NN, Legner VJ, Symons RG, McCormick WC, Flum DR. Impact of advancing age on abdominal surgical outcomes. Archives of surgery. 2009;144(12):1108-14.
- 7. Turrentine FE, Wang H, Simpson VB, Jones RS. Surgical risk factors, morbidity, and mortality in elderly patients. Journal of the American College of Surgeons. 2006;203(6):865-77.
- 8. Polanczyk CA, Marcantonio E, Goldman L, Rohde LE, Orav J, Mangione CM, Lee TH. Impact of age on perioperative complications and length of stay in patients undergoing noncardiac surgery. Annals of internal medicine. 2001;134(8):637-43.
- 9. Hanover N. Operative mortality with elective surgery in older adults. Effective Clinical Practice. 2001;4(4):172-7.
- 10. Chung J-Y, Chang W-Y, Lin T-W, Lu J-R, Yang M-W, Lin C-C, Chang C-J, Chou A-H. An analysis of surgical outcomes in patients aged 80 years and older. Acta Anaesthesiologica Taiwanica. 2014;52(4):153-8.
- 11. Radinovic KS, Markovic-Denic L, Dubljanin-Raspopovic E, Marinkovic J, Jovanovic LB, Bumbasirevic V. Effect of the overlap syndrome of depressive symptoms and delirium on

- outcomes in elderly adults with hip fracture: a prospective cohort study. Journal of the American Geriatrics Society. 2014;62(9):1640-8.
- 12. Leung JM, Sands LP, Mullen EA, Wang Y, Vaurio L. Are preoperative depressive symptoms associated with postoperative delirium in geriatric surgical patients? The Journals of Gerontology Series A: Biological Sciences and Medical Sciences. 2005;60(12):1563-8.
- 13. Chang Y-P, Compton P. Opioid misuse/abuse and quality persistent pain management in older adults. Journal of gerontological nursing. 2016;42(12):21-30.
- 14. Cochran G, Rosen D, McCarthy RM, Engel RJ. Risk factors for symptoms of prescription opioid misuse: do older adults differ from younger adult patients? Journal of gerontological social work. 2017;60(6-7):443-57.
- 15. Alattas SA, Smith T, Bhatti M, Wilson-Nunn D, Donell S. Greater pre-operative anxiety, pain and poorer function predict a worse outcome of a total knee arthroplasty. Knee Surgery, Sports Traumatology, Arthroscopy. 2017;25(11):3403-10.
- 16. Takagi H, Ando T, Umemoto T. Perioperative depression or anxiety and postoperative mortality in cardiac surgery: a systematic review and meta-analysis. Heart and vessels. 2017;32(12):1458-68.
- 17. Mirani SH, Areja D, Gilani SS, Tahir A, Pathan M, Bhatti S. Frequency of depression and anxiety symptoms in surgical hospitalized patients. Cureus. 2019;11(2).
- 18. Abraham J, Meng A, Siraco S, Kannampallil T, Politi MC, Baumann AA, Lenze EJ, Avidan MS. A qualitative study of perioperative depression and anxiety in older adults. The American Journal of Geriatric Psychiatry. 2020;28(10):1107-18.
- 19. Zhao L, Ma L, Chen X, Liu Z. Psychological nursing intervention improve the mental health status of young patients with lung cancer surgery during the perioperative period. Medicine. 2021;100(31).
- 20. Li Z, Zhang H, Zhang H. Psychological intervention on mental health of perioperative patients with cancer. Chinese Mental Health Journal. 2002.
- 21. Richard HM, Nguyen DC, Podeszwa DA, De La Rocha A, Sucato DJ. Perioperative interdisciplinary intervention contributes to improved outcomes of adolescents treated with hip preservation surgery. Journal of Pediatric Orthopaedics. 2018;38(5):254-9.
- 22. Geng X, Wang X, Zhou G, Li F, Li Y, Zhao M, Chu H, Li J, Si T, Liu Z. A randomized controlled trial of psychological intervention to improve satisfaction for patients with depression undergoing TKA: a 2-year follow-up. JBJS. 2021;103(7):567-74.
- 23. Bottino CM, Barcelos-Ferreira R, Ribeiz SR. Treatment of depression in older adults. Current psychiatry reports. 2012;14(4):289-97.
- 24. Gonçalves DC, Byrne GJ. Interventions for generalized anxiety disorder in older adults: systematic review and meta-analysis. Journal of anxiety disorders. 2012;26(1):1-11.

- 25. Hanson AE, Scogin F. Older adults' acceptance of psychological, pharmacological, and combination treatments for geriatric depression. The Journals of Gerontology Series B: Psychological Sciences and Social Sciences. 2008;63(4):P245-P8.
- 26. Jayasekara R, Procter N, Harrison J, Skelton K, Hampel S, Draper R, Deuter K. Cognitive behavioural therapy for older adults with depression: a review. Journal of mental health. 2015;24(3):168-71.
- 27. Reynolds III CF, Lenze E, Mulsant BH. Assessment and treatment of major depression in older adults. Handbook of clinical neurology. 2019;167:429-35.
- 28. Wetherell JL, Petkus AJ, White KS, Nguyen H, Kornblith S, Andreescu C, Zisook S, Lenze EJ. Antidepressant medication augmented with cognitive-behavioral therapy for generalized anxiety disorder in older adults. American Journal of Psychiatry. 2013;170(7):782-9.
- 29. Kok RM, Reynolds CF. Management of depression in older adults: a review. Jama. 2017;317(20):2114-22.
- 30. Carney RM, Freedland KE, Steinmeyer BC, Rubin EH, Ewald G. Collaborative care for depression symptoms in an outpatient cardiology setting: a randomized clinical trial. International journal of cardiology. 2016;219:164-71.
- 31. Cowan MJ, Freedland KE, Burg MM, Saab PG, Youngblood ME, Cornell CE, Powell LH, Czajkowski SM. Predictors of treatment response for depression and inadequate social support—the ENRICHD randomized clinical trial. Psychotherapy and psychosomatics. 2008;77(1):27-37.
- 32. Davidson KW, Bigger JT, Burg MM, Carney RM, Chaplin WF, Czajkowski S, Dornelas E, Duer-Hefele J, Frasure-Smith N, Freedland KE. Centralized, stepped, patient preference—based treatment for patients with post–acute coronary syndrome depression: CODIACS vanguard randomized controlled trial. JAMA internal medicine. 2013;173(11):997-1004.
- 33. Freedland KE, Carney RM, Rich MW, Steinmeyer BC, Rubin EH. Cognitive behavior therapy for depression and self-care in heart failure patients: a randomized clinical trial. JAMA internal medicine. 2015;175(11):1773-82.
- 34. Freedland KE, Skala JA, Carney RM, Rubin EH, Lustman PJ, Davila-Roman VG, Steinmeyer BC, Hogue CW, Jr. Treatment of depression after coronary artery bypass surgery: a randomized controlled trial. Archives of General Psychiatry. 2009;66(4):387-96.
- 35. Lustman PJ, Griffith LS, Freedland KE, Kissel SS, Clouse RE. Cognitive behavior therapy for depression in type 2 diabetes mellitus: a randomized, controlled trial. Annals of internal medicine. 1998;129(8):613-21.
- 36. Cristancho P, Lenard E, Lenze EJ, Miller JP, Brown PJ, Roose SP, Montes-Garcia C, Blumberger DM, Mulsant BH, Lavretsky H, Rollman BL, Reynolds CF, Karp JF. Optimizing Outcomes of Treatment Resistant Depression in Older Adults (OPTIMUM): Study Design and Treatment Characteristics of the First 396 Participants Randomized. American Journal of Geriatric Psychiatry. In Press.

- 37. Wildes TS, Mickle AM, Ben Abdallah A, Maybrier HR, Oberhaus J, Budelier TP, Kronzer A, McKinnon SL, Park D, Torres BA, Graetz TJ, Emmert DA, Palanca BJ, Goswami S, Jordan K, Lin N, Fritz BA, Stevens TW, Jacobsohn E, Schmitt EM, Inouye SK, Stark S, Lenze EJ, Avidan MS. Effect of Electroencephalography-Guided Anesthetic Administration on Postoperative Delirium Among Older Adults Undergoing Major Surgery: The ENGAGES Randomized Clinical Trial. JAMA. 2019;321(5):473-83.
- 38. Cabassa LJ, Druss B, Wang Y, Lewis-Fernández R. Collaborative planning approach to inform the implementation of a healthcare manager intervention for Hispanics with serious mental illness: a study protocol. Implementation Science. 2011;6(1):1-12.
- 39. Cabassa LJ, Gomes AP, Meyreles Q, Capitelli L, Younge R, Dragatsi D, Alvarez J, Manrique Y, Lewis-Fernández R. Using the collaborative intervention planning framework to adapt a health-care manager intervention to a new population and provider group to improve the health of people with serious mental illness. Implementation Science. 2014;9(1):1-11.
- 40. Fernandez ME, Ruiter RA, Markham CM, Kok G. Theory-and evidence-based health promotion program planning; intervention mapping: Frontiers Media SA; 2021.
- 41. Puspitasari AJ, Kanter JW, Busch AM, Leonard R, Dunsiger S, Cahill S, Martell C, Koerner K. A randomized controlled trial of an online, modular, active learning training program for behavioral activation for depression. Journal of consulting and clinical psychology. 2017;85(8):814.
- 42. Puspitasari AJ, Kanter JW, Busch AM, Leonard R, Dunsiger S, Cahill S, Martell C, Koerner K. A randomized controlled trial of an online, modular, active learning training program for behavioral activation for depression. J Consult Clin Psychol. 2017;85(8):814-25.
- 43. Lenze EJ, Lenard E, Bland M, Barco P, Miller JP, Yingling M, Lang CE, Morrow-Howell N, Baum CM, Binder EF. Effect of enhanced medical rehabilitation on functional recovery in older adults receiving skilled nursing care after acute rehabilitation: a randomized clinical trial. JAMA network open. 2019;2(7):e198199-e.
- 44. Oughli HA, Lavretsky H, Karp J, Kazan J, Mulsant B, Roose S, Lenze E. Optimizing Outcomes of Treatment-Resistant Depression in Older Adults (OPTIMUM): Study Design and Sample. The American Journal of Geriatric Psychiatry. 2021;29(4):S33-S4.
- 45. Trivedi MH, Daly EJ. Measurement-based care for refractory depression: a clinical decision support model for clinical research and practice. Drug Alcohol Depend. 2007;88 Suppl 2:S61-71.
- 46. Rush AJ, Thase ME. Improving Depression Outcome by Patient-Centered Medical Management. Am J Psychiatry. 2018;175(12):1187-98.
- 47. Cowan MJ, Freedland KE, Burg MM, Saab PG, Youngblood ME, Cornell CE, Powell LH, Czajkowski SM. Predictors of treatment response for depression and inadequate social support-the ENRICHD randomized clinical trial. Psychotherapy and psychosomatics. 2008;77(1):27-37.

- 48. Bao Y, Post EP, Ten TR, Schackman BR, Bruce ML. Achieving effective antidepressant pharmacotherapy in primary care: the role of depression care management in treating late-life depression. Journal of the American Geriatrics Society. 2009;57(5):895-900.
- 49. Wang PS, Berglund P, Kessler RC. Recent care of common mental disorders in the United States: prevalence and conformance with evidence-based recommendations. J Gen Intern Med. 2000;15(5):284-92.
- 50. Wang PS, Schneeweiss S, Brookhart MA, Glynn RJ, Mogun H, Patrick AR, Avorn J. Suboptimal antidepressant use in the elderly. J Clin Psychopharmacol. 2005;25(2):118-26.
- 51. Williams S, Miller G, Khoury R, Grossberg GT. Rational deprescribing in the elderly. Annals of clinical psychiatry: official journal of the American Academy of Clinical Psychiatrists. 2019;31(2):144-52.
- 52. Clegg A, Young JB. Which medications to avoid in people at risk of delirium: a systematic review. Age Ageing. 2011;40(1):23-9.
- 53. Ensrud KE, Blackwell TL, Mangione CM, Bowman PJ, Whooley MA, Bauer DC, Schwartz AV, Hanlon JT, Nevitt MC. Central nervous system-active medications and risk for falls in older women. J Am Geriatr Soc. 2002;50(10):1629-37.
- 54. Foy A, O'Connell D, Henry D, Kelly J, Cocking S, Halliday J. Benzodiazepine use as a cause of cognitive impairment in elderly hospital inpatients. J Gerontol A Biol Sci Med Sci. 1995;50(2):M99-106.
- 55. Lenze EJ, Iaboni A, Wetherell JL. Benzodiazepines in older adults: definite harms, doubtful benefits. (In response to: Benzodiazepine use and risk of Alzheimer's disease: case-control study. Billioti de Gage, et al.). The BMJ Online [Internet]. 2014 07/07/16. Available from: http://www.bmj.com/content/349/bmj.g5205/rr/777842.
- 56. Kanter JW, Bowe WM, Baruch DE, Busch AM. Behavioral activation for depression. Treatment of Depression in Adolescents and Adults: Clinician's Guide to Evidence-Based Practice. 2011;4:113.
- 57. Farhang M, Miranda-Castillo C, Rubio M, Furtado G. Impact of mind-body interventions in older adults with mild cognitive impairment: a systematic review. Int Psychogeriatr. 2019;31(5):643-66.
- 58. Lenze EJ, Hickman S, Hershey T, Wendleton L, Ly K, Dixon D, Dore P, Wetherell JL. Mindfulness-based stress reduction for older adults with worry symptoms and co-occurring cognitive dysfunction. Int J Geriatr Psychiatry. 2014;29(10):991-1000.
- 59. Damschroder LJ, Aron DC, Keith RE, Kirsh SR, Alexander JA, Lowery JC. Fostering implementation of health services research findings into practice: a consolidated framework for advancing implementation science. Implement Sci. 2009;4:50.


- 60. Stirman SW, Baumann AA, Miller CJ. The FRAME: an expanded framework for reporting adaptations and modifications to evidence-based interventions. Implementation Science. 2019;14(1):1-10.
- 61. Creswell JW, Clark VLP. Designing and conducting mixed methods research: Sage publications; 2017.
- 62. Kroenke K, Wu J, Yu Z, Bair MJ, Kean J, Stump T, Monahan PO. The patient health questionnaire anxiety and depression scale (PHQ-ADS): Initial validation in three clinical trials. Psychosomatic medicine. 2016;78(6):716.
- 63. Chen YW, HajGhanbari B, Road J, Coxson H, Camp P, Reid W. Reliability and validity of the Brief Pain Inventory in individuals with chronic obstructive pulmonary disease. European Journal of Pain. 2018;22(10):1718-26.
- 64. Cleeland C, Ryan K. Pain assessment: global use of the Brief Pain Inventory. Annals, academy of medicine, Singapore. 1994.
- 65. Lapane KL, Quilliam BJ, Benson C, Chow W, Kim M. One, two, or three? Constructs of the brief pain inventory among patients with non-cancer pain in the outpatient setting. Journal of pain and symptom management. 2014;47(2):325-33.
- 66. Song C-Y, Lin S-F, Huang C-Y, Wu H-C, Chen C-H, Hsieh C-L. Validation of the brief pain inventory in patients with low back pain. Spine. 2016;41(15):E937-E42.
- 67. Lindberg MF, Miaskowski C, Rustøen T, Rosseland LA, Paul SM, Cooper BA, Lerdal A. The impact of demographic, clinical, symptom and psychological characteristics on the trajectories of acute postoperative pain after total knee arthroplasty. Pain Medicine. 2017;18(1):124-39.
- 68. Shvartzman P, Friger M, Shani A, Barak F, Yoram C, Singer Y. Pain control in ambulatory cancer patients—can we do better? Journal of pain and symptom management. 2003;26(2):716-22.
- 69. Kapstad H, Rokne B, Stavem K. Psychometric properties of the Brief Pain Inventory among patients with osteoarthritis undergoing total hip replacement surgery. Health and quality of life outcomes. 2010;8(1):1-8.
- 70. Tittle MB, McMillan SC, Hagan S, editors. Validating the brief pain inventory for use with surgical patients with cancer. Oncology Nursing Forum; 2003.
- 71. Gjeilo KH, Stenseth R, Wahba A, Lydersen S, Klepstad P. Validation of the brief pain inventory in patients six months after cardiac surgery. Journal of pain and symptom management. 2007;34(6):648-56.
- 72. Ball LJ, Bisher GB, Birge SJ. A simple test of central processing speed: an extension of the Short Blessed Test. Journal of the American Geriatrics Society. 1999;47(11):1359-63.

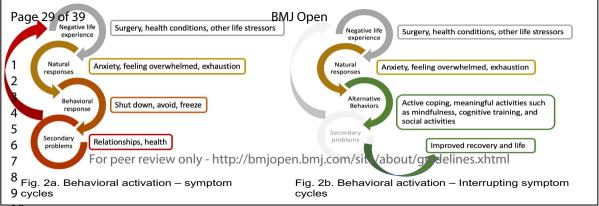
- 73. Fick DM, Inouye SK, Guess J, Ngo LH, Jones RN, Saczynski JS, Marcantonio ER. Preliminary development of an ultrabrief two-item bedside test for delirium. Journal of hospital medicine. 2015;10(10):645-50.
- 74. Marcantonio ER, Ngo LH, O'Connor M, Jones RN, Crane PK, Metzger ED, Inouye SK. 3D-CAM: derivation and validation of a 3-minute diagnostic interview for CAM-defined delirium: a cross-sectional diagnostic test study. Annals of internal medicine. 2014;161(8):554-61.
- 75. Carroll C, Patterson M, Wood S, Booth A, Rick J, Balain S. A conceptual framework for implementation fidelity. Implementation Science. 2007;2(1):40.
- 76. Finley EP, Huynh AK, Farmer MM, Bean-Mayberry B, Moin T, Oishi SM, Moreau JL, Dyer KE, Lanham HJ, Leykum L. Periodic reflections: a method of guided discussions for documenting implementation phenomena. BMC medical research methodology. 2018;18(1):1-15.
- 77. Manos RC, Kanter JW, Luo W. The behavioral activation for depression scale—short form: development and validation. Behavior therapy. 2011;42(4):726-39.
- 78. Kanter JW, Mulick PS, Busch AM, Berlin KS, Martell CR. The Behavioral Activation for Depression Scale (BADS): psychometric properties and factor structure. Journal of Psychopathology and Behavioral Assessment. 2007;29(3):191.
- 79. Weiner BJ, Lewis CC, Stanick C, Powell BJ, Dorsey CN, Clary AS, Boynton MH, Halko HJIS. Psychometric assessment of three newly developed implementation outcome measures. 2017;12(1):108.
- 80. Ritchie J, Lewis J. Qualitative research practice: a guide for social science students and researchers. London: Sage Publications; 2003.
- 81. King A, Bartley J, Johanson DL, Broadbent E. Components of preoperative anxiety: a qualitative study. Journal of health psychology. 2019;24(13):1897-908.

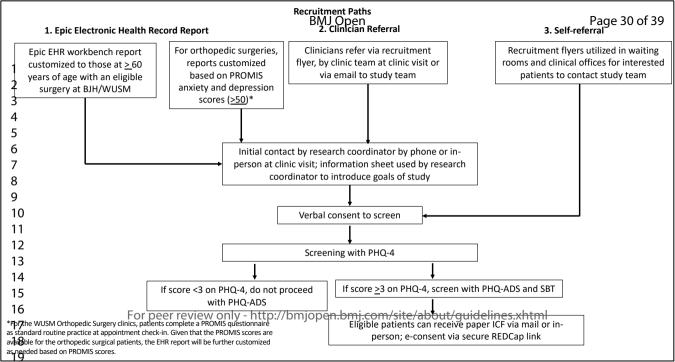
Figure Legend

- Figure 1 Adaptation process of the perioperative mental health (PMH) intervention bundle.
- Figure 2 Behavioral activation model for the perioperative setting.
- Figure 3 Patient recruitment paths.









APPENDIX A Behavioral Activation Standard Operating Procedure (SOP)

Center for Perioperative Mental Health Intervention: Behavioral Activation

Behavioral Activation (BA) is a flexible, patient-centered treatment. The Perioperative Wellness Partner (study interventionist) supports the patient in engaging in activities of the patient's choice to promote their mental and physical wellness.

Behavioral Activation will be practiced according to *Behavioral Activation for Depression* by Jonathan W. Kanter et al, in Treatment of Depression in Adolescents and Adults, copyright 2011.

Sessions will occur via zoom, telephone, or in person, per patient preference. Location of sessions will be documented.

Sessions will begin no more than 30 days prior to scheduled surgery aiming for approximately 2 preoperative sessions. When the time between consent and surgery is less than 2 weeks, attempt 1 BA session or brief introductory contact prior to surgery. Sessions will conclude approximately 90 days post-operative, aiming for participants to receive approximately 8-10 BA sessions. Sessions will typically occur every two weeks but frequency can be increased to weekly to achieve 8-10 total sessions and per patient needs, preference, and treatment goals. The duration is anticipated to be approximately 40 minutes per session, but can be adjusted between 20 and 60 minutes depending on patient needs and treatment goals. Session duration will be documented.

Core components are summarized below:

Personalized Rationale: The Perioperative Wellness Partner will develop a personalized rationale to ensure each patient understands how Behavioral Activation could be helpful for them:

- 1. Assess and discuss **negative life experiences** (including the upcoming surgery, and any other difficult circumstances). For context and to build upon strengths, assess and discuss **positive life experiences** (what's been going well lately).
- 2. Assess and discuss **emotional and behavioral responses** (what are they doing, not doing, doing more of, doing less of in response to the negative life experiences? Are those responses causing any problems?)
- 3. **Validate** emotional and behavioral responses as natural, normal, common.
- 4. Discuss **symptom cycles** and how behavioral responses can perpetuate problems. This is the idea that our natural behavioral responses to a problem or symptom can sometimes make the problem worse, or cause other problems.
- 5. Explain the goal of BA: **activation as an alternative** to the patient's behavioral responses. Changing what we do can change how we feel and think, even in difficult circumstances.
- 6. Seek feedback and verify understanding of the intervention rationale
- 7. Discuss interventionist role to coach, guide, and help think of strategies, acknowledging that there will be challenges.
- 8. Throughout use the patient's language instead of jargon to discuss problems, responses, and symptoms.

Assessment: conduct a concentrated, detailed assessment early in the treatment process.

1. Values and long term goals: find out what matters to the patient, what their aspirations are.

2. Targets for meaningful activities:

Typically in BA, reinforcing activities — ones that are rewarding, pleasurable, meaningful and/or that provide a sense of productivity or accomplishment. Another way to identify target activities is to ask about personally important activities that the patient has discontinued or is doing less frequently than in the past. These targets may be applicable in the perioperative setting. Targets for activities that may be particularly helpful in the perioperative setting include:

- Activities that bring a sense of normalcy and help restore sense of identity
- Activities that distract from unproductive worry or rumination
- Activities that help with physically preparing or recovering from surgery
- Activities that promote social connection
- Activities that are cognitively engaging
- 3. **How activities affect mood**: gathering details on how the patient's real-life day-to-day activities impact their mood.
- 4. **Avoidance:** assessing whether there are things the patient has been avoiding; and whether there are activities that serve as an escape or distraction from difficult feelings or activities.
- 5. **Routine and routine disruptions:** learning about the patient's current and ideal daily routine (sleep-wake, hygiene, eating habits, physical activity, work and/or chores) and any disruptions affecting their normal routines and the reasons for disruptions. Even in the absence of routine disruption pre-operatively, it is helpful to revisit post-operatively to assist in returning to healthy daily routines.
- 6. **Current psychosocial stressors**: assess whether there are major current psychosocial stressors impacting patient's recovery, function, and ability to carry out activity scheduling goals (e.g., acute grief, financial difficulties, problematic living situation, fraught relationship with primary caregiver). Always maintain focus on actions the patient can take even in difficult circumstances.

Activity Scheduling: collaborative process between the patient and Perioperative Wellness Partner to plan for helpful activities. Activity scheduling is concrete and considers the difficulty of the task in the context of the patient's life, including any acute or chronic physical limitations.

- 1. Collaboratively **identify activities** to work on
- 2. **Consider difficulty** of activity in the current context and break tasks into smaller parts if needed
- 3. Schedule at least one activity concretely (what, where, when, with whom)
- 4. **Problem solve** any obstacles to activity completion

Pre-Operative Period: Ideally, both Behavioral Activation and Medication Optimization will begin before surgery. This time can be used for assessment and learning the process of activity scheduling.

- 1. Assess emotional and behavioral responses
- 2. Validate emotional and behavioral responses as natural, normal, common
- 3. Assess patient's **primary concern** and goals
- 4. **Activity scheduling:** They should be actions that are the most important for the patient right now, not something extra or additional. Activity scheduling can include a blend of activities that focus on:
 - Feeling prepared for surgery

- Improving physical or emotional well-being
- Coping with anxiety and uncertainty
- Establishing habits to continue after surgery.
- 5. Assist with **problem-solving** and helping patients communicate with medical team as needed Operative Period: Hospitalization for surgery is very disruptive for patients and their families. BA during this period should continue to be concrete, realistic, and take into account the patient's current circumstances.
 - 1. Assess emotional and behavioral responses
 - 2. **Validate** emotional and behavioral responses as natural, normal, common
 - 3. Assess patient's **primary concern** and goals
 - 4. Assist with problem-solving with the patient and family and assist in communicating with their inpatient and transitional provider team if needed
 - 5. **Activity scheduling:** should be compatible with treatment goals from other disciplines and should be able to be safely performed by the patient. They should be actions that are the most important for the patient right now, not something extra or additional.

Post-Operative Period: Behavioral Activation at this time should assist the patient in their individual recovery, returning to meaningful activities, and in restoring their sense of self. The interventionist should be aware of the patient's discharge instructions, restrictions, and need for follow-up care.

- 1. Assess emotional and behavioral responses
- 2. Validate emotional and behavioral responses as natural, normal, common.
- 3. Assess patient's **primary concern** and goals
- 4. If there are **treatment goals from other disciplines** that are important for the patient's recovery but aren't being implemented by the patient (e.g., attending physical therapy), the interventionist should discuss this with the patient:
 - Assess and problem-solve barriers
 - Clarify misunderstandings
 - Frame the importance of the treatment in the context of the patient's long-term goals and values.
- 5. **Activity scheduling**: should continue to be collaborative and focused on the patient's long-term goals and values. Activity scheduling can include a blend of activities that focus on:
 - physical recovery
 - returning to previous functioning
 - promotion of psychological well-being.

Addressing Barriers: Through the duration of the intervention, the Perioperative Wellness Partner should assist the patient in anticipating and responding to barriers. Below is a listing of types of barriers and potential solutions.

Barrier Type	Potential Solutions
Antecedent failure	- Reminders
Not remembering at all, or not remembering	- Arranging the environment
at the right place and time.	
Skills deficit	- Facilitate learning experiences for needed skills.
Lacking the skills or knowledge that are	Schedule and monitor the learning activities.
needed to enact the behavior	- If problem-solving presents as a skills deficit,
	structured problem-solving can be done in session.
Social skills deficit	BA sessions can incorporate social skills training,
Lacking social or communication skills that	including instruction, modeling, role-playing, and
are needed to enact the behavior	assigning real-world practice.

Extrinsic contingency issue	- Pr	remack's Principle: Reinforce a less rewarding
Occurs when the desired behavior is not	be	chavior by engaging in a more enjoyable behavior
reinforcing, perhaps because of the behavior	af	terwards.
itself or the patient's environment.	- In	the short term, an arbitrary reward can be used.
Intrinsic contingency issue	- As	ssist to identify avoidance triggers and patterns.
Occurs when the patient avoids the desired	- Va	alidate the emotional response and avoidance as
behavior because of the emotions that it	no	ormal.
causes.	- Di	iscuss that while negative emotions may make it
	ha	rder to engage in the desired behavior, they
	pr	obably don't make it impossible. Discuss acting,
	ev	ren while experiencing negative emotions.
	- Co	onnect the activity to the patient's goals and
	va	llues.
	- Sc	chedule concretely and break task down into
	m	anageable chunks.
Pain and/or fatigue	- Di	iscuss pain and fatigue symptom cycles as they
Physical pain and fatigue are common in	re	late to the patient's experience.
medically ill surgical patients. Pain and	- Di	iscuss activity - rest cycle (pacing) as an
fatigue may be caused the surgery,	alt	ternative: alternating planned activity with
anesthesia, and co-morbid medical	re	gular rest periods. Keep track of activity and rest
conditions. Anxiety, depression, and stress	pe	eriods and the impact on pain and fatigue levels.
also contribute to pain and fatigue.		
Overexertion and inactivity can both		
exacerbate pain and fatigue, so achieving a		

Intervention Conclusion: The study intervention is time-limited, and ends after approximately 90 days post-operatively.

- 1. Assist the patient in identifying other supports and resources that will continue past the study period.
- 2. Review progress and discuss what practices the patient would like to 'keep,' and address any barriers to doing so.
- 3. Assess need for ongoing mental health treatment and assist with referrals.

balance of rest and activity is crucial.

APPENDIX B Medication Optimization Standard Operating Procedure (SOP)

Center for Perioperative Mental Health Intervention: Medication Optimization

Part A: Initial Medication Review/Letter to Primary Provider

<u>Step 1</u>: Complete detailed review of patient's home medications: For each medication, determine the indication, the duration of use, the dose, and frequency. Ask follow-up questions as needed to: Confirm compliance of each medication. Assess history of any dose modifications and patient's perceived impact. Make sure to specifically ask for any over-the-counter medications or supplements, as well any as-needed medications.

Step 2: Evaluate the patient's home medications for any of the medications on the list below. Included on the list are medications that may be harmful for older adults and are therefore eligible for deprescribing. These medications can cause decreased energy, cognitive impairment, and increased fall risk.

MEDICATIONS WIT	TH ANTICHOLINERGIC PROPERTIES: typically, these can be stopped	
abruptly		
Generic	<u>Brand</u>	
Amitriptyline	Elavil	
Atropine		
Benztropine	Cogentin	
Chlorpheniramine*	Actifed, Allergy & Congestion Relief, Chlor-Trimeton, Codeprex, Efidac-24	
_	Chlorpheniramine	
Cimetidine	Tagamet	
Cyclobenzaprine	Amrix, Fexmid, Flexeril	
Cyproheptadine	Periactin	
Dexchlorpheniramine		
Dicyclomine	Bentyl	
Diphenhydramine*	Advil PM, Aleve PM, Bayer PM, Benadryl, Excedrin PM, Nytol, Simply	
	Sleep, Sominex, Tylenol PM, Unisom	
Diphenoxylate	Lomotil	
Doxepin	Adapin, Silenor, Sinequan	
Fesoterodine	Toviaz	
Hydroxyzine	Atarax, Vistaril	
Hyoscyamine	Anaspaz, Levbid, Levsin, Levsinex, NuLev	
Imipramine	Tofranil	
Meclizine	Antivert, Bonine	
Orphenadrine	Norflex	
Oxybutynin	Ditropan, Oxytrol	
Prochlorperazine	Compazine	
Promethazine	Phenergan	
Pseudoephedrine	Aprodine	
HCl/Triprolidine HCl		
Scopolamine	Transderm Scop	
Tolterodine	Detrol	
SEDATIVES - BENZ	ODIAZEPINES: may need tapering unless low-dose/intermittent	

Generic	Brand
Alprazolam	Xanax
Chlordiazepoxide	Librium
Clonazepam	Klonopin
Diazepam	Valium
Estazolam	Prosom
Lorazepam	Ativan
Oxazepam	Serax
Triazolam	Halcion
Temazepam	Restoril, Normison, Planum, Tenox, Temaze
NONBENZODIAZEPINE "Z-DRUGS" SEDATIVES: may need tapering unless low-	
dose/intermittent	
<u>Generic</u>	Brand
Eszopiclone	Lunesta
Zolpidem	Ambien

^{*} Almost all OTC sleep and cold/flu medications contain one of these. Patients will not likely know these ingredients. Find out if they take OTC sleep/cold medicine and recommend stopping it.

<u>Step 3</u>: Evaluate the patient's home medications for antidepressants eligible for dose escalation. Compare each antidepressant medication dosage to therapeutic dose ranges listed in the Lexicomp database. If a patient's medication dosage is <u>below</u> the therapeutic dose range, make a note on the patient's medication list. Common examples include:

- Citalopram: increase to 20mg if dose less than 20mg.
- Escitalopram: increase to 10mg if dose less than 10mg.
- Sertraline: increase to 50mg if dose less than 50mg.
- Fluoxetine: increase to 20mg if dose less than 20mg.
- Paroxetine: increase to 20mg if dose less than 20mg.
- Duloxetine: increase to 60mg if dose less than 60mg.
- Venlafaxine: increase to 150mg if dose less than 150mg.
- Vilazodone: titrate (by 10mg/week) to 40mg if dose less than 40mg.
- Bupropion: increase total daily dose to 300mg if total daily dose is less than 300mg.

<u>Step 4</u>: If the patient is taking a medication eligible for deprescribing: (a) explain why it may be harmful and get more clarification, if necessary, about reason for taking. (b) Find out (ask the patient) if they've noticed any problems with gait, cognition, or sedation or confusion. (c) Ask if the patient has any concerns about stopping the medication (e.g., benzodiazepines). (d) Get feedback from the patient (eg, willingness to stop). (e) Tell the patient you will discuss with the medication optimization team and return with official recommendations.(f) Find out who prescribes the medication and get buy-in to contact the patient's PCP (and/or the prescriber of the medication).

"Oxybutynin causes fatigue and cognitive problems in older people. Have you noticed any problems with your concentration, energy, or balance?" "You told me you take it for your bladder—do you think it's helping?" "You will think more clearly, have more energy, and have better balance if you stop it or switch to a different medication that isn't bad for your brain." "What do you think? [if in doubt, ask directly: "would you be willing to stop or switch this

medication?]" "I will discuss with the medication optimization team and let you know what they recommend. Is it ok with you if we contact your doctor to discuss these changes?"

<u>Step 5</u>: If the patient is taking an antidepressants eligible for dose escalation: (a) Explain that the dose of their medication may be more helpful for improving their mood and anxiety if taken at a higher dose. (b) Ask if they have ever tried taking it at a higher dose and whether they had any side effects or improvements. (c) Ask if they would have any concerns with increasing the dose. (e) Tell the patient you will discuss with the medication optimization team and return with official recommendations.(f) Get buy-in to contact the patient's PCP (and/or the prescriber of the medication).

"I see that you are taking 75mg of venlafaxine each day, and continue to have anxiety and a low mood. Venlafaxine works better to manage those symptoms when it is taken at a higher dose, 150mg. Have you ever taken venlafaxine at a dose higher than 75mg? Would you have any concerns with trying a higher dose to provide better management of your mood and anxiety? I will discuss with the medication optimization team and let you know what they recommend. Is it ok with you if we contact your doctor to discuss these changes?"

Step 6: Email medication list to the medication optimization contact (regardless of whether the patient appears to have any medications that are eligible for optimizing). Give any necessary details about patient experience, issues with medication compliance, resistance to stopping certain meds, perceived effectiveness, etc. Note any differences from their medication list in Epic.

<u>Step 7</u>: Upon receiving instructions from the medication optimization contact, contact the patient's relevant physician (PCP in most cases) via Epic. For providers outside the WU/BJC Epic instance, a letter will be sent via fax with a call to the office to confirm receipt.

Step 8: Communicate recommendations for medication optimization to the patient:

- 1) "As we discussed, your medications can have a huge impact on your energy, fall risk, and brain function. Our expert in medications in older adults has reviewed your list of medications and recommends stopping the Oxybutynin because it causes problems in older people. If you stop it, you will think more clearly, have more energy, and have better balance. We contacted your doctor and they are on board with this plan"
- 2) "You told me that you don't think the Oxybutynin is helping very much anyway, so you can just stop it immediately. If you notice bladder problems after stopping it, you can try taking a non-toxic alternative."
- 3) "Does this plan make sense to you? Do you have any questions?"
- 4) "Great, stopping the Oxybutynin will definitely help your energy and thinking. That'll help you towards your goal of going on evening walks with your wife."

Part B: Following Up with the Patient Throughout the CPMH Intervention

Phone calls:

- Use each phone call to keep an updated list of meds: "Have you had any changes to your medications since we spoke last?"
- If new meds have been added, check new meds against the list of medications eligible for medication optimization. If the patient is on a medication from the medication optimization list, then go through Step 3 above with the patient, then send update to Medication Optimization team.

Home visits:


- Home visits are not required, but if they occur, they provide a good opportunity to compare the
 medication list to the actual medication bottles the patient has at home. Confirm that our original
 list is correct.
- If there are changes, check new meds against the list of medications eligible for medication optimization. Send update to medication optimization team if necessary.
- Ask if they've noticed any changes since the medication was stopped.

"When you were in the hospital, you stopped taking oxybutynin because it causes fatigue and worsens memory. Since then, have you noticed any improvement in your energy or thinking?"

(If person responds yes, then make sure to respond positively and link this to their goals, eg "Great – your energy is improved! You're closer to your goal of taking walks with your wife in the evening!"

If the person responds no, then still say: "That's ok – people don't always notice these improvements. But I can guarantee you, since you stopped this medication, your brain is working better.")

Also use a Progress Tracker graph to show the progress made by this medication optimization.
 See the example below.



Part C: Post-operative Check for Resuming Antidepressant Treatment

- Check the patient's MAR in Epic appx 24 hours post-operatively to assess whether the patient's antidepressant treatment was held for surgery. If it was held, check to see if it has been re-started.
- Current guidelines and practice indicate the discontinuation risks are worse and more likely than potential impact of SSRIs/SNRIs on bleeding. Patients whose antidepressants are not resumed risk relapse in depression within 2-6 weeks.
- In the event that a held antidepressant is not re-started post-operatively, CPMH pharmacists will contact the patient's unit pharmacist.

