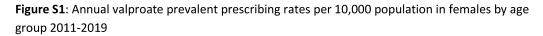
Supplementary file



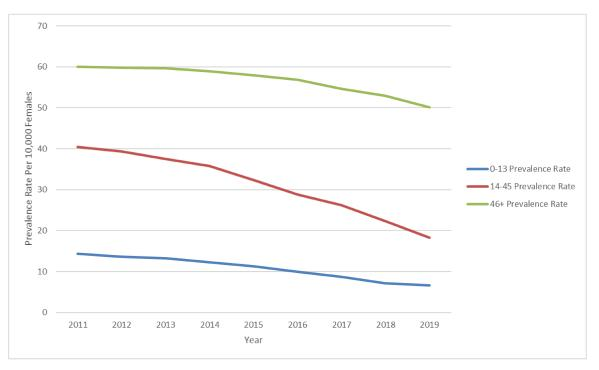


Figure S2: Annual valproate incident prescribing rates per 10,000 population in females by age group 2011-2019

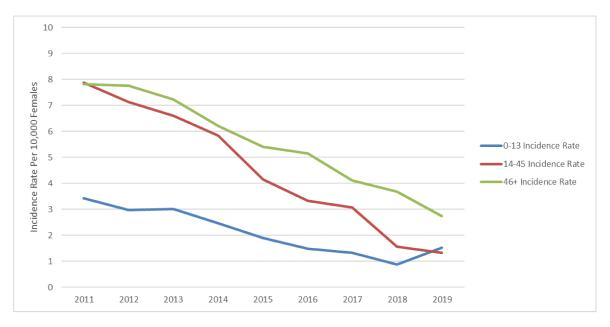


Table S1:	Sensitivity	analysis for	valproate expose	ed pregnancies by	/ pregnancy outcome

Valproate exposure criteria	Total	Live Birth	Stillbirth	Miscarriage	Termination
During pregnancy	365	274	0	27	64
During pregnancy or 30 days	419	297	0	28	94
prior	(+14.8%)	(+8.4%)	(+0%)	(+3.7%)	(+46.9%)
During pregnancy or 60 days	455	319	0	29	107
prior	(+24.7%)	(+16.4%)	(+0%)	(+7.4%)	(+67.2%)